



Experiment-2.1.1(Same Tree)

Student Name:Ayan Kumar

Branch: BE-CSE

Semester: 6th

Subject Name: AP LAB-II

UID: 22BCS10836

Section/Group: IOT_638-B

Date of Performance:18/02/25

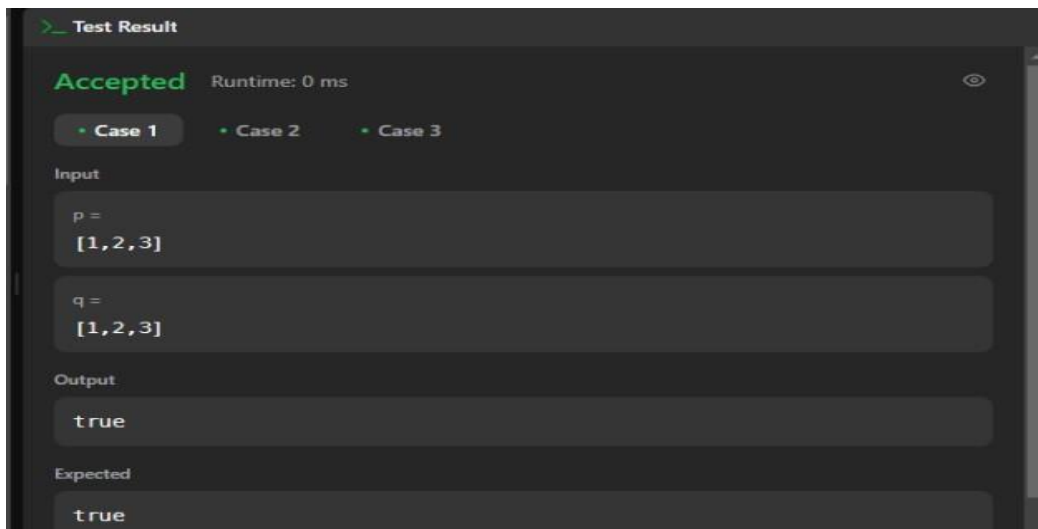
Subject Code: 22CSP-351

1. **Aim:** Given the roots of two binary trees p and q, write a function to check if they are the same or not. Two binary trees are considered the same if they are structurally identical, and the nodes have the same value.

2. **Implementation/Code:**

```
class Solution {  
    public boolean isSameTree(TreeNode p, TreeNode q) {  
        if (p == null && q == null) return true;  
        if (p == null || q == null) return false;  
        if (p.val != q.val) return false;  
        return isSameTree(p.left, q.left) && isSameTree(p.right, q.right);  
    }  
}
```

3. **Output:**



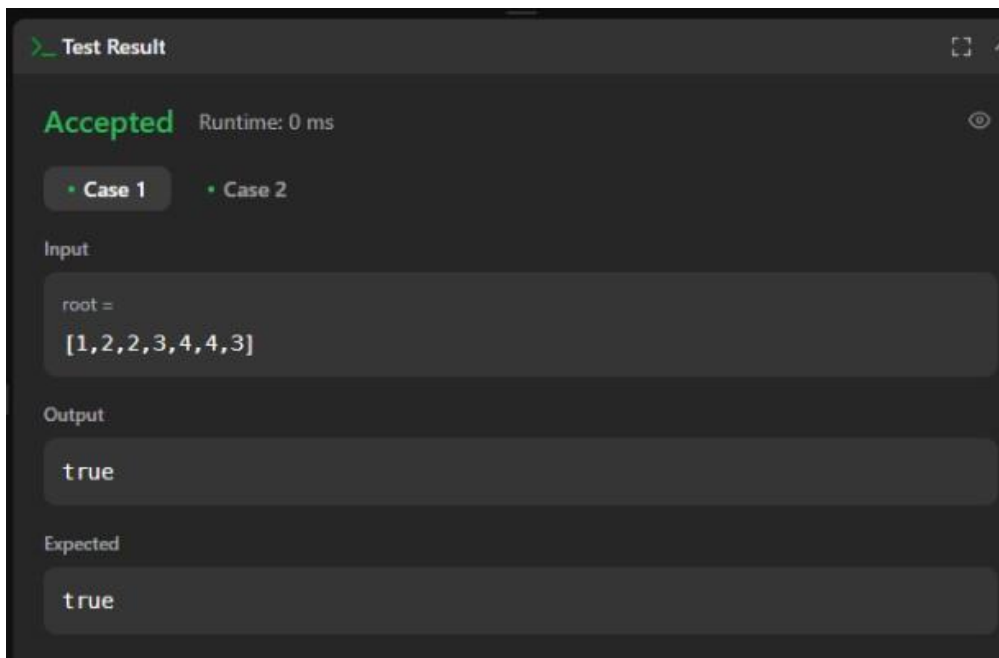
Experiment-2.1.2(Symmetric Tree)

1. Aim: Given the root of a binary tree, check whether it is a mirror of itself (i.e., symmetric around its center).

2. Implementation/Code:

```
class Solution {  
    public boolean isSymmetric(TreeNode root) {  
        if (root == null) return true;  
        return isMirror(root.left, root.right);  
    }  
  
    private boolean isMirror(TreeNode t1, TreeNode t2) {  
        if (t1 == null && t2 == null) return true;  
        if (t1 == null || t2 == null) return false;  
        return (t1.val == t2.val) && isMirror(t1.left, t2.right) && isMirror(t1.right, t2.left);  
    }  
}
```

3. Output:



Leetcode Link: <https://leetcode.com/problems/symmetric-tree/>

Experiment-2.1.3(Balanced Binary Tree)

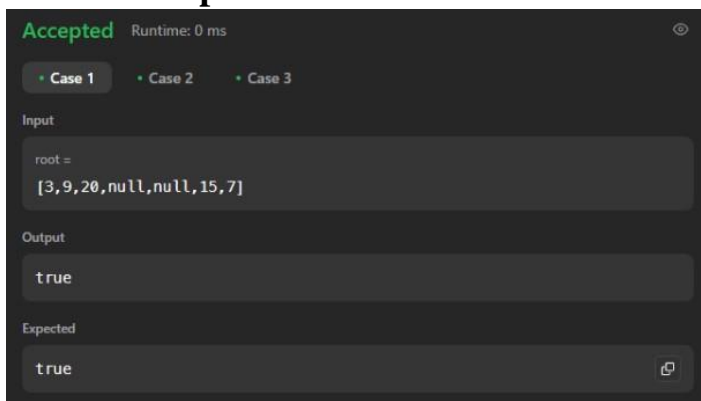
1. **Aim:** Given a binary tree, determine if it is height-balanced. A binary tree is height-balanced if the difference between the heights of the left and right subtrees of any node is no more than 1.

2. **Implementation/Code:**

```
class Solution {  
    public boolean isBalanced(TreeNode root) {  
        return height(root) != -1;  
    }  
  
    private int height(TreeNode node) {  
        if (node == null) return 0;  
  
        int leftHeight = height(node.left);  
        if (leftHeight == -1) return -1;  
  
        int rightHeight = height(node.right);  
        if (rightHeight == -1) return -1;  
  
        if (Math.abs(leftHeight - rightHeight) > 1) return -1;  
  
        return Math.max(leftHeight, rightHeight) + 1;  
    }  
}
```

Leetcode link: <https://leetcode.com/problems/balanced-binary-tree/>

3. **Output:**





Experiment-2.1.4(Path Sum)

1. **Aim:** Given the root of a binary tree and an integer targetSum, return true if the tree has a root-to-leaf path such that adding up all the values along the path equals targetSum.

2. Implementation/Code:

```
class Solution {
    public int countNodes(TreeNode root) {
        if (root == null) return 0;

        int leftDepth = getDepth(root.left);
        int rightDepth = getDepth(root.right);

        if (leftDepth == rightDepth) {
            return (1 << leftDepth) + countNodes(root.right);
        } else {
            return (1 << rightDepth) + countNodes(root.left);
        }
    }

    private int getDepth(TreeNode node) {
        int depth = 0;
        while (node != null) {
            depth++;
            node = node.left;
        }
        return depth;
    }
}
```

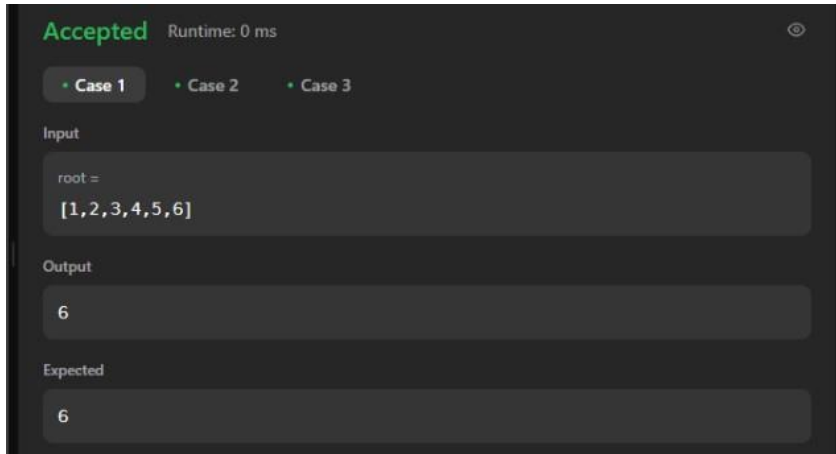
Leetcode link: <https://leetcode.com/problems/count-complete-tree-nodes/>



DEPARTMENT OF COMPUTER SCIENCE &

Discover. Learn. Empower.

3. Output:



Experiment-2.1.5(Delete Node in a BST)

1. Aim: Given the root of a BST and a key, delete the node with the given key in the BST.

2. Implementation/Code:

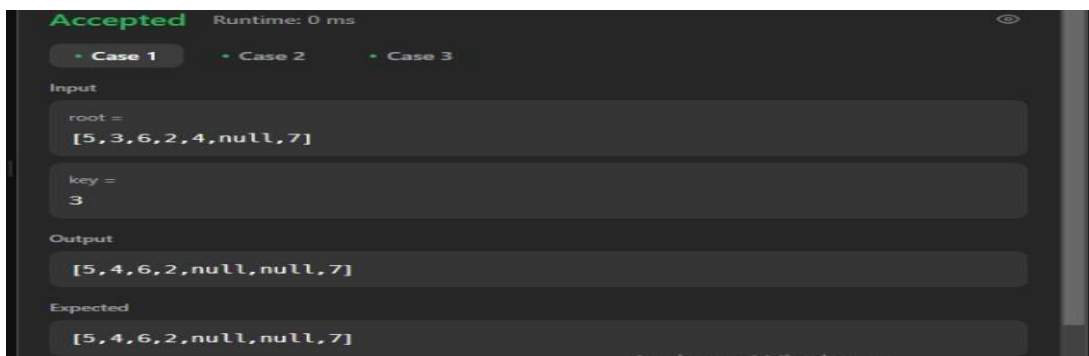
```
class Solution {
public:
    TreeNode deleteNode(TreeNode root, int key) {
        if (root == null) return null;

        if (key < root.val) {
            root.left = deleteNode(root.left, key);
        } else if (key > root.val) {
            root.right = deleteNode(root.right, key);
        } else {
            if (root.left == null) return root.right;
            if (root.right == null) return root.left;

            TreeNode minNode = getMin(root.right);
            root.val = minNode.val;
            root.right = deleteNode(root.right, minNode.val);
        }
        return root;
    }

private:
    TreeNode getMin(TreeNode node) {
        while (node.left != null) {
            node = node.left;
        }
        return node;
    }
}
```

3. Output:





Leetcode Link: <https://leetcode.com/problems/delete-node-in-a-bst/>

Experiment-2.1.6(Count Complete Tree Nodes)

1. Aim: Given the root of a binary tree, check whether it is a mirror of itself (i.e., symmetric around its center).

2. Implementation/Code:

```
class Solution {
    public int countNodes(TreeNode root) {
        if (root == null) return 0;

        int leftDepth = getDepth(root.left);
        int rightDepth = getDepth(root.right);

        if (leftDepth == rightDepth) {
            return (1 << leftDepth) + countNodes(root.right);
        } else {
            return (1 << rightDepth) + countNodes(root.left);
        }
    }

    private int getDepth(TreeNode node) {
        int depth = 0;
        while (node != null) {
            depth++;
            node = node.left;
        }
        return depth;
    }
}
```

Leetcode Link: <https://leetcode.com/problems/count-complete-tree-nodes/>



DEPARTMENT OF COMPUTER SCIENCE &

Discover. Learn. Empower.

3. Output:

Accepted Runtime: 0 ms

• Case 1 • Case 2 • Case 3

Input

```
root =  
[1,2,3,4,5,6]
```

Output

```
6
```

Expected

```
6
```


Experiment-2.1.7(Diameter of Binary Tree)

1. Aim: Given the root of a binary tree, return the length of the diameter of the tree. The diameter of a binary tree is the length of the longest path between any two nodes in a tree.

2. Implementation/Code:

```
class Solution {  
    private int diameter = 0;  
  
    public int diameterOfBinaryTree(TreeNode root) {  
        depth(root);  
        return diameter;  
    }  
  
    private int depth(TreeNode node) {  
        if (node == null) return 0;  
        int leftDepth = depth(node.left);  
        int rightDepth = depth(node.right);  
        diameter = Math.max(diameter, leftDepth + rightDepth);  
        return Math.max(leftDepth, rightDepth) + 1;  
    }  
}
```

3. Output:

