



## Experiment-2.1.1(Same Tree)

**Student Name:**Shivam shukla

**UID** 22BCS15301

**Branch:** BE-CSE

**Section/Group:** IOT\_638-B

**Semester:** 6<sup>th</sup>

**Date of Performance:**18/02/25

**Subject Name:** AP LAB-II

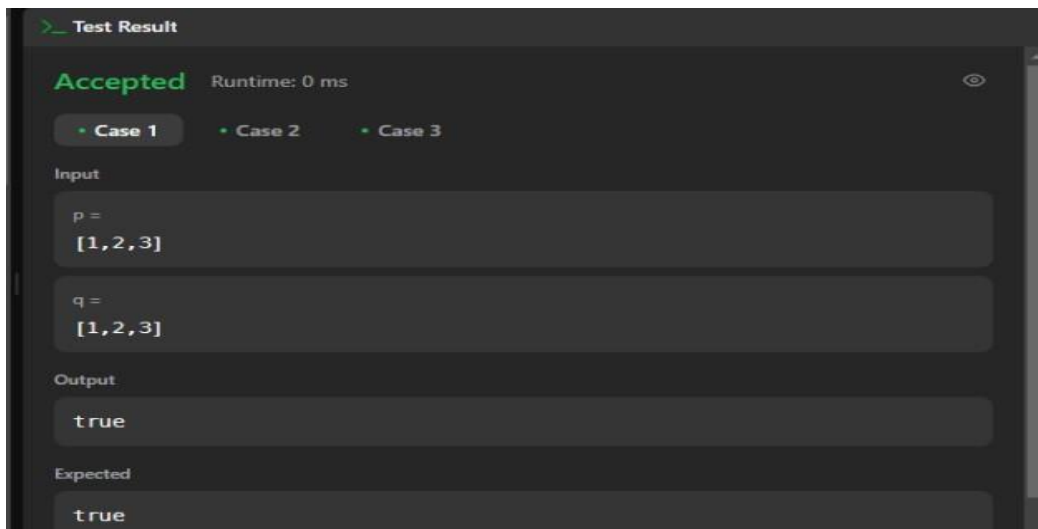
**Subject Code:** 22CSP-351

1. **Aim:** Given the roots of two binary trees p and q, write a function to check if they are the same or not. Two binary trees are considered the same if they are structurally identical, and the nodes have the same value.

2. **Implementation/Code:**

```
class Solution {  
    public boolean isSameTree(TreeNode p, TreeNode q) {  
        if (p == null && q == null) return true;  
        if (p == null || q == null) return false;  
        if (p.val != q.val) return false;  
        return isSameTree(p.left, q.left) && isSameTree(p.right, q.right);  
    }  
}
```

3. **Output:**



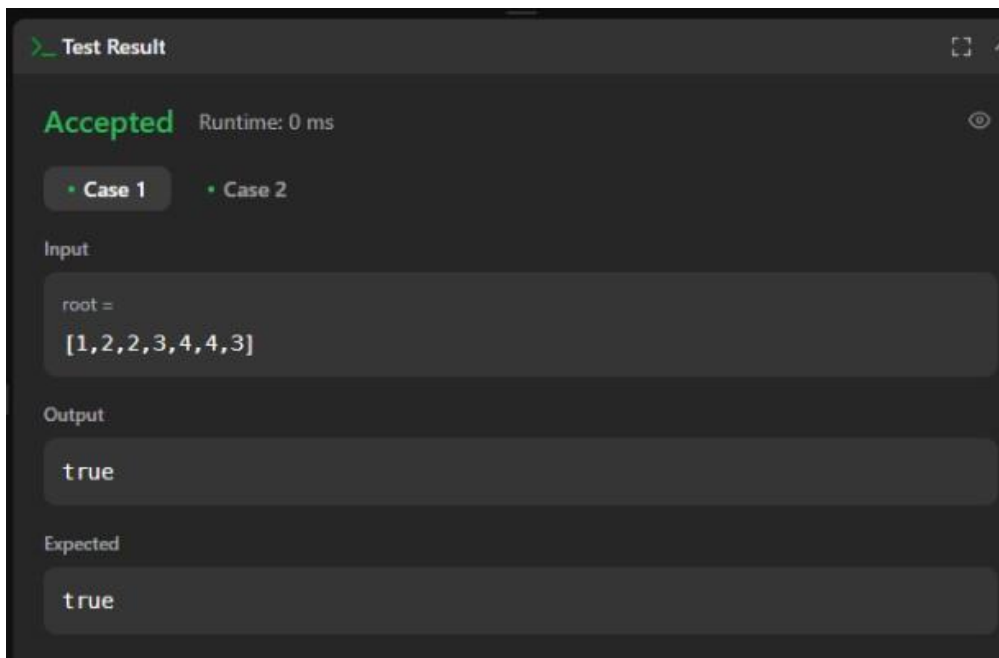
## Experiment-2.1.2(Symmetric Tree)

- 1. Aim:** Given the root of a binary tree, check whether it is a mirror of itself (i.e., symmetric around its center).

### 2. Implementation/Code:

```
class Solution {  
    public boolean isSymmetric(TreeNode root) {  
        if (root == null) return true;  
        return isMirror(root.left, root.right);  
    }  
  
    private boolean isMirror(TreeNode t1, TreeNode t2) {  
        if (t1 == null && t2 == null) return true;  
        if (t1 == null || t2 == null) return false;  
        return (t1.val == t2.val) && isMirror(t1.left, t2.right) && isMirror(t1.right, t2.left);  
    }  
}
```

### 3. Output:



**Leetcode Link:** <https://leetcode.com/problems/symmetric-tree/>

### Experiment-2.1.3(Balanced Binary Tree)

1. **Aim:** Given a binary tree, determine if it is height-balanced. A binary tree is height-balanced if the difference between the heights of the left and right subtrees of any node is no more than 1.

2. **Implementation/Code:**

```
class Solution {
    public boolean isBalanced(TreeNode root) {
        return height(root) != -1;
    }

    private int height(TreeNode node) {
        if (node == null) return 0;

        int leftHeight = height(node.left);
        if (leftHeight == -1) return -1;

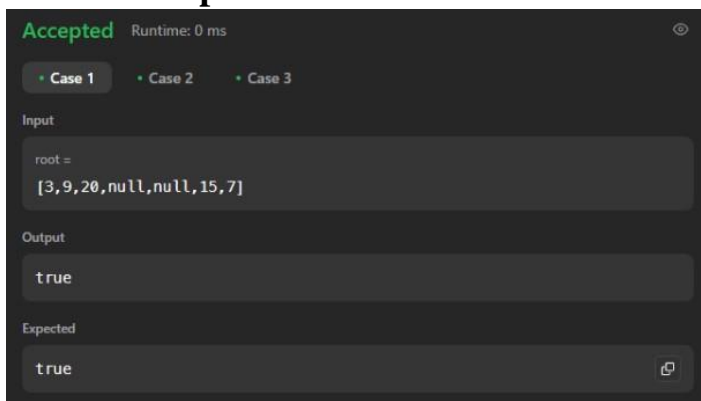
        int rightHeight = height(node.right);
        if (rightHeight == -1) return -1;

        if (Math.abs(leftHeight - rightHeight) > 1) return -1;

        return Math.max(leftHeight, rightHeight) + 1;
    }
}
```

**Leetcode link:** <https://leetcode.com/problems/balanced-binary-tree/>

3. **Output:**





# DEPARTMENT OF COMPUTER SCIENCE &

Discover. Learn. Empower.

## Experiment-2.1.4(Path Sum)

1. **Aim:** Given the root of a binary tree and an integer targetSum, return true if the tree has a root-to-leaf path such that adding up all the values along the path equals targetSum.

### 2. Implementation/Code:

```
class Solution {
    public int countNodes(TreeNode root) {
        if (root == null) return 0;

        int leftDepth = getDepth(root.left);
        int rightDepth = getDepth(root.right);

        if (leftDepth == rightDepth) {
            return (1 << leftDepth) + countNodes(root.right);
        } else {
            return (1 << rightDepth) + countNodes(root.left);
        }
    }

    private int getDepth(TreeNode node) {
        int depth = 0;
        while (node != null) {
            depth++;
            node = node.left;
        }
        return depth;
    }
}
```

Leetcode link: <https://leetcode.com/problems/count-complete-tree-nodes/>



# DEPARTMENT OF COMPUTER SCIENCE &

Discover. Learn. Empower.

## 3. Output:

Accepted Runtime: 0 ms

• Case 1 • Case 2 • Case 3

Input

root =  
[1,2,3,4,5,6]

Output

6

Expected

6

## Experiment-2.1.5(Delete Node in a BST)

**1. Aim:** Given the root of a BST and a key, delete the node with the given key in the BST.

**2. Implementation/Code:**

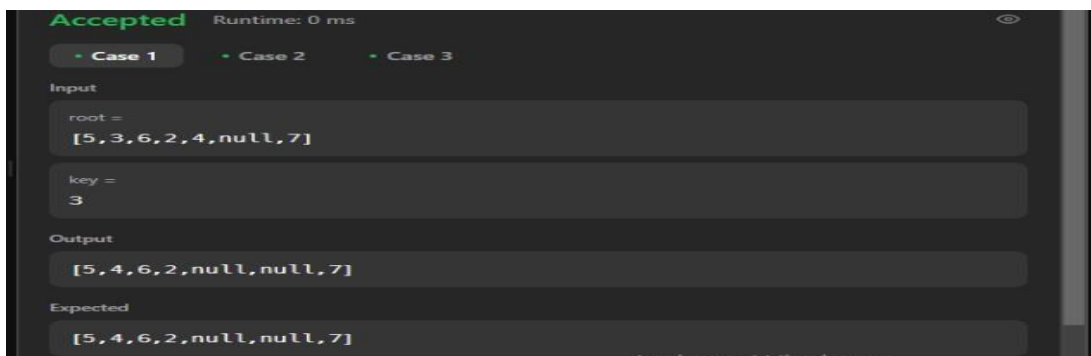
```
class Solution {
public:
    TreeNode deleteNode(TreeNode root, int key) {
        if (root == null) return null;

        if (key < root.val) {
            root.left = deleteNode(root.left, key);
        } else if (key > root.val) {
            root.right = deleteNode(root.right, key);
        } else {
            if (root.left == null) return root.right;
            if (root.right == null) return root.left;

            TreeNode minNode = getMin(root.right);
            root.val = minNode.val;
            root.right = deleteNode(root.right, minNode.val);
        }
        return root;
    }

private:
    TreeNode getMin(TreeNode node) {
        while (node.left != null) {
            node = node.left;
        }
        return node;
    }
}
```

**3. Output:**





**Leetcode Link:** <https://leetcode.com/problems/delete-node-in-a-bst/>

## Experiment-2.1.6(Count Complete Tree Nodes)

**1. Aim:** Given the root of a binary tree, check whether it is a mirror of itself (i.e., symmetric around its center).

### 2. Implementation/Code:

```
class Solution {
public int countNodes(TreeNode root) {
    if (root == null) return 0;

    int leftDepth = getDepth(root.left);
    int rightDepth = getDepth(root.right);

    if (leftDepth == rightDepth) {
        return (1 << leftDepth) + countNodes(root.right);
    } else {
        return (1 << rightDepth) + countNodes(root.left);
    }
}

private int getDepth(TreeNode node) {
    int depth = 0;
    while (node != null) {
        depth++;
        node = node.left;
    }
    return depth;
}
```

**Leetcode Link:** <https://leetcode.com/problems/count-complete-tree-nodes/>



# DEPARTMENT OF COMPUTER SCIENCE &

Discover. Learn. Empower.

## 3. Output:

Accepted Runtime: 0 ms

• Case 1 • Case 2 • Case 3

Input

```
root =  
[1,2,3,4,5,6]
```

Output

```
6
```

Expected

```
6
```



### Experiment-2.1.7(Diameter of Binary Tree)

**1. Aim:** Given the root of a binary tree, return the length of the diameter of the tree. The diameter of a binary tree is the length of the longest path between any two nodes in a tree.

### 2. Implementation/Code:

```
class Solution {  
    private int diameter = 0;  
  
    public int diameterOfBinaryTree(TreeNode root) {  
        depth(root);  
        return diameter;  
    }  
  
    private int depth(TreeNode node) {  
        if (node == null) return 0;  
        int leftDepth = depth(node.left);  
        int rightDepth = depth(node.right);  
        diameter = Math.max(diameter, leftDepth + rightDepth);  
        return Math.max(leftDepth, rightDepth) + 1;  
    }  
}
```

### 3. Output:

