



DEPARTMENT OF COMPUTER SCIENCE & ENGINEERING

Discover. Learn. Empower.

Experiment - 3

Student Name : Arpit Thakur

UID: 22BCS12947

Branch: BE-CSE

Section/Group: 635-B

Semester: 6th

Date of Performance: 31/01/25

Subject Name: Java

Subject Code: 22CSH-352

1. Aim: Develop a program for

- a) Easy Level: Square Root Calculation
- b) Medium Level: ATM Withdrawal System
- c) Hard Level: University Enrollment System

2. Implementation/Code:

a)

```
import java.util.Scanner;

public class SquareRootCalculator {

    public static void main(String[] args) {

        Scanner scanner = new Scanner(System.in);

        System.out.print("Enter a number: ");

        try {

            double num = scanner.nextDouble();

            if (num < 0) {

                throw new IllegalArgumentException("Error: Cannot calculate the square
```



DEPARTMENT OF COMPUTER SCIENCE & ENGINEERING

Discover. Learn. Empower.

```
        root of a negative number.");
    }

    System.out.println("Square Root: " + Math.sqrt(num));
} catch (IllegalArgumentException e) {
    System.out.println(e.getMessage());
} catch (Exception e) {
    System.out.println("Error: Invalid input. Please enter a numeric value.");
} finally {
    scanner.close();
}
}
```

b)

```
import java.util.Scanner;

class InvalidPinException extends Exception {
    public InvalidPinException(String message) {
        super(message);
    }
}

class InsufficientBalanceException extends Exception {
    public InsufficientBalanceException(String message) {
        super(message);
    }
}

public class ATM {
    private static final int PIN = 1234;
```



DEPARTMENT OF COMPUTER SCIENCE & ENGINEERING

Discover. Learn. Empower.

```
private static double balance = 3000.0;
```

```
public static void main(String[] args) {
```

```
    Scanner scanner = new Scanner(System.in);
```

```
    try {
```

```
        System.out.print("Enter PIN: ");
```

```
        int enteredPin = scanner.nextInt();
```

```
        if (enteredPin != PIN) {
```

```
            throw new InvalidPinException("Error: Invalid PIN.");
```

```
        }
```

```
        System.out.print("Withdraw Amount: ");
```

```
        double withdrawAmount = scanner.nextDouble();
```

```
        if (withdrawAmount > balance) {
```

```
            throw new InsufficientBalanceException("Error: Insufficient balance. Current  
Balance: " + balance);
```

```
        }
```

```
        balance -= withdrawAmount;
```

```
        System.out.println("Withdrawal successful! Remaining Balance: " + balance);
```

```
    } catch (InvalidPinException | InsufficientBalanceException e) {
```

```
        System.out.println(e.getMessage());
```

```
    } catch (Exception e) {
```

```
        System.out.println("Error: Invalid input.");
```

```
    } finally {
```

```
        System.out.println("Final Balance: " + balance);
```

```
        scanner.close();
```

```
    }
```

```
}
```



DEPARTMENT OF COMPUTER SCIENCE & ENGINEERING

Discover. Learn. Empower.

c)

```
import java.util.HashMap;  
import java.util.Scanner;
```

```
class CourseFullException extends Exception {  
    public CourseFullException(String message) {  
        super(message);  
    }  
}
```

```
class PrerequisiteNotMetException extends Exception {  
    public PrerequisiteNotMetException(String message) {  
        super(message);  
    }  
}
```

```
public class UniversityEnrollment {  
    private static final int MAX_ENROLLMENT = 2;  
    private static HashMap<String, Integer> courseEnrollments = new HashMap<>();  
    private static HashMap<String, String> prerequisites = new HashMap<>();
```

```
    public static void main(String[] args) {  
        // Defining course prerequisites  
        prerequisites.put("Advanced Java", "Core Java");  
        prerequisites.put("Machine Learning", "Mathematics");
```

```
        Scanner scanner = new Scanner(System.in);
```

```
        try {  
            System.out.print("Enroll in Course: ");  
            String course = scanner.nextLine();
```



DEPARTMENT OF COMPUTER SCIENCE & ENGINEERING

Discover. Learn. Empower.

```
System.out.print("Prerequisite: ");  
String prerequisite = scanner.nextLine();
```

```
    if (prerequisites.containsKey(course) &&  
        !prerequisites.get(course).equals(prerequisite)) {  
        throw new PrerequisiteNotMetException("Error: PrerequisiteNotMetException  
- Complete " + prerequisites.get(course) + " before enrolling in " + course + ".");  
    }
```

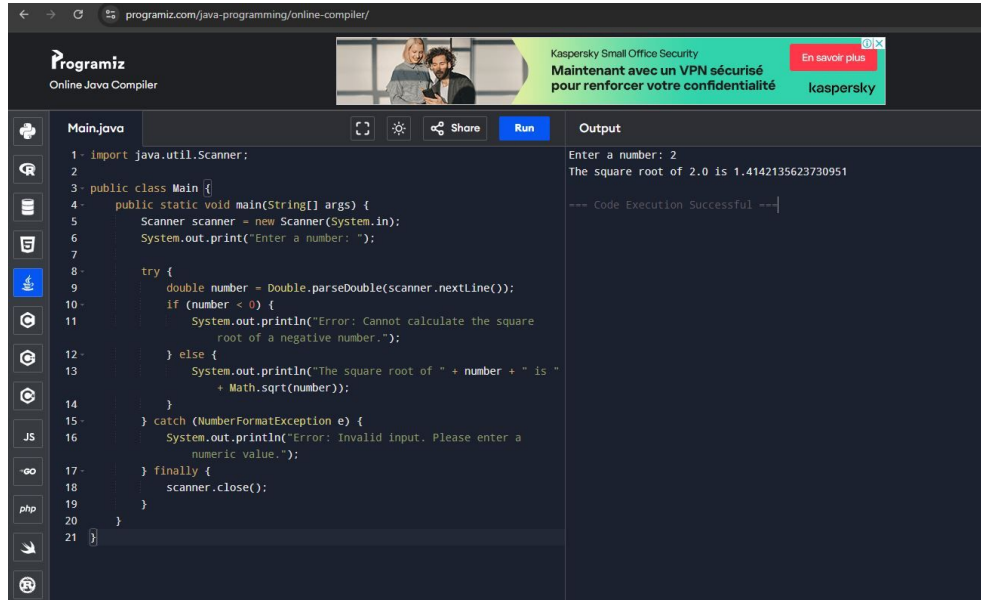
```
    int enrolledCount = courseEnrollments.getDefault(course, 0);  
    if (enrolledCount >= MAX_ENROLLMENT) {  
        throw new CourseFullException("Error: CourseFullException - The course is  
full.");  
    }
```

```
    courseEnrollments.put(course, enrolledCount + 1);  
    System.out.println("Enrollment successful for " + course + ".");
```

```
    } catch (PrerequisiteNotMetException | CourseFullException e) {  
        System.out.println(e.getMessage());  
    } finally {  
        scanner.close();  
    }  
}  
}
```

3. Output:

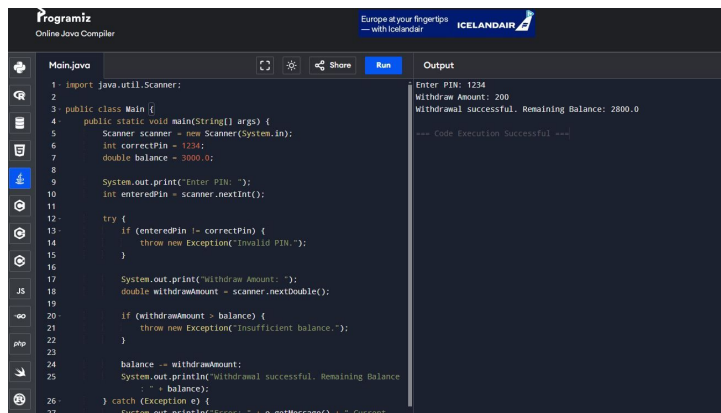
(a)



```

1 import java.util.Scanner;
2
3 public class Main {
4     public static void main(String[] args) {
5         Scanner scanner = new Scanner(System.in);
6         System.out.print("Enter a number: ");
7
8         try {
9             double number = Double.parseDouble(scanner.nextLine());
10            if (number < 0) {
11                System.out.println("Error: Cannot calculate the square
root of a negative number.");
12            } else {
13                System.out.println("The square root of " + number + " is "
+ Math.sqrt(number));
14            }
15        } catch (NumberFormatException e) {
16            System.out.println("Error: Invalid input. Please enter a
numeric value.");
17        } finally {
18            scanner.close();
19        }
20    }
21 }
  
```

Output: Enter a number: 2
The square root of 2.0 is 1.4142135623730951
--- Code Execution Successful ---

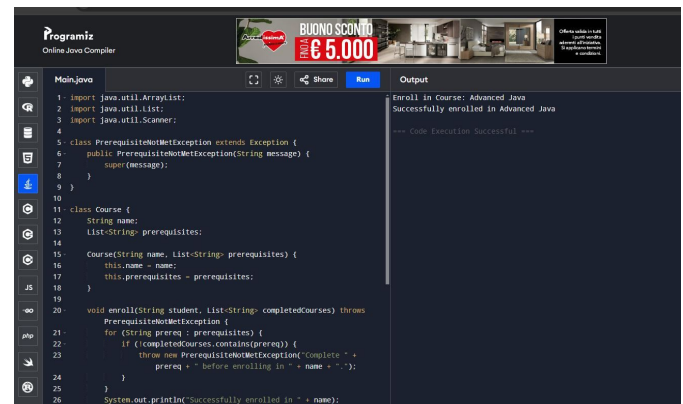


```

1 import java.util.Scanner;
2
3 public class Main {
4     public static void main(String[] args) {
5         Scanner scanner = new Scanner(System.in);
6         int correctPin = 1234;
7         double balance = 3000.0;
8
9         System.out.print("Enter PIN: ");
10        int enteredPin = scanner.nextInt();
11
12        try {
13            if (enteredPin != correctPin) {
14                throw new Exception("Invalid PIN.");
15            }
16
17            System.out.print("Withdraw Amount: ");
18            double withdrawAmount = scanner.nextDouble();
19
20            if (withdrawAmount > balance) {
21                throw new Exception("Insufficient balance.");
22            }
23
24            balance -= withdrawAmount;
25            System.out.println("Withdrawal successful. Remaining Balance
: " + balance);
26        } catch (Exception e) {
27            System.out.println("Error: " + e.getMessage() + ". Current
  
```

Output: Enter PIN: 1234
Withdraw Amount: 200
Withdrawal successful. Remaining Balance: 2800.0
--- Code Execution Successful ---

(b)



```

1 import java.util.ArrayList;
2 import java.util.List;
3 import java.util.Scanner;
4
5 class PrerequisiteNotMetException extends Exception {
6     public PrerequisiteNotMetException(String message) {
7         super(message);
8     }
9 }
10
11 class Course {
12     String name;
13     List<String> prerequisites;
14
15     Course(String name, List<String> prerequisites) {
16         this.name = name;
17         this.prerequisites = prerequisites;
18     }
19
20     void enroll(String student, List<String> completedCourses) throws
PrerequisiteNotMetException {
21         for (String prereq : prerequisites) {
22             if (!completedCourses.contains(prereq)) {
23                 throw new PrerequisiteNotMetException("Complete " +
prereq + " before enrolling in " + name + ".");
24             }
25         }
26         System.out.println("Successfully enrolled in " + name);
  
```

Output: Enroll in Course: Advanced Java
Successfully enrolled in Advanced Java
--- Code Execution Successful ---

(c)

6. Learning Outcomes:

- ✓ Exception Handling & Robust Code – Learn to use try-catch, throw, and custom exceptions for handling errors like invalid input, insufficient balance, and unmet prerequisites.
- ✓ User Input & Decision Making – Gain experience in handling user inputs, validating conditions (PIN check, balance check, prerequisites), and controlling program flow.
- ✓ OOP & Data Management – Understand object-oriented principles like custom exception classes and use data structures (e.g., HashMap) for managing enrollments dynamically.