

DEPARTMENT OF

COMPUTER SCIENCE & ENGINEERING

Discover. Learn. Empower.

Experiment 7

Student Name: Gaurav Kumar

UID: 22BCS10159

Section: KPIT-902

Semester: 6th

DOP: 03/04/25

Subject: Project Based Learning in Java

Subject Code: 22CSH-359

Branch : CSE

Aim: Create Java applications with JDBC for database connectivity, CRUD operations, and MVC architecture.

Objective: To Create Java applications with JDBC for database connectivity, CRUD operations, and MVC architecture.

Easy Level:

Create a Java program to connect to a MySQL database and fetch data from a single table. The program should:

Use DriverManager and Connection objects.

Retrieve and display all records from a table named Employee with columns EmpID, Name, and Salary.

Code:

```
import java.sql.*;
```

```
import
```

```
java.util.Scanner;
```

```
public class EmployeeDatabase {    private static final String DB_URL =
```

```
"jdbc:mysql://localhost:3808/test";    private static final String
```


```
USERNAME = "root";    private static final String PASSWORD =
```

```
"";
```

```
    public static void main(String[] args) {
```

```
        Scanner scanner = new Scanner(System.in);
```

```
        while (true) {
```



DEPARTMENT OF

COMPUTER SCIENCE & ENGINEERING

Discover. Learn. Empower.

```
System.out.println("\n=== Employee Management System ===");

System.out.println("1) View Employee List");

System.out.println("2) Exit");

System.out.print("Select an option: ");

int option = scanner.nextInt();

if (option == 1) {
fetchEmployees();
} else if (option == 2) {
    System.out.println("Goodbye!");
    break;
} else {
    System.out.println("Invalid choice! Please try again.");
}
}


scanner.close();
}

private static void fetchEmployees() {
    String query = "SELECT EmpID, Name, Salary FROM Employee";

    try (Connection conn = DriverManager.getConnection(DB_URL, USERNAME, PASSWORD);
        Statement stmt = conn.createStatement();
        ResultSet rs = stmt.executeQuery(query)) {

        System.out.println("\nEmployee Details:");
        System.out.println("ID | Name | Salary");
        System.out.println("-----");

        while (rs.next()) {
```



```
        System.out.printf("%d | %s | %.2f%n", rs.getInt("EmpID"), rs.getString("Name"),
rs.getDouble("Salary"));
    }
    } catch (SQLException ex) {
        System.err.println("Database connection error: " + ex.getMessage());
    }
}
}
```

Medium Level:

Build a program to perform CRUD operations (Create, Read, Update, Delete) on a database table Product with columns:

ProductID, ProductName, Price, and Quantity.

The program should include:

Menu-driven options for each operation.

Transaction handling to ensure data integrity.

Code:


```
import java.sql.*;

import
java.util.Scanner;

public class ProductManager {    private static final String DB_URL =
"jdbc:mysql://localhost:3808/test";    private static final String USER =
"root";    private static final String PASSWORD = "*****";

    public static void main(String[] args) {
Scanner scanner = new Scanner(System.in);
boolean running = true;

    while (running) {
        System.out.println("\n===== Product Management =====");
        System.out.println("1) Add Product");
```



DEPARTMENT OF

COMPUTER SCIENCE & ENGINEERING

Discover. Learn. Empower.


```
System.out.println("2) View Products");
System.out.println("3) Update Product");
System.out.println("4) Delete Product");
System.out.println("5) Exit");
System.out.print("Choose an option: ");

int choice = scanner.nextInt();
scanner.nextLine(); // Clear newline buffer

switch (choice) {
    case 1 -
> addProduct(scanner);      case 2 ->
viewProducts();             case 3 ->
updateProduct(scanner);     case 4 -
> deleteProduct(scanner);   case 5
-> {
    System.out.println("Exiting application...");
running = false;
    }
    default -> System.out.println("Invalid option! Try again.");
    }
}

scanner.close();
}

private static void addProduct(Scanner scanner) {
    System.out.print("Enter product name: ");
    String name = scanner.nextLine();
    System.out.print("Enter price: ");
    double price = scanner.nextDouble();
    System.out.print("Enter quantity: ");
    int quantity = scanner.nextInt();
```



DEPARTMENT OF

COMPUTER SCIENCE & ENGINEERING

Discover. Learn. Empower.

```
String sql = "INSERT INTO Product (ProductName, Price, Quantity) VALUES (?, ?, ?)";

try (Connection conn = DriverManager.getConnection(DB_URL, USER, PASSWORD);
    PreparedStatement stmt = conn.prepareStatement(sql)) {

    stmt.setString(1, name);
    stmt.setDouble(2, price);
    stmt.setInt(3, quantity);


    int rowsInserted = stmt.executeUpdate();
    if (rowsInserted > 0) {
        System.out.println("Product added successfully!");
    } else {
        System.out.println("Failed to add product.");
    }
} catch (SQLException ex) {
    System.err.println("Error adding product: " + ex.getMessage());
}

private static void viewProducts() {
    String sql = "SELECT * FROM Product";

    try (Connection conn = DriverManager.getConnection(DB_URL, USER, PASSWORD);
        Statement stmt = conn.createStatement();
        ResultSet rs = stmt.executeQuery(sql)) {

        System.out.println("\nProduct List:");
        System.out.println("ID | Name | Price | Quantity");
        System.out.println("-----");

        while (rs.next()) {
```



DEPARTMENT OF

COMPUTER SCIENCE & ENGINEERING

Discover. Learn. Empower.

```
        System.out.printf("%d | %s | %.2f | %d%n",
rs.getInt("ProductID"),
rs.getString("ProductName"),
rs.getDouble("Price"),
rs.getInt("Quantity"));

    }

    } catch (SQLException ex) {

        System.err.println("Error retrieving products: " + ex.getMessage());

    }

}

private static void updateProduct(Scanner scanner)
{
    System.out.print("Enter product ID to update:
");
    int id = scanner.nextInt();
scanner.nextLine(); // Clear buffer

    System.out.print("Enter new product name: ");

    String name = scanner.nextLine();

    System.out.print("Enter new price: ");

    double price = scanner.nextDouble();

    System.out.print("Enter new quantity: ");

    int quantity = scanner.nextInt();

    String sql = "UPDATE Product SET ProductName=?, Price=?, Quantity=? WHERE ProductID=?";


    try (Connection conn = DriverManager.getConnection(DB_URL, USER, PASSWORD);
PreparedStatement stmt = conn.prepareStatement(sql)) {

        stmt.setString(1, name);

        stmt.setDouble(2, price);

        stmt.setInt(3, quantity);

        stmt.setInt(4, id);
```



DEPARTMENT OF

COMPUTER SCIENCE & ENGINEERING

Discover. Learn. Empower.

```
int rowsUpdated = stmt.executeUpdate();

if (rowsUpdated > 0) {
    System.out.println("Product updated successfully!");
} else {
    System.out.println("Product ID not found.");
}

} catch (SQLException ex) {
    System.err.println("Error updating product: " + ex.getMessage());
}
}


private static void deleteProduct(Scanner scanner) {
    System.out.print("Enter product ID to delete: ");
    int id = scanner.nextInt();

    String sql = "DELETE FROM Product WHERE ProductID=?";

    try (Connection conn = DriverManager.getConnection(DB_URL, USER, PASSWORD);
        PreparedStatement stmt = conn.prepareStatement(sql)) {

        stmt.setInt(1, id);
        int rowsDeleted = stmt.executeUpdate();

        if (rowsDeleted > 0) {
            System.out.println("Product deleted successfully!");
        } else {
            System.out.println("Product ID not found.");
        }
    } catch (SQLException ex) {
        System.err.println("Error deleting product: " + ex.getMessage());
    }
}
```



DEPARTMENT OF

COMPUTER SCIENCE & ENGINEERING

Discover. Learn. Empower.

```
}  
  
}
```

Hard Level:

Develop a Java application using JDBC and MVC architecture to manage student data. The application should:

Use a Student class as the model with fields like StudentID, Name, Department, and Marks.

Include a database table to store student data.


Allow the user to perform CRUD operations through a simple menu-driven view.

Implement database operations in a separate controller class.

Code:

Model

```
public class Student {  
    private int id;    private  
    String fullName;  
    private String dept;  
    private int score;  
  
    public Student(int id, String fullName, String dept, int score) {  
        this.id = id;  
        this.fullName = fullName;  
        this.dept = dept;  
        this.score = score;  
    }  
  
    // Getters and Setters    public int  
    getId() { return id; }    public void  
    setId(int id) { this.id = id; }  
  
    public String getFullName() { return fullName; }    public void  
    setFullName(String fullName) { this.fullName = fullName; }
```

DEPARTMENT OF

COMPUTER SCIENCE & ENGINEERING


Discover. Learn. Empower.

```
public String getDept() { return dept; }    public  
void setDept(String dept) { this.dept = dept; }
```

```
public int getScore() { return score; }    public void  
setScore(int score) { this.score = score; }  
  
@Override    public String toString() {        return  
"Student ID: " + id + ", Name: " + fullName + ",  
Department: " + dept + ", Score: " + score;  
    }  
}
```

View

```
import java.util.List;  
import java.util.Scanner;  
  
public class StudentView {    private final StudentController  
studentController = new StudentController();    private final Scanner  
inputScanner = new Scanner(System.in);  
  
    public void showMenu() {  
        int option;  
        do {  
            System.out.println("\n=== Student Management Portal ===");  
            System.out.println("1. Register Student");  
            System.out.println("2. Display All Students");  
            System.out.println("3. Modify Student Details");  
            System.out.println("4. Remove Student");  
            System.out.println("5. Exit");  
            System.out.print("Select an option: ");  
            option = inputScanner.nextInt();  
            inputScanner.nextLine(); // Consume newline
```



DEPARTMENT OF


COMPUTER SCIENCE & ENGINEERING

Discover. Learn. Empower.

```
        switch (option) {
case 1:
    registerStudent();
break;          case 2:
    listStudents();
break;          case 3:
    modifyStudent();
break;          case 4:
    removeStudent();
break;          case 5:
        System.out.println("Closing application...");
        break;
default:
        System.out.println("Invalid option, please try again.");
    }
    } while (option != 5);
}

private void registerStudent() {
    System.out.print("Enter Student Name: ");
    String fullName = inputScanner.nextLine();
    System.out.print("Enter Department: ");
    String department =
inputScanner.nextLine();
    System.out.print("Enter Marks: ");    int score
= inputScanner.nextInt();

    Student newStudent = new Student(0, fullName, department, score);
studentController.addStudent(newStudent);
}
```




DEPARTMENT OF

COMPUTER SCIENCE & ENGINEERING

Discover. Learn. Empower.

```
private void listStudents() {  
    List<Student> studentList = studentController.getAllStudents();  
    if (studentList.isEmpty()) {  
        System.out.println("No student records available.");  
    } else {  
        System.out.println("\n--- Student Records ---");  
        for (Student student : studentList) {  
            System.out.println(student);  
        }  
    }  
}  
  
private void modifyStudent() {  
    System.out.print("Enter Student ID to update: ");  
    int studentId = inputScanner.nextInt();  
    inputScanner.nextLine(); // Consume newline  
    System.out.print("Enter Updated Name: ");  
    String updatedName = inputScanner.nextLine();  
    System.out.print("Enter Updated Department: ");  
    String updatedDepartment =  
    inputScanner.nextLine();    System.out.print("Enter  
Updated Marks: ");    int updatedScore =  
    inputScanner.nextInt();  
  
    Student updatedStudent = new Student(studentId, updatedName, updatedDepartment, updatedScore);  
    studentController.updateStudent(updatedStudent);  
}  
  
private void removeStudent() {
```



DEPARTMENT OF

COMPUTER SCIENCE & ENGINEERING

Discover. Learn. Empower.

```
        System.out.print("Enter Student ID to remove: ");

int studentId = inputScanner.nextInt();

studentController.deleteStudent(studentId);

    }

}
```

Controller

```
import java.sql.*; import
java.util.ArrayList;
import java.util.List;

public class StudentController {    private static final String DB_URL =
"jdbc:mysql://localhost:3306/javadb";    private static final String
DB_USER = "root";    private static final String DB_PASSWORD =
"karan.111";

    public void insertStudent(Student student) {

        String sql = "INSERT INTO Students (Name, Department, Marks) VALUES (?, ?, ?)";

        try (Connection connection = DriverManager.getConnection(DB_URL, DB_USER, DB_PASSWORD);

            PreparedStatement preparedStatement = connection.prepareStatement(sql)) {


            connection.setAutoCommit(false);

            preparedStatement.setString(1, student.getName());
            preparedStatement.setString(2, student.getDepartment());
            preparedStatement.setInt(3, student.getMarks());

            preparedStatement.executeUpdate();

            connection.commit();

            System.out.println("Student successfully registered!");
```




DEPARTMENT OF

COMPUTER SCIENCE & ENGINEERING

Discover. Learn. Empower.

```
        } catch (SQLException ex) {  
ex.printStackTrace();  
        }  
    }  
  
    public List<Student> fetchAllStudents() {  
        List<Student> studentList = new ArrayList<>();  
        String sql = "SELECT * FROM Students";  
  
        try (Connection connection = DriverManager.getConnection(DB_URL, DB_USER, DB_PASSWORD);  
            Statement statement = connection.createStatement();  
            ResultSet resultSet = statement.executeQuery(sql)) {  
  
            while (resultSet.next()) {                studentList.add(new  
Student(resultSet.getInt("StudentID"),  
resultSet.getString("Name"),  
resultSet.getString("Department"),  
resultSet.getInt("Marks")));  
            }  
  
        } catch (SQLException ex) {  
ex.printStackTrace();  
        }    return  
studentList;  
    }  
  
    public void modifyStudent(Student student) {  
        String sql = "UPDATE Students SET Name=?, Department=?, Marks=? WHERE StudentID=?";  
  
        try (Connection connection = DriverManager.getConnection(DB_URL, DB_USER, DB_PASSWORD);  
            PreparedStatement preparedStatement = connection.prepareStatement(sql)) {
```



DEPARTMENT OF

COMPUTER SCIENCE & ENGINEERING

Discover. Learn. Empower.

```
        connection.setAutoCommit(false);

        preparedStatement.setString(1, student.getName());

        preparedStatement.setString(2, student.getDepartment());

        preparedStatement.setInt(3, student.getMarks());

        preparedStatement.setInt(4, student.getStudentID());


        int affectedRows = preparedStatement.executeUpdate();

        if (affectedRows > 0) {

            connection.commit();

            System.out.println("Student details updated!");

        } else {

            System.out.println("No record found with the given Student ID.");

        }

    } catch (SQLException ex) {

        ex.printStackTrace();

    }

}

public void removeStudent(int studentID) {

    String sql = "DELETE FROM Students WHERE StudentID=?";

    try (Connection connection = DriverManager.getConnection(DB_URL, DB_USER, DB_PASSWORD);

        PreparedStatement preparedStatement = connection.prepareStatement(sql)) {


        connection.setAutoCommit(false);

        preparedStatement.setInt(1, studentID);

        int affectedRows =

        preparedStatement.executeUpdate();        if (affectedRows

        > 0) {            connection.commit();
```



DEPARTMENT OF

COMPUTER SCIENCE & ENGINEERING

Discover. Learn. Empower.

```
        System.out.println("Student record deleted!");
    } else {
        System.out.println("No record found with the given Student ID.");
    }

    } catch (SQLException ex) {
ex.printStackTrace();
    }
    }
}
```

Main

```
public class StudentApplication {
    public static void main(String[] args) {
        StudentView studentView = new StudentView();
        studentView.showMenu();
    }
}
```



Output:

```
C:\Users\123sa\Desktop\Coding\JAVA\Class\exp 7>javac -cp ".;mysql-connector-j-9.2.0.jar" MySQLConnectionCode.java
C:\Users\123sa\Desktop\Coding\JAVA\Class\exp 7>java -cp ".;mysql-connector-j-9.2.0.jar" MySQLConnectionCode

Menu:
1. Display Employees
2. Exit
Enter your choice: 1

EmpID | Name | Salary
-----
1 | Saket Agarwal | 55000.0
2 | Ram | 32000.5
3 | Dam | 41000.75
4 | Pam | 53000.25

Menu:
1. Display Employees
2. Exit
Enter your choice: 2
Exiting...
```

1.1 Easy Problem

```
C:\Users\123sa\Desktop\Coding\JAVA\Class\exp 7>javac -cp ".;mysql-connector-j-9.2.0.jar" ProductCRUD.java
C:\Users\123sa\Desktop\Coding\JAVA\Class\exp 7>java -cp ".;mysql-connector-j-9.2.0.jar" ProductCRUD

--- Product Management System ---
1. Add Product
2. View Products
3. Update Product
4. Delete Product
5. Exit
Enter your choice: 2

ProductID | ProductName | Price | Quantity
-----
1 | Laptop | 75000.0 | 10
2 | Mouse | 1500.0 | 50
3 | Keyboard | 2500.0 | 30


--- Product Management System ---
1. Add Product
2. View Products
3. Update Product
4. Delete Product
5. Exit
Enter your choice: 4
Enter Product ID to delete: 3
Product deleted successfully!

--- Product Management System ---
1. Add Product
2. View Products
3. Update Product
4. Delete Product
5. Exit
Enter your choice: 2

ProductID | ProductName | Price | Quantity
-----
1 | Laptop | 75000.0 | 10
2 | Mouse | 1500.0 | 50

--- Product Management System ---
1. Add Product
2. View Products
3. Update Product
4. Delete Product
5. Exit
Enter your choice: 5
Exiting...
```

1.2 Medium Problem



```
C:\Users\123sa\Desktop\Coding\JAVA\Class\exp 7>java -cp ".;mysql-connector-j-9.2.0.jar" StudentMain

--- Student Management System ---
1. Add Student
2. View Students
3. Update Student
4. Delete Student
5. Exit
Enter your choice: 2


Student List:
ID: 1, Name: Saket, Dept: Computer Science, Marks: 95
ID: 2, Name: Ram, Dept: Electronics, Marks: 78
ID: 3, Name: Dam, Dept: Mechanical, Marks: 92

--- Student Management System ---
1. Add Student
2. View Students
3. Update Student
4. Delete Student
5. Exit
Enter your choice: 5
Exiting...
```

1.3 Hard Problem

Learning Outcomes:

1. Integrating Java with Databases – Learn how Java applications interact with databases to store and retrieve data efficiently.
2. Enhancing Data Security – Explore best practices for securing database connections and preventing SQL injection attacks in Java applications.
3. Optimizing Query Performance – Understand how to write efficient SQL queries and use indexing to improve database performance.
4. Building Scalable Applications – Learn how to design a Java-based system that can handle increasing data loads while maintaining performance.



DEPARTMENT OF

Discover. Learn. Empower.