

# **ONLINE SHOPPING MART**

## **A PROJECT REPORT**

*Submitted by*

**Farnas Ahmad Beigh    22BCS13462**

**Vinn Babbu                    22BCS16600**

**Yasir Malik                    22BCS13301**

*in partial fulfillment for the award of the degree of*

## **BACHELOR OF ENGINEERING IN COMPUTER SCIENCE & ENGINEERING**



**Chandigarh University**

April, 2024



## **BONAFIDE CETIFICATE**

Certified that this project report “**ONLINE SHOPPING MART**” is the Bonafide work of “Spandan Dey, Akshit Bansal, Abhinabh Baurah” who carried out the project work under my supervision.

### **SIGNATURE**

Dr. Sandeep Singh Kang

### **HEAD OF THE DEPARTMENT**

Computer Science and Engineering

### **SIGNATURE**

Daulat Ram

### **SUPERVISOR**

**Assistant Professor**

Computer Science and Engineering

Submitted for the project viva-voce examination held on

**INTERNAL EXAMINER**

**EXTERNAL EXAMINER**



## **ACKNOWLEDGEMENT**

It is a pleasant task to express our gratitude to all those who have accompanied and helped us in this work. First and foremost, we take this opportunity to express deep sense of gratitude to our Guide Vishal Dhiman, Department of Computer Science and Engineering, for his invaluable suggestions and encouragement throughout the project which helped us a lot to improve this project work. Our sincere thanks to all our family members for their moral support and encouragement, without which, the work would not have been possible. Finally, we extend our thanks and appreciation to our friends, colleagues, batch-mates, and everyone who have helped us directly or indirectly to get this work done.

**“Excellence is not a destination; it is a continuous journey that never ends”**

## TABLE OF CONTENTS

<b>S. No.</b>	<b>CONTENT</b>	<b>Page No.</b>
<b>A.</b>	<b>Abstract</b>	<b>6</b>
<b>1.</b>	<b>Introduction</b>	
1.1.	Identification of the Client/Need/Relevant Contemporary Issue	7-8
1.2.	Identification of the Problem	8
1.3.	Identification Of Tasks	8-9
1.4.	Timeline	9
1.5.	Organization Of the Report	10
<b>2.</b>	<b>Design Flow/Process</b>	
2.1.	Evaluation & Selection Of Specification/Features	11
2.2.	Design Constraints	11-12
2.3.	Analysis Of Features And Finalization Subject To Constraints	12-13
2.4.	Design Flow	13-14
2.5.	Design Selection	14-15
2.6.	Implementation Plan/Methodology	15-17
<b>3.</b>	<b>Result Analysis and Validation</b>	
3.1.	Implementation of the solution	18-19

3.2.	Outcome	19-20
<b>4.</b>	<b>Conclusion and Future Work</b>	
4.1.	Conclusion	21
4.2.	Future Work	21-22
<b>B.</b>	<b>References</b>	<b>23</b>

## List Of Figures

<b>Fig 1.1</b> .....	<b>09</b>
<b>Fig 1.2</b> .....	<b>17</b>
<b>Fig 1.3</b> .....	<b>19</b>
<b>Fig 1.4</b> .....	<b>19</b>
<b>Fig 1.5</b> .....	<b>20</b>
<b>Fig 1.5</b> .....	<b>20</b>
<b>Fig 1.5</b> .....	<b>20</b>

## ABSTARCT

The Online Shopping Mart is a dynamic web-based e-commerce platform designed to offer users a seamless and efficient shopping experience by integrating essential features commonly found in modern online marketplaces. Built using Java 8+, Apache Maven, JSP, Servlets, HTML, CSS, JavaScript, and Bootstrap, the platform operates on an Apache Tomcat server, with MySQL serving as the primary database, connected via JDBC for smooth data transactions. The system enables users to register, log in, browse products, add items to their cart, and proceed with checkout, ensuring a structured and user-friendly interface. The authentication mechanism differentiates between customers and administrators, providing role-based access and secure interactions. Customers can explore a wide range of products, view detailed descriptions, and make purchases, while administrators have control over managing inventory, monitoring orders, and handling user accounts. The platform's backend efficiently processes requests using Servlets and JSP, ensuring dynamic content rendering and seamless user interactions. A well-structured MySQL database maintains user details, product information, order histories, and cart data to ensure data integrity and smooth processing.

The frontend, powered by Bootstrap and JavaScript, delivers a responsive design, ensuring compatibility across various devices. The shopping cart functionality allows users to add multiple items and review their selections before proceeding with checkout, enhancing the overall user experience. The order management system records transactions and provides tracking capabilities, ensuring that users can monitor their purchase status. The admin panel is equipped with features that allow administrators to add, update, and remove products, track user activities, and oversee the overall functionality of the system. Security features such as encrypted password storage and secure session handling are implemented to safeguard user information. The project is designed to be scalable, allowing for future enhancements such as payment gateway integration, AI-powered product recommendations, personalized user dashboards, and an automated order tracking system. By combining a robust backend architecture with an interactive and user-friendly frontend, the Online Shopping Mart offers a reliable and efficient solution for both customers and administrators, streamlining the online shopping process and enhancing the overall e-commerce experience.

# CHAPTER 1

## INTRODUCTION

### 1.1. Identification Of Client/ Need/ Relevant Contemporary Issue

#### 1. Overview

The Online Shopping Mart is a web-based e-commerce platform that enables users to browse, select, and purchase products seamlessly. Designed using Java 8+, JSP, Servlets, Apache Maven, HTML, CSS, JavaScript, and Bootstrap, the platform is powered by Apache Tomcat for hosting and MySQL for data management via JDBC. The system provides two primary user roles: customers and administrators, ensuring a structured shopping experience. Customers can explore products, add items to their cart, and complete purchases, while administrators manage inventory, orders, and user accounts. The project incorporates secure authentication, session management, and encrypted password storage to ensure data security. Its responsive design, built using Bootstrap, ensures compatibility across various devices. Future enhancements, such as payment gateway integration and AI-driven recommendations, can be implemented for scalability. The Online Shopping Mart delivers an efficient, user-friendly, and secure shopping experience, making online transactions seamless and hassle-free.

#### 2. Need

With the rapid growth of e-commerce, traditional shopping methods are being replaced by digital platforms that offer convenience, efficiency, and a personalized shopping experience. The Online Shopping Mart addresses the increasing demand for an easy-to-use and accessible online marketplace where users can browse, compare, and purchase products from the comfort of their homes. Businesses also require automated inventory management, secure transactions, and an effective order processing system to streamline operations. This project fulfills these needs by providing a secure, scalable, and user-friendly platform with features such as real-time product availability, shopping cart functionality, and seamless order tracking. Additionally, the system enhances the customer experience through personalized recommendations, efficient search options, and responsive design, ensuring accessibility across multiple devices. By automating the shopping process, the Online Shopping Mart reduces manual efforts, minimizes errors, and boosts overall business productivity.

#### 3. Relevant Contemporary Issue

- **Cybersecurity Threats** – Online shopping platforms face risks like hacking, phishing, and data breaches. Implementing strong encryption and multi-factor authentication is essential for security.

- **Payment Fraud** – Fraudulent transactions, stolen credit card usage, and refund scams are major concerns. Secure payment gateways and fraud detection systems help minimize risks.
- **Privacy Concerns** – Users worry about how their personal data is collected and shared. Adhering to data protection laws like GDPR ensures transparency and trust.
- **Logistics and Delivery Delays** – Supply chain disruptions and late deliveries affect customer satisfaction. Optimizing inventory and working with reliable logistics partners can help.
- **Fake Reviews and Product Scams** – Misleading reviews and counterfeit goods impact trust. AI-based moderation and strict seller verification improve reliability.
- **Return and Refund Issues** – Lengthy refund processes and complex return policies frustrate customers. Clear return policies and responsive customer support enhance trust.
- **Customer Trust and Brand Loyalty** – Scams and poor customer service reduce trust. Transparent policies, secure payments, and reliable support build long-term customer relationships.

## 1.2. Identification Of Problem

With the increasing reliance on online shopping, several challenges have emerged that affect both consumers and businesses. Customers often face issues such as fraudulent transactions, data security risks, delayed deliveries, misleading product descriptions, and poor customer support, leading to a lack of trust in e-commerce platforms. Payment fraud, hacking attempts, and unauthorized access to sensitive user information further increase security concerns. Additionally, businesses struggle with inventory management, order tracking, fraudulent returns, and handling large volumes of customer data, making operations inefficient. The lack of personalized recommendations, accessibility for all users, and transparency in return policies also impacts user experience and satisfaction. Addressing these challenges requires an efficient, secure, and scalable e-commerce system that ensures smooth transactions, robust data protection, seamless order processing, and an enhanced shopping experience for users.

## 1.3. Identification Of Task

- User Registration and Authentication** – Implement a secure system where users can sign up, log in, and manage their accounts, ensuring authentication and role-based access for customers and administrators.
- Product Management** – Allow administrators to add, edit, update, or remove products, ensuring accurate product listings with details like price, description, and images.



- c) **Shopping Cart Functionality** – Enable users to add multiple products to their cart, update quantities, and remove items before proceeding to checkout.
- d) **Order Processing and Tracking** – Develop a system to place orders, confirm payments, generate invoices, and track delivery status for customer convenience.
- e) **Secure Payment Gateway Integration** – Implement safe online transactions using credit/debit cards, UPI, or wallets with encryption and fraud detection mechanisms.
- f) **Inventory Management** – Maintain real-time stock tracking to prevent overselling and notify administrators when product stock is low.
- g) **Return and Refund Handling** – Create a structured return policy where users can request returns, track refund status, and get their money back smoothly.
- h) **User Dashboard** – Provide personalized dashboards where customers can view order history, save products (wish lists), and receive recommendations based on browsing behavior.

## 1.4. Timeline

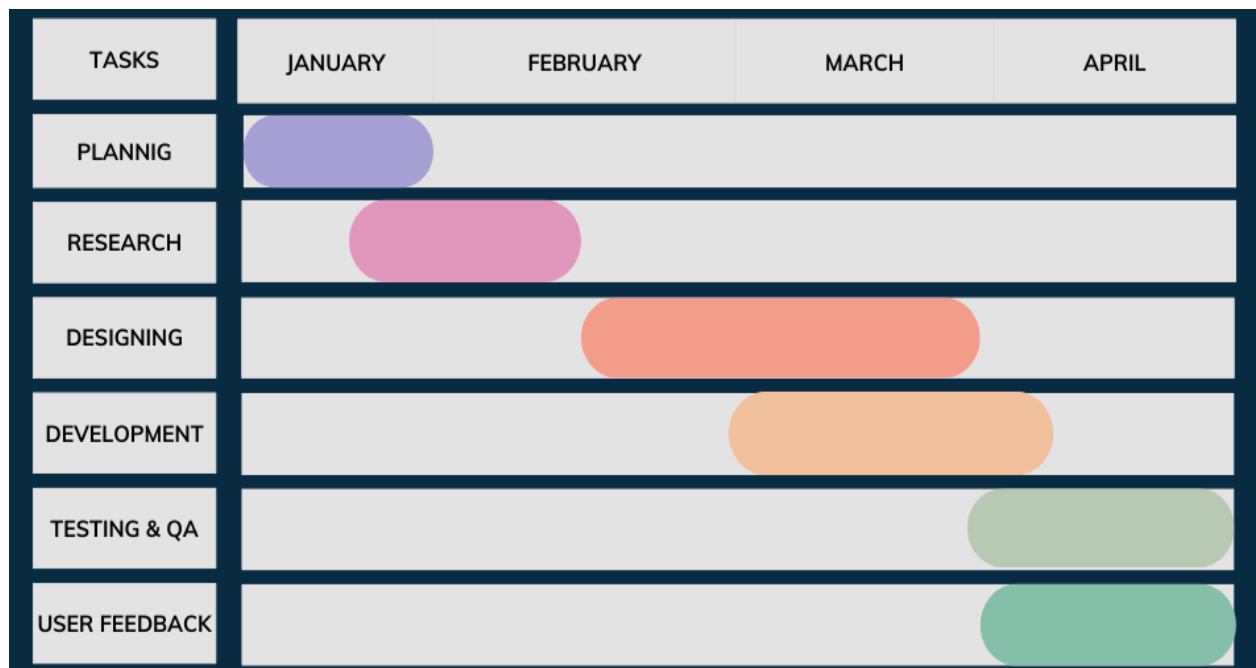


Fig 1.1 Gantt Chart

## 1.5. Organization of the Report

**Chapter 1 Introduction:** This chapter introduces the project and describes the problem statement discussed earlier in the report.

**Chapter 2 Literature Review/Background Study:** This chapter presents review for various research papers which help us to understand the problem in a better way. It also defines what has been done to already solve the problem and what can be further done.

**Chapter 3 Design Flow/ Process:** This chapter presents the need and significance of the proposed work based on literature review. Proposed objectives and methodology are explained. This presents the relevance of the problem. It also represents logical and schematic plan to resolve the research problem.

**Chapter 4 Result Analysis and Validation:** This chapter explains various performance parameters used in implementation. Experimental results are shown in this chapter. It explains the meaning of the results and why they matter.

**Chapter 5 Conclusion and future scope:** This chapter concludes the results and explain the best method to perform this research to get the best results and define the future scope of study that explains the extent to which the research area will be explored in the work.

## CHAPTER 2

### DESIGN FLOW/PROCESS

#### 2.1. Evaluation & Selection Of Specification/Features

- a) **User Authentication & Role Management** – A secure login and registration system where customers and administrators can access the platform. Role-based access ensures that only admins can manage products, orders, and users.
- b) **Product Catalog Management** – Admins can add, update, or remove products with detailed descriptions, images, prices, and categories to maintain an organized catalog.
- c) **Shopping Cart & Wishlist** – Users can add products to their shopping cart for immediate purchase or save them to a Wishlist for future consideration, enhancing user experience.
- d) **Order Processing & Invoice Generation** – A structured checkout system where users can confirm orders, receive invoices, and view payment details, ensuring a smooth purchasing process.
- e) **Payment Gateway Integration** – Secure payment options like credit/debit cards, UPI, net banking, and digital wallets ensure safe transactions. Fraud detection mechanisms enhance security.
- f) **Inventory & Stock Management** – Automatic stock updates prevent overselling and notify administrators when product quantities are low, ensuring smooth supply chain management.
- g) **Search & Filtering Options** – Advanced search functionality allows users to quickly find products using filters like category, price range, brand, and customer ratings.
- h) **Order Tracking & Notifications** – Users receive real-time updates on their order status via email, SMS, or in-app notifications, allowing them to track shipments easily.
- i) **Return & Refund System** – A user-friendly return and refund mechanism where customers can request returns, check return status, and receive refunds efficiently.
- j) **Security Measures** – Implementation of security protocols like SSL encryption, CAPTCHA verification, secure password storage, and protection against SQL injection ensures safe user interactions.

#### 2.2. Design Constraints

- a) **Technology Stack Limitation** – The project is built using Java 8+, JSP, Servlets, Apache Tomcat, and MySQL, which restricts the use of more advanced frameworks like Spring Boot or Hibernate that could simplify development and improve scalability.

- b) **Performance Constraints** – Since multiple users will access the platform simultaneously, it must be optimized for fast product searches, smooth order processing, and quick payment transactions. Slow response times can negatively impact user experience.
- c) **Security Measures** – Online shopping platforms are prone to cyberattacks, SQL injection, and data breaches. Implementing SSL encryption, CAPTCHA verification, and proper session handling is crucial to protect user data.
- d) **Scalability Issues** – As the number of users and products grows, the system must efficiently handle increased database queries, user requests, and transactions. Optimizations like database indexing and caching are needed to prevent slowdowns.
- e) **Database Storage Limitations** – The system will store product details, user information, orders, and transaction records. Proper database design, indexing, and optimization are necessary to prevent excessive storage consumption and slow queries.
- f) **Network Dependency** – A stable internet connection is essential for seamless operations, especially for real-time order tracking, payment processing, and inventory updates. Poor network conditions could cause delays in transactions.
- g) **User Interface Constraints** – The UI must be simple, clean, and intuitive to ensure ease of use. Too many complex features or cluttered layouts may confuse users and impact the shopping experience.
- h) **Payment Gateway Integration** – Payment gateways must be secure, reliable, and legally compliant. Integrating third-party payment processors (like PayPal, Razorpay, or Stripe) may involve extra transaction fees, API limitations, and compliance requirements.

### 2.3. Analysis Of Features and Finalization Subject to Constraints

- a) **User Authentication & Role Management** – Secure login and role-based access for customers and admins are finalized, ensuring data security through encryption and session management.
- b) **Product Catalog Management** – Essential for an e-commerce platform, this feature allows admins to add, update, and delete products while ensuring efficient database storage and retrieval.
- c) **Shopping Cart & Wishlist** – Included to enhance user experience, but optimized to prevent excessive session storage that may slow down performance.
- d) **Order Processing & Invoice Generation** – Finalized to enable seamless checkout and automated invoice creation while ensuring transactions remain secure and efficient.

- e) **Payment Gateway Integration** – Implementing a secure and legally compliant payment gateway with encryption is finalized, but high-cost payment processors may be avoided due to budget constraints.
- f) **Inventory & Stock Management** – Necessary for smooth business operations, but advanced real-time stock updates will be optimized to reduce server load.
- g) **Search & Filtering Options** – Advanced search and filters are finalized to improve product discovery, but complex AI-based recommendations may be postponed due to computational limits.
- h) **Order Tracking & Notifications** – Real-time order tracking via email/SMS is finalized, but integration with third-party logistics APIs will depend on feasibility.
- i) **Return & Refund System** – Finalized with structured return policies and automated refund tracking, but instant refunds might be limited due to financial constraints.
- j) **Security Measures** – SSL encryption, CAPTCHA, and SQL injection protection are finalized, but advanced security features like multi-factor authentication (MFA) may be considered in future versions.

## 2.4. Design Flow

### a) User Registration & Authentication

- New users register by providing essential details such as name, email, phone number, and password.
- Login is secured with encrypted passwords and session management.
- Role-based access is implemented (Customer / Admin) to define permissions.
- Admin accounts are verified separately, ensuring restricted access to management features.

### b) Product Browsing & Search

- Users can browse product categories, view featured items, and filter products based on price, brand, ratings, or availability.
- A search bar enables keyword-based product discovery.
- Each product page displays detailed descriptions, specifications, images, and customer reviews.

### c) Shopping Cart & Wishlist

- Users can add products to the shopping cart for immediate purchase.
- A Wishlist feature allows users to save items for future consideration.
- The cart dynamically updates product quantities, subtotal, discounts, and total cost.

### d) Checkout & Payment Processing

- Users proceed to checkout, where they enter shipping details and review the order summary.
- Multiple payment options (Credit/Debit Cards, UPI, Net Banking, Wallets) are provided via a secure payment gateway.
- The system verifies the payment and generates an invoice, which is emailed to the customer.
- Successful orders are added to the order history, and the admin is notified.

**e) Order Processing & Inventory Management**

- The system updates product inventory in real-time to prevent overselling.
- Admins monitor and manage orders, stock levels, and supplier restocking.
- If an item is out of stock, users are notified, and an option to receive back-in-stock alerts is provided.

**f) Order Tracking & Notifications**

- Users receive notifications via email/SMS at different stages (Order Confirmed, Shipped, Out for Delivery, Delivered).
- Customers can track the real-time status of their orders in the My Orders section.

**g) Return & Refund Process**

- Users can request a return or refund within a specified period.
- The admin verifies the request and processes refunds or replacements accordingly.
- Refunds are initiated through the original payment method or store credits.

**h) Security & Compliance**

- SSL encryption, CAPTCHA, and secure authentication methods ensure data protection.
- The system follows legal e-commerce regulations, including GDPR and IT Act compliance for user data privacy.

## **2.5. Design Selection**

**a) Architectural Design Selection:** The platform follows the MVC architecture, ensuring a structured separation between data (JDBC + MySQL), business logic (Java Servlets & JSP), and user interface (HTML, CSS, JavaScript, Bootstrap). It runs on Apache Tomcat, providing a reliable hosting environment.

**b) Technology Stack Selection:** The frontend uses Bootstrap for responsiveness, while the backend is powered by Java Servlets & JSP. MySQL via JDBC handles data storage, and Apache Maven manages dependencies in Eclipse EE for efficient development.

- c) **User Interface (UI) & User Experience (UX) Selection:** A responsive, user-friendly UI ensures smooth navigation, with category filters, search, and streamlined checkout for an enhanced shopping experience.
- d) **Security Measures Selection:** Implements SSL encryption, CAPTCHA verification, SQL injection prevention (parameterized queries), and secure session management to protect user data and transactions.
- e) **Performance Optimization:** Uses database indexing, caching, and asynchronous operations to improve search speed, reduce server load, and enhance response times for a seamless shopping experience.

## 2.6. Implementation Plan/Methodology

### Step 1: Requirement Analysis & Planning

- Identify and analyze the core features required for the e-commerce platform, such as user authentication, product management, shopping cart, order processing, and payment integration.
- Conduct a feasibility study to evaluate the project's scope, technical requirements, and potential challenges.
- Define the project roadmap, setting timelines, milestones, and resource allocation to ensure smooth execution.
- Finalize the technology stack, including Java Servlets, JSP, MySQL, Apache Tomcat, HTML, CSS, JavaScript, and Bootstrap.

### Step 2: System Architecture & Database Design

- Design the system architecture using the Model-View-Controller (MVC) pattern, ensuring a clear separation of concerns between data handling, business logic, and user interface.
- Create the database schema using MySQL, defining tables for users, products, orders, payments, and reviews.
- Establish JDBC connectivity for seamless communication between the database and backend.
- Implement data integrity constraints and security measures to prevent SQL injection and unauthorized access.

### Step 3: Backend Development

- Develop the backend logic using Java Servlets and JSP, implementing core functionalities such as user authentication, product listing, order processing, and payment handling.
- Use session management techniques to maintain user login states and prevent unauthorized access.
- Implement business logic for calculating prices, applying discounts, and generating order invoices.

- Secure the system with input validation, parameterized queries, and exception handling to prevent common vulnerabilities.

#### **Step 4: Frontend Development**

- Design a responsive and user-friendly interface using HTML, CSS, JavaScript, and Bootstrap.
- Develop key pages, including homepage, product catalog, product details, shopping cart, and checkout pages.
- Use AJAX for dynamic content loading to improve the user experience and reduce page reloads.
- Ensure cross-browser compatibility and mobile responsiveness, making the platform accessible on different devices.

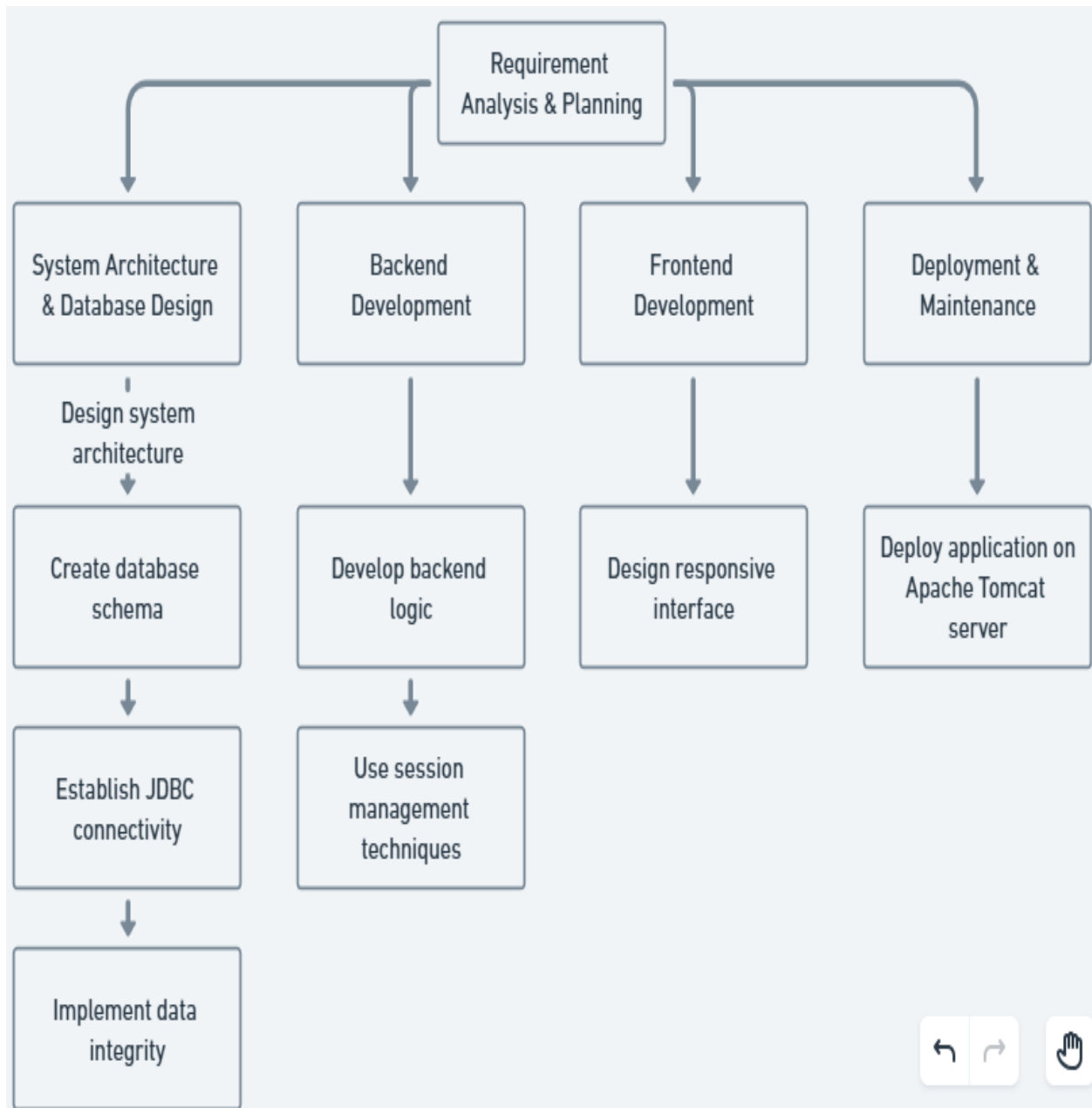
#### **Step 5: Integration & Testing**

- Integrate frontend and backend components, ensuring smooth communication between user interactions and database operations.
- Conduct unit testing for individual modules, verifying functionality and identifying bugs.
- Perform functional testing to check if features like login, checkout, and order processing work as expected.
- Implement security testing to identify vulnerabilities such as SQL injection, session hijacking, and unauthorized access.
- Conduct performance testing to ensure the platform can handle multiple users simultaneously without lag.

#### **Step 6: Deployment & Maintenance**

- Deploy the application on an Apache Tomcat server, making it accessible to users.
- Perform real-time monitoring to detect any issues and ensure smooth system operations.
- Implement a regular backup strategy to protect critical data and prevent data loss.
- Release updates and patches for bug fixes, security enhancements, and feature improvements based on user feedback.





**Fig 1.2. Flow Chart**

## **CHAPTER 3**

### **RESULT ANALYSIS AND VALIDATION**

#### **3.1. Implementation Of the Solution**

The Online Shopping Mart is implemented in a phased manner, ensuring structured development, integration, testing, and deployment. Each module is designed to provide efficiency, scalability, security, and a seamless user experience. The implementation follows the Model-View-Controller (MVC) architecture, ensuring clear separation between data handling, business logic, and presentation.

##### **1. Backend Development**

- The backend is developed using Java Servlets and JSP, responsible for handling user authentication, product management, order processing, and payment transactions.
- Session management ensures that user sessions remain active while preventing unauthorized access.
- JDBC is used to connect with MySQL, ensuring efficient data retrieval and storage. Queries are optimized to improve performance.
- The backend ensures that user requests are processed securely and efficiently, ensuring real-time responses.

##### **2. Frontend Development**

- The user interface is designed with HTML, CSS, JavaScript, and Bootstrap, ensuring a responsive and visually appealing platform.
- The homepage, product catalog, shopping cart, and checkout pages are designed for an intuitive shopping experience.
- The UI/UX is optimized with easy navigation, category filters, product search, and sorting options to help users find products efficiently.
- The design ensures mobile compatibility, making the platform accessible across desktops, tablets, and smartphones.

##### **3. Database Integration & Management**

- The system uses MySQL as the database, storing user information, product details, order history, and payment transactions.
- JDBC is used for database connectivity, allowing smooth interaction between the backend and database.
- Database indexing and optimized queries improve data retrieval speeds for a faster shopping experience.

##### **4. Security Implementation**

- SSL encryption is applied to secure all communications between the user and the server.
- CAPTCHA verification is integrated into login and payment processes to prevent bot attacks and unauthorized access.

- SQL injection prevention is ensured by using parameterized queries, protecting the database from malicious attacks.
- Session management prevents unauthorized access, ensuring users are securely logged in without the risk of session hijacking.

## 5. Payment & Order Processing

- Payment integration allows users to complete transactions using credit/debit cards, net banking, and digital wallets.
- The system validates transactions securely, ensuring encrypted data transmission to payment gateways.
- Order tracking functionality enables users to monitor their purchases in real-time.
- Automated email and SMS notifications keep users updated on their order status.

## 6. Deployment & Maintenance

- The application is deployed on an Apache Tomcat server, ensuring compatibility with Java-based web applications.
- Continuous monitoring is implemented to detect issues and resolve them promptly.
- Regular performance testing ensures smooth operation even under heavy user load.
- System updates and patches are released to fix bugs, enhance security, and introduce new features.

## 3.2. Outcomes

The screenshot shows the 'Registration Form' for 'Ellison Electronics'. The form is titled 'Registration Form' and includes a success message 'User Registered Successfully!'. The fields are: Name (Jiya), Email (jyasa2003@gmail.com), Address (135, New Dashmesh Nagar, Rama Mandi), Mobile (08847250415), Pin Code (144007), Password, and Confirm Password. There are 'Reset' and 'Register' buttons at the bottom.

Fig 1.3. Registration Page

The screenshot shows the 'Login Form' for 'Ellison Electronics'. The form is titled 'Login Form' and includes fields for Username (jyasa2003@gmail.com) and Password. There is a 'Login' button at the bottom. Below the password field, there is a 'Login As' dropdown menu set to 'CUSTOMER'.

Fig 1.4. Login Page

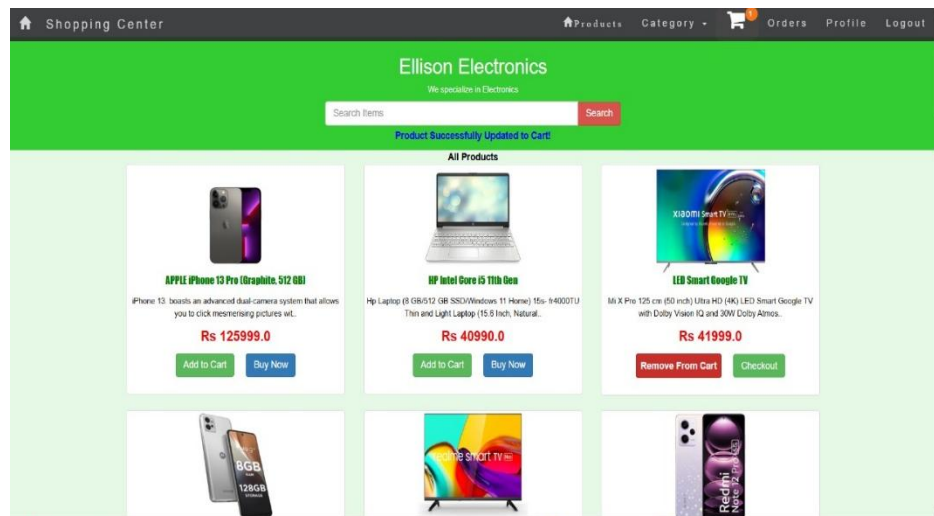


Fig 1.5. Front Page

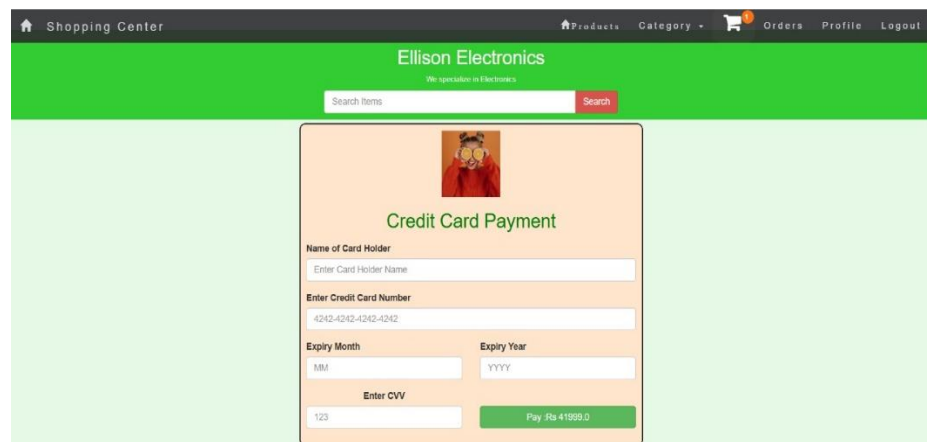


Fig 1.6. Payment Gateway Page

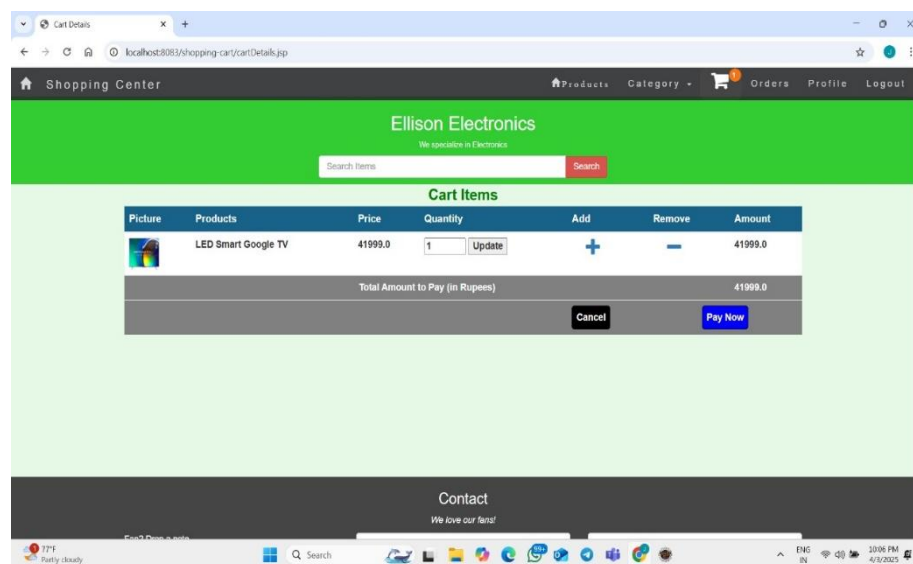


Fig 1.7. Add to cart Page

## CHAPTER 4

### CONCLUSION AND FUTURE WORK

#### 4.1. Conclusion

The Online Shopping Mart successfully integrates modern e-commerce functionalities with a robust, scalable, and user-friendly architecture. Built on the Model-View-Controller (MVC) framework, the system ensures efficient management of data, business logic, and user interactions, making it easy to maintain and expand in the future. The use of Java Servlets and JSP for backend processing, coupled with JDBC and MySQL for database management, enables secure and efficient transaction handling, product management, and user authentication. The frontend, designed using HTML, CSS, JavaScript, and Bootstrap, ensures a responsive and interactive user experience across multiple devices. To maintain high standards of security and data integrity, the system implements SSL encryption, CAPTCHA verification, session management, and SQL injection prevention. These measures protect user data, prevent unauthorized access, and ensure safe financial transactions. Payment integration with multiple gateways allows for seamless order processing, while real-time order tracking and automated notifications enhance user engagement and satisfaction.

Performance optimization techniques, including database indexing, caching, and asynchronous operations, ensure smooth system functioning, even under high user loads. The Apache Tomcat server provides a stable hosting environment, supporting efficient request handling and scalability. Additionally, continuous monitoring, debugging, and software updates help in maintaining system reliability and ensuring the platform remains up-to-date with evolving business and technological needs. Overall, the Online Shopping Mart delivers a comprehensive e-commerce solution, offering a secure, efficient, and user-centric shopping experience. With its scalable architecture, advanced security measures, and optimized performance, the platform is well-suited for future enhancements and business growth. The implementation of modern web technologies ensures that it remains competitive in the rapidly evolving e-commerce industry, providing customers with a smooth, secure, and engaging shopping experience.

#### 4.2. Future Scope

- a) **Mobile Application Development** – Expanding the platform by developing a **dedicated mobile application** for Android and iOS to enhance accessibility and user experience.
- b) **AI-Based Recommendation System** – Implementing machine learning algorithms to provide personalized product recommendations based on user preferences and browsing history.
- c) **Voice Search Integration** – Enhancing the search functionality by integrating voice recognition, allowing users to search for products through voice commands.

- d) **Multi-Vendor Marketplace** – Expanding the platform to support multiple vendors, enabling third-party sellers to list their products and manage orders independently.
- e) **Advanced Security Enhancements** – Implementing biometric authentication, two-factor authentication (2FA), and enhanced fraud detection mechanisms to improve security.
- f) **Augmented Reality (AR) Shopping** – Integrating AR technology to allow users to virtually try out products before purchasing, improving customer satisfaction.
- g) **Automated Chatbots & Customer Support** – Deploying AI-powered chatbots to assist users with product inquiries, order tracking, and issue resolution.
- h) **Subscription-Based Services** – Introducing a membership or subscription model for exclusive deals, discounts, and faster deliveries for premium users.
- i) **Blockchain-Based Transactions** – Exploring the use of blockchain technology for secure and transparent transactions, ensuring enhanced data integrity.
- j) **Global Expansion & Multi-Language Support** – Scaling the platform to serve international markets by adding multi-language support and localized payment options.

## REFERENCES

- [1] Design Patterns: Elements of Reusable Object-Oriented Software – Gamma, Helm, Johnson, Vlissides
- [2] Core Servlets and JavaServer Pages (JSP) – Marty Hall
- [3] An Introduction to Database Systems – C. J. Date
- [4] Security and Privacy in E-Commerce Systems – Hassan, Almogren (IEEE Access)
- [5] Patterns of Enterprise Application Architecture – Martin Fowler
- [6] User Experience in E-Commerce Platforms: Trends and Innovations – Kim, Kim (ACM Transactions on the Web)
- [7] Fundamentals of Database Systems – Elmasri, Navathe
- [8] Computer Organization and Design: The Hardware/Software Interface – Patterson, Hennessy
- [9] E-commerce Personalization Using Machine Learning Techniques – Nguyen, Huynh (IEEE Transactions)
- [10] SSL and TLS: Designing and Building Secure Systems – Rescorla
- [11] Performance Evaluation of Web Applications using Apache Tomcat Server – Singh, Sharma (Springer)
- [12] Best Practices for Securing E-commerce Websites – Kaspersky Lab
- [13] Java EE 8 Documentation – Oracle Corporation
- [14] Bootstrap 5 Documentation – [getbootstrap.com](https://getbootstrap.com)
- [15] JavaScript and Web Technologies Guide – Mozilla Developer Network (MDN)
- [16] **Mozilla Developer Network (MDN).** (2023). *JavaScript and Web Technologies Guide*. <https://developer.mozilla.org>