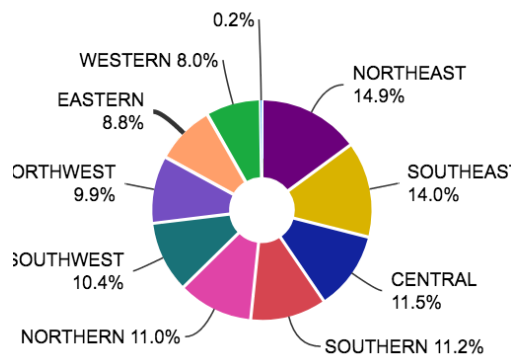
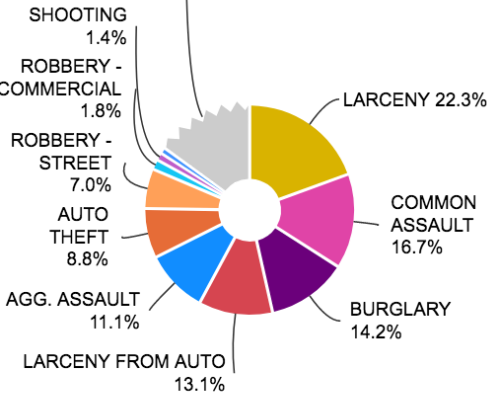


BPD Part 1 Victim Based Crime

Count of Total Incidents by District



Total Incidents by Type



Crimedate
10/30/1963 9/5/2020

313.62K

Total Incidents

- District**

 - ☐ (Blank)
 - ☐ CENTRAL
 - ☐ EASTERN
 - ☐ NORTHEAST
 - ☐ NORTHERN
 - ☐ NORTHWEST
 - ☐ SOUTHEAST
 - ☐ SOUTHERN
- Neighborhood**

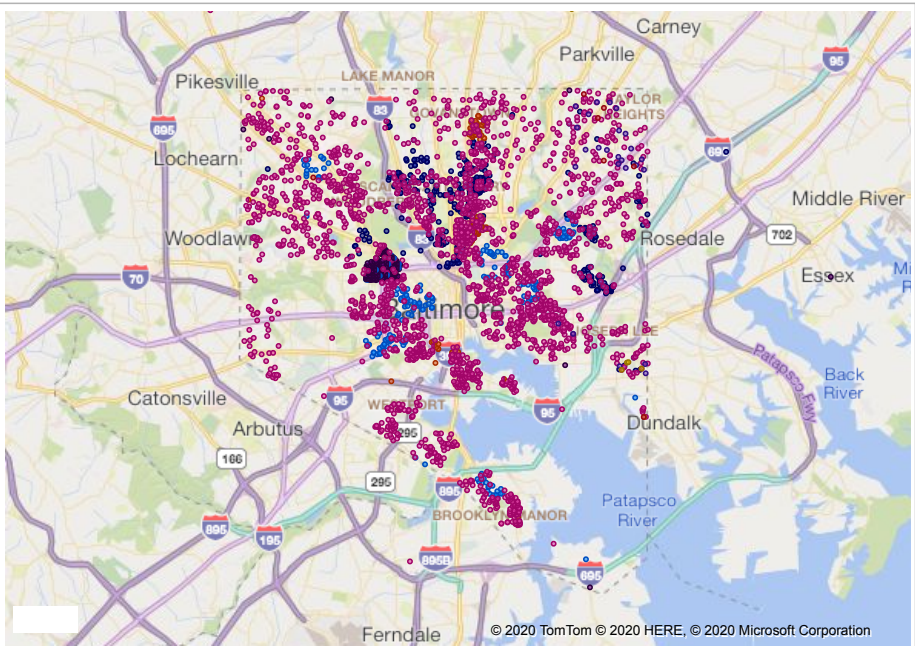
 - ☐ Select all
 - ☐ (Blank)
 - ☐ ABELL
 - ☐ ALLENDALE
 - ☐ ARCADIA
 - ☐ ARLINGTON
 - ☐ ARMISTEAD GARDE...
 - ☐ ASHBURTON
- Weapon**

 - ☐ Select all
 - ☐ FIRE
 - ☐ FIREARM
 - ☐ HANDS
 - ☐ KNIFE
 - ☐ NA
 - ☐ OTHER
- Description**

 - ☐ Select all
 - ☐ AGG. ASSAULT
 - ☐ ARSON
 - ☐ AUTO THEFT
 - ☐ BURGLARY
 - ☐ COMMON ASSAULT
 - ☐ HOMICIDE
 - ☐ LARCENY

To Visit Open Baltimore [Click Here](#)

Reset



Description	● AGG. ASS...	● AUTO T...	● BURGLARY	● COMMO...	● LARCENY	● LARCENY F...	
Crimecode	Year	Month	Description	District	Premise	VRI_Name	
9S	2014	January	SHOOTING	CENTRAL	COMMON BUSINESS		f
9S	2014	January	SHOOTING	CENTRAL	STREET		f
9S	2014	January	SHOOTING	CENTRAL	STREET	Central	f
9S	2014	January	SHOOTING	EASTERN			f
9S	2014	January	SHOOTING	EASTERN	STREET		f
9S	2014	January	SHOOTING	NORTHEAST			f
9S	2014	January	SHOOTING	NORTHEAST	PARKING LOT		f