













1. Please indicate your affiliation, if any, with Radford University:

		Response Percent	Response Count
Undergraduate Student		51.6%	690
Graduate Student		9.0%	120
Staff		9.1%	122
Faculty (AP and T&R)		22.7%	303
No direct affiliation (please specify employer)		7.6%	102
answered question			1,337
skipped question			0




2. Do you feel that a childcare facility should be available near RU campus?

		Response Percent	Response Count
Yes		92.9%	1,242
No		7.9%	105
Other (Comments)			58
answered question			1,337
skipped question			0



3. In which of the following ways (if any) would you be willing to support a childcare initiative in Radford? (Check all that apply)

		Response Percent	Response Count
Volunteer my time		39.6%	530
Provide school supplies for the center		37.0%	495
Monetary donation		15.1%	202
I would not provide support		24.7%	330
Pay tuition		21.7%	290
Other (please specify)			63
answered question			1,337
skipped question			0

4. Do you currently have children under the age of 13? If "Yes", please complete the survey in its entirety.

		Response Percent	Response Count
Yes		22.2%	297
Expecting/Planning/Adopting (Please skip ahead to Question 16)		4.7%	63
No (You do not need to complete the rest of this survey)		73.1%	977
answered question			1,337
skipped question			0



5. Do you find that securing a healthy, positive, educational/developmental childcare is difficult?

		Response Percent	Response Count
Yes		82.4%	338
No		18.0%	74
answered question			410
skipped question			927

6. How many children do you have in the following age categories?

	Response Average	Response Total	Response Count
6 weeks to 12 months	0.60	58	97
12 months to 24 months	0.49	41	83
2 years of age	0.47	37	78
3 years of age	0.56	53	94
4 years of age	0.46	37	80
5 years of age	0.45	36	80
6 years to 12 years of age	1.09	208	190
answered question			332
skipped question			1,005

7. Do you need care for a child with special needs?

		Response Percent	Response Count
No		93.3%	363
Yes		6.7%	26

If yes, what age? 15

answered question	389
skipped question	948



8. What are your current childcare arrangements in each of the following categories?

	Family Member watching child	Childcare center	In-home sitter	Currently home/looking for childcare	Response Count
6 weeks to 12 months	54.2% (32)	18.6% (11)	27.1% (16)	27.1% (16)	59
12 months to 24 months	44.2% (19)	30.2% (13)	30.2% (13)	23.3% (10)	43
2 years of age	29.7% (11)	45.9% (17)	35.1% (13)	27.0% (10)	37
3 years of age	33.3% (18)	57.4% (31)	22.2% (12)	5.6% (3)	54
4 years of age	37.1% (13)	45.7% (16)	20.0% (7)	8.6% (3)	35
5 years of age	45.2% (14)	35.5% (11)	22.6% (7)	16.1% (5)	31
6 years to 12 years of age	58.4% (80)	32.1% (44)	14.6% (20)	8.0% (11)	137
answered question					294
skipped question					1,043

9. How much do you currently pay PER WEEK (Monday thru Friday) for childcare in each age group?

	\$50 or less	\$51-\$100	\$101-\$150	\$151-\$200	\$201-\$300	More than \$300	Response Count
6 weeks to 12 months	42.6% (23)	22.2% (12)	13.0% (7)	9.3% (5)	7.4% (4)	5.6% (3)	54
12 months to 24 months	37.5% (15)	20.0% (8)	25.0% (10)	12.5% (5)	2.5% (1)	2.5% (1)	40
2 years of age	25.7% (9)	37.1% (13)	20.0% (7)	11.4% (4)	8.6% (3)	0.0% (0)	35
3 years of age	25.5% (13)	31.4% (16)	21.6% (11)	13.7% (7)	7.8% (4)	0.0% (0)	51
4 years of age	43.2% (16)	18.9% (7)	18.9% (7)	13.5% (5)	5.4% (2)	0.0% (0)	37
5 years of age	46.4% (13)	35.7% (10)	10.7% (3)	3.6% (1)	3.6% (1)	3.6% (1)	28
6 years to 12 years of age	59.4% (76)	30.5% (39)	8.6% (11)	1.6% (2)	0.0% (0)	0.8% (1)	128
answered question							276
skipped question							1,061




10. Are you currently receiving or would you apply/qualify for a Virginia State Social Services subsidy for your child care services?

		Response Percent	Response Count
Yes		14.4%	51
No		85.6%	303
answered question			354
skipped question			983




11. Approximately how long is your commute (round trip) to your childcare for each child?

	Not applicable	0 to 15 minutes	15 to 30 minutes	30 to 45 minutes	More than 45 minutes	Response Count
6 weeks to 12 months	54.7% (41)	20.0% (15)	12.0% (9)	5.3% (4)	8.0% (6)	75
12 months to 24 months	42.1% (24)	22.8% (13)	22.8% (13)	8.8% (5)	3.5% (2)	57
2 years of age	48.2% (27)	26.8% (15)	16.1% (9)	5.4% (3)	3.6% (2)	56
3 years of age	31.5% (23)	28.8% (21)	28.8% (21)	6.8% (5)	4.1% (3)	73
4 years of age	45.5% (25)	30.9% (17)	12.7% (7)	5.5% (3)	5.5% (3)	55
5 years of age	53.1% (26)	26.5% (13)	12.2% (6)	6.1% (3)	2.0% (1)	49
6 years to 12 years of age	38.4% (58)	38.4% (58)	13.2% (20)	7.3% (11)	2.6% (4)	151
answered question						306
skipped question						1,031





12. If you have more than one child, are your children in separate childcare facilities?

		Response Percent	Response Count
Yes		11.8%	41
No		28.4%	99
N/A		59.8%	208
answered question			348
skipped question			989





13. If you answered "Yes" to question number 12, are you interested in having all of your children in the same facility?

		Response Percent	Response Count
Yes		15.1%	39
No		4.7%	12
N/A		80.6%	208
answered question			258
skipped question			1,079

14. Rate the effect of your current childcare issues on your professional/academic life:

		Response Percent	Response Count
Very stressful		18.6%	63
Stressful		42.9%	145
No impact		28.1%	95
Positive impact		10.4%	35
answered question			338
skipped question			999






15. If a Radford child development center task force initiated an educational childcare program/facility, how likely would you be to change your current childcare to this program (assuming comparable cost?)

		Response Percent	Response Count
Very likely		37.9%	119
Likely		33.1%	104
Unlikely		13.7%	43
Very unlikely		15.3%	48
answered question			314
skipped question			1,023

16. Would you be interested in a full-time educational child development program/facility in Radford (check all that apply)?

	Yes	No	Response Count
6 weeks to 12 months	84.8% (167)	15.2% (30)	197
12 months to 24 months	84.9% (157)	15.1% (28)	185
2 years of age	88.0% (168)	12.0% (23)	191
3 years of age	88.7% (181)	11.3% (23)	204
4 years of age	87.0% (168)	13.0% (25)	193
5 years of age	78.3% (130)	21.7% (36)	166
6 years to 12 years of age	65.3% (143)	34.7% (76)	219
answered question			373
skipped question			964

17. How much would you be willing to pay PER WEEK, PER CHILD for a full time, quality, accredited childcare program in Radford?

		Response Percent	Response Count
\$51-\$100		54.5%	188
\$101-\$150		30.4%	105
\$151-\$200		12.2%	42
\$201-\$300		2.3%	8
More than \$300		0.6%	2
answered question			345
skipped question			992

18. Please include any comments you wish to share.

	Response Count
	201
answered question	201
skipped question	1,136