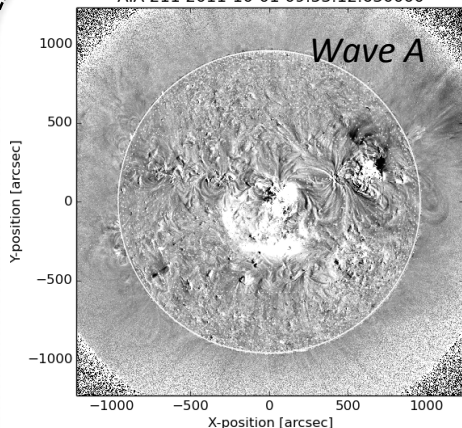


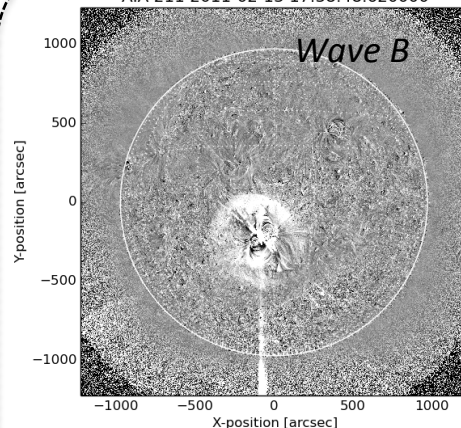
AIA 211 2011-10-01 09:53:12.630000

*Wave A*



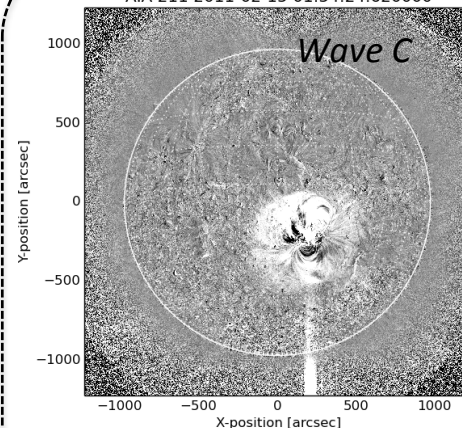
AIA 211 2011-02-13 17:38:48.620000

*Wave B*



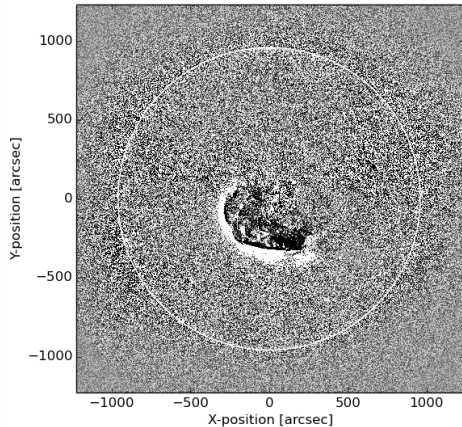
AIA 211 2011-02-15 01:54:24.620000

*Wave C*




*Percentage base  
difference images  
(PBD)*

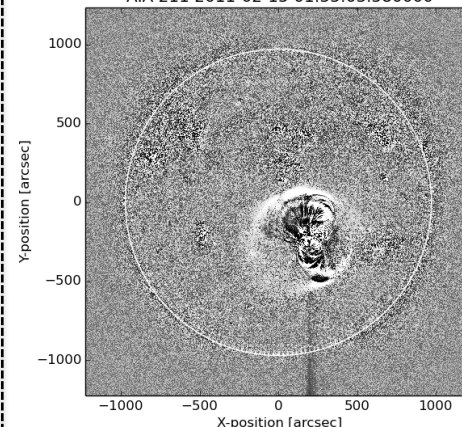
AIA 211 2011-10-01 09:53:36.630000



AIA 211 2011-02-13 17:39:12.620000

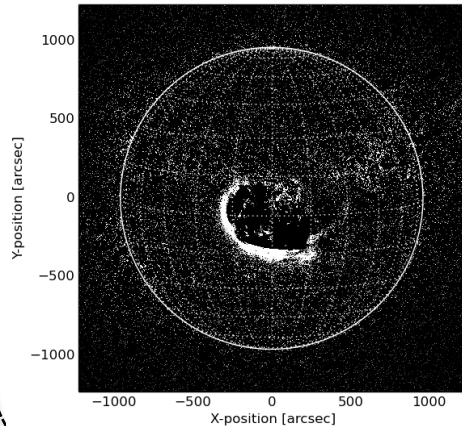


AIA 211 2011-02-15 01:55:03.580000

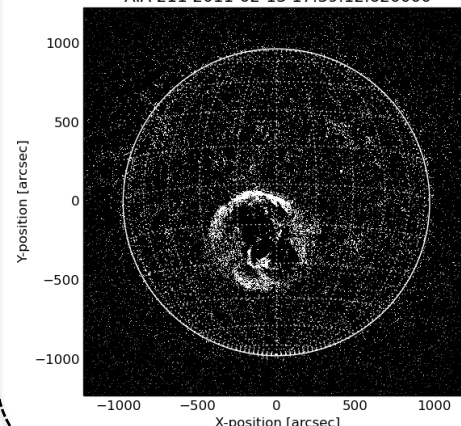


*Running difference  
images  
(RD)*

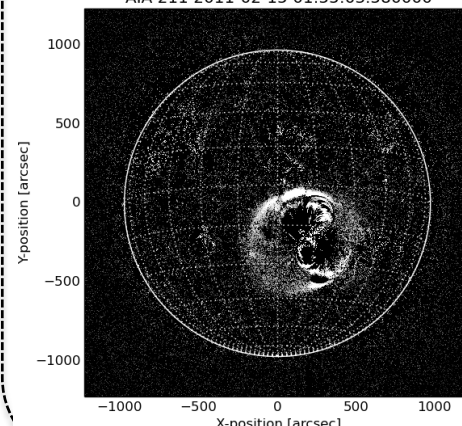
AIA 211 2011-10-01 09:53:36.630000



AIA 211 2011-02-13 17:39:12.620000



AIA 211 2011-02-15 01:55:03.580000



*Running difference  
persistence images  
(RDPI)*