

ECOMMERCE SALES DASHBOARD

Quarter

Qtr 1

Qtr 2

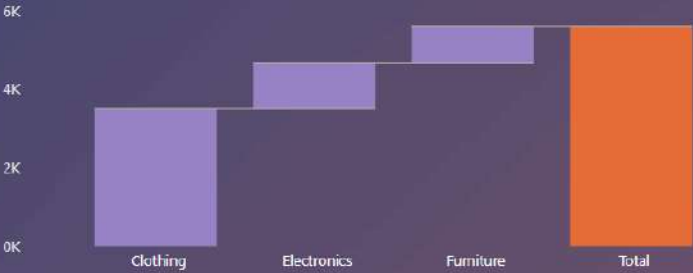
Qtr 3

Qtr 4

State

All

Sum of Quantity by Category



37K

Sum of Profit

438K

Sum of Amount

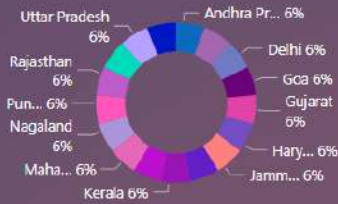
5615

Sum of Quantity

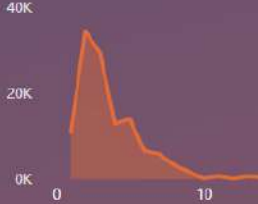
121K

Sum of AOV

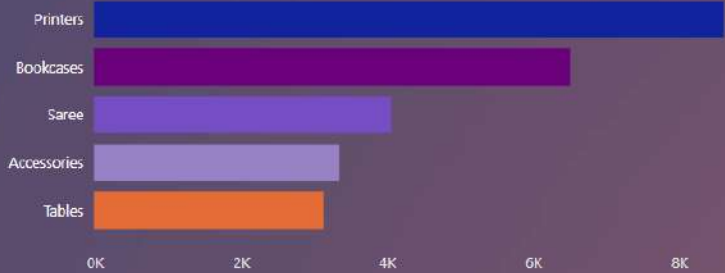
Sum of Quantity by State



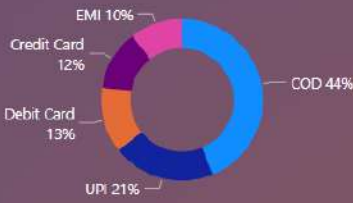
Sum of AOV by Quantity



Sum of Profit by Sub-Category



Sum of Quantity by PaymentMode



Sum of Profit by State

