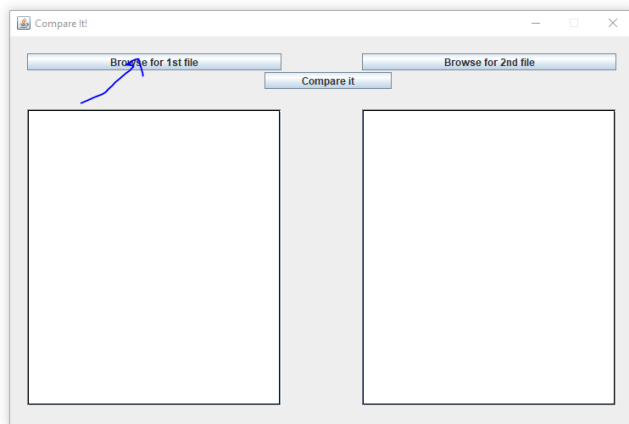


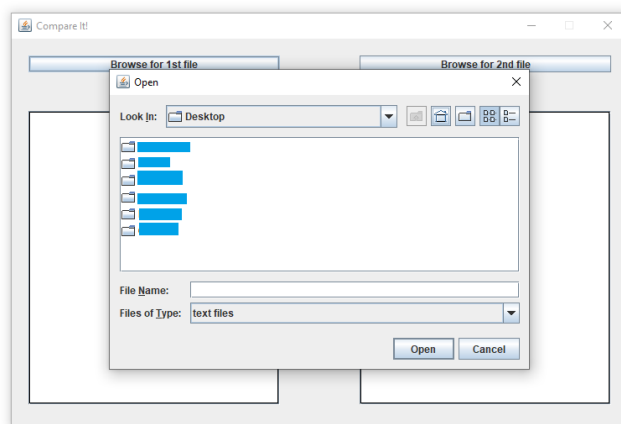
# A Manual for using “Compare It!”

1. Press on the top left button named “Browse for 1<sup>st</sup> file”, as shown in “Picture 1”:



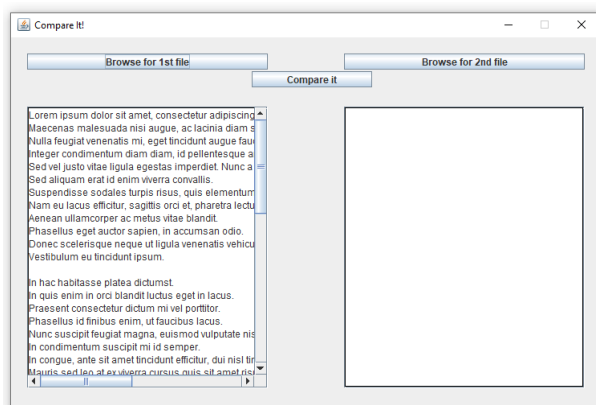
Picture 1

2. A file dialog pops up, like the one shown below:



Picture 2

3. Navigate through your folders and select the wanted text file and click open.  
the program should look like this:



4. Repeat the actions 1-3 for the top right button
5. Press the “Compare it” button