



# Formação Power BI Analyst

Desafio de Projeto da DIO

## Sales Report

Selecione a data

01/09/2013



01/12/2014



118,73 Mi

Total de Vendas

1 Mi

Unidades Vendidas

9,21 Mi

Soma de Discounts

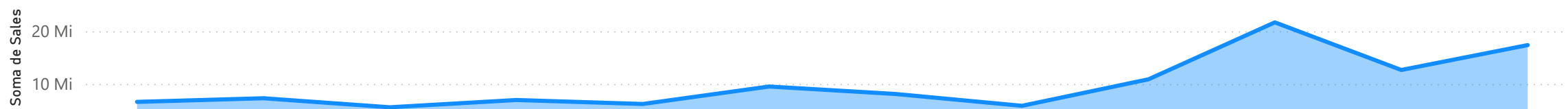
9,21 Mi

Soma de Discounts

101,83 Mi

Soma de COGS

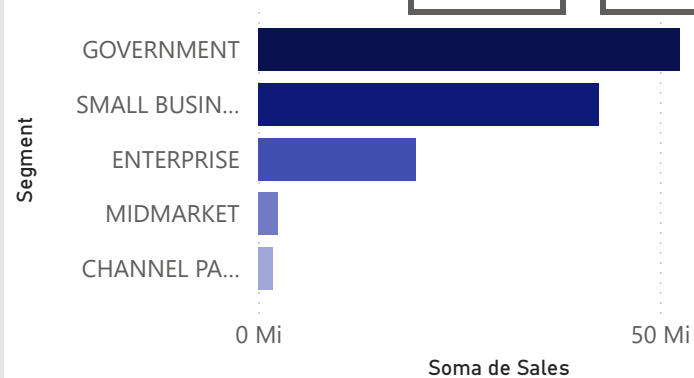
### Soma de Sales por Mês



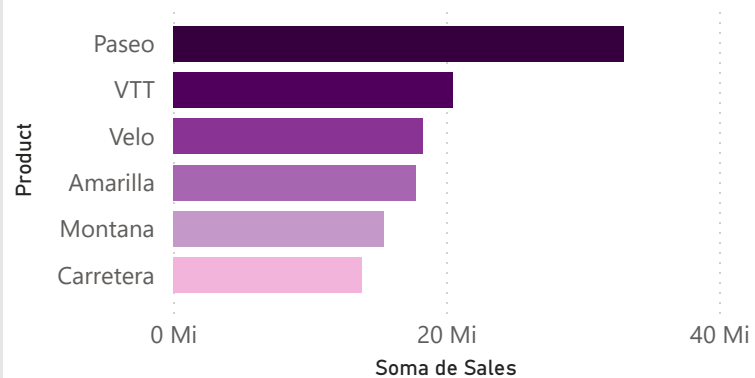
### Sales x Segmento - bar

Bar Chart

Pie Chart



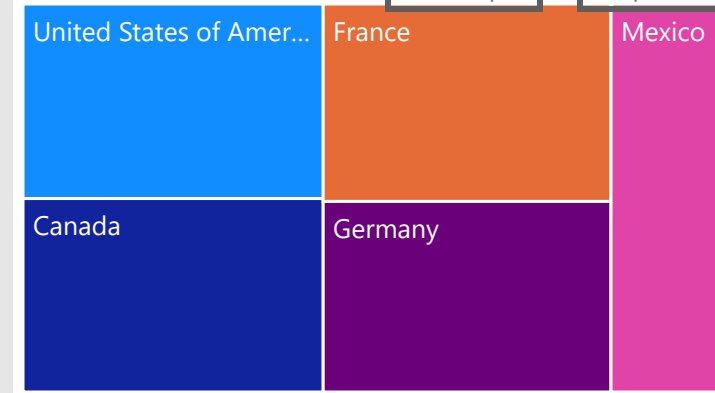
### Sales x Produto



### Sales x Country

Tremap...

Map Chart





## Report de Lucro Detalhado

01/09/2013



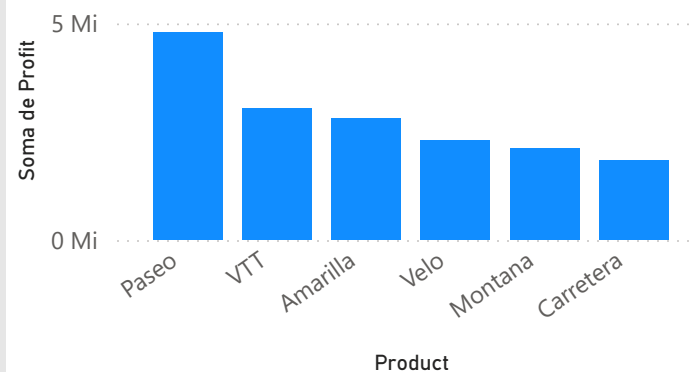
01/12/2014



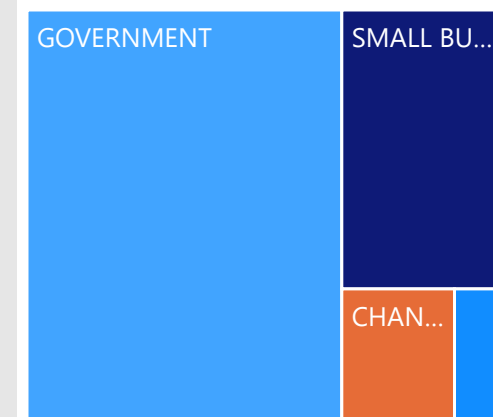
Soma de Profit  
16.893.702,26



### Soma de Profit por Product



### Soma de Profit por Segment



### Soma de Profit por Trimestre

