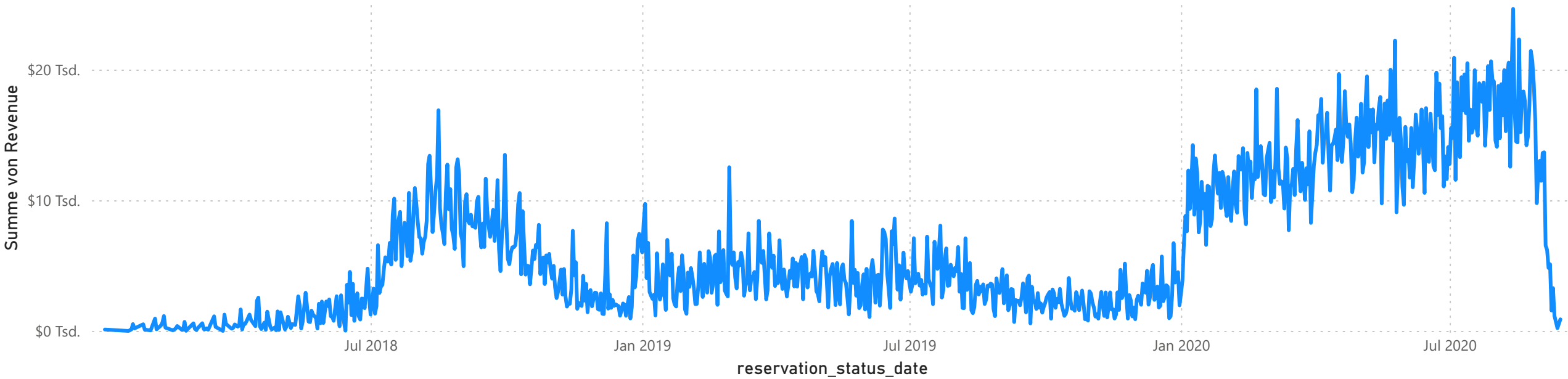


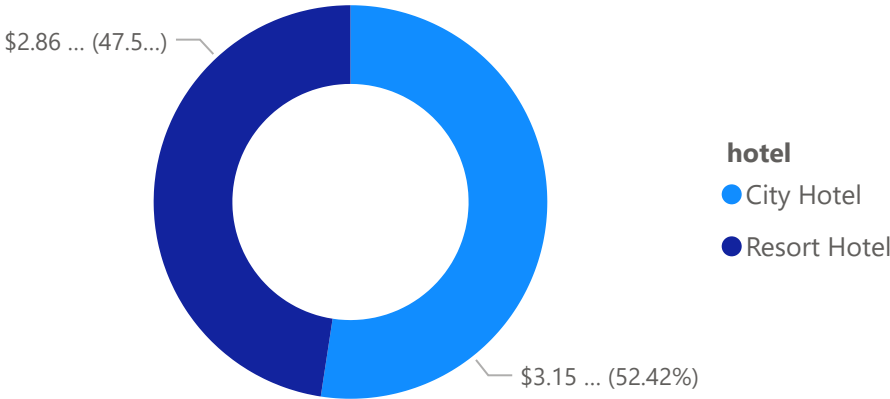


Summe von Revenue nach reservation_status_date



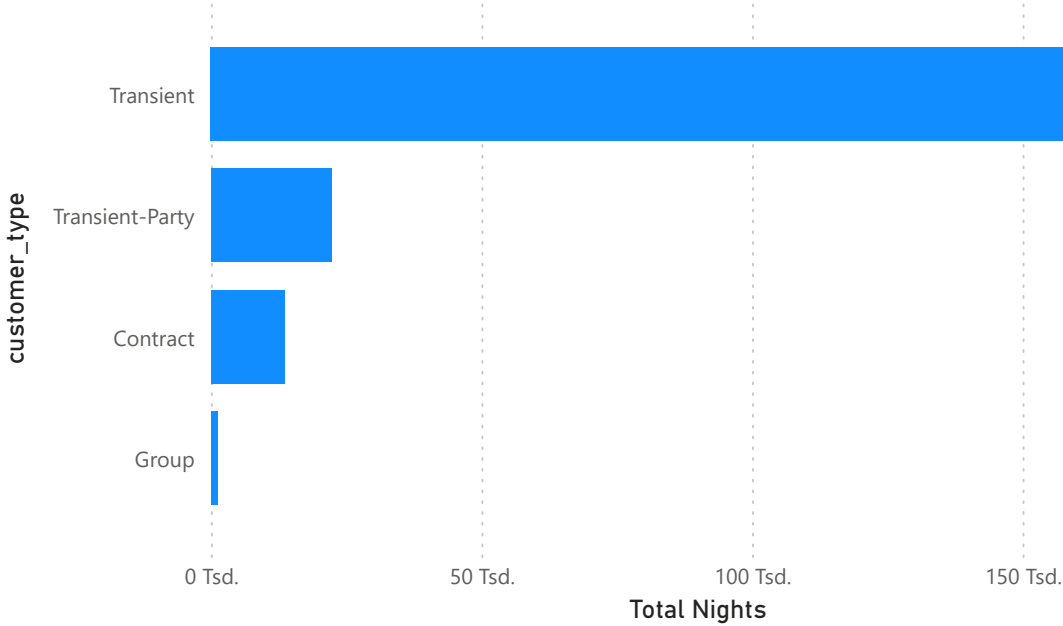
Revenue nach hotel

Jahr	Summe von Revenue	Summe von required_car_parking_spaces	Parking Percentage
2019	\$1,319,154.707499995	48.00	0.11%
City Hotel	\$733,896.2334999966	13.00	0.06%
Resort Hotel	\$585,258.4740000011	35.00	0.18%
2018	\$1,217,500.651500013	1,283.00	2.52%
City Hotel	\$415,643.9600000027	185.00	0.97%
Resort Hotel	\$801,856.6915000015	1,098.00	3.44%
2020	\$3,471,253.689499908	2,207.00	2.05%
City Hotel	\$1,999,547.239499974	525.00	0.88%
Resort Hotel	\$1,471,706.450000005	1,682.00	3.49%
Gesamt	\$6,007,909.048499916	3,538.00	1.76%

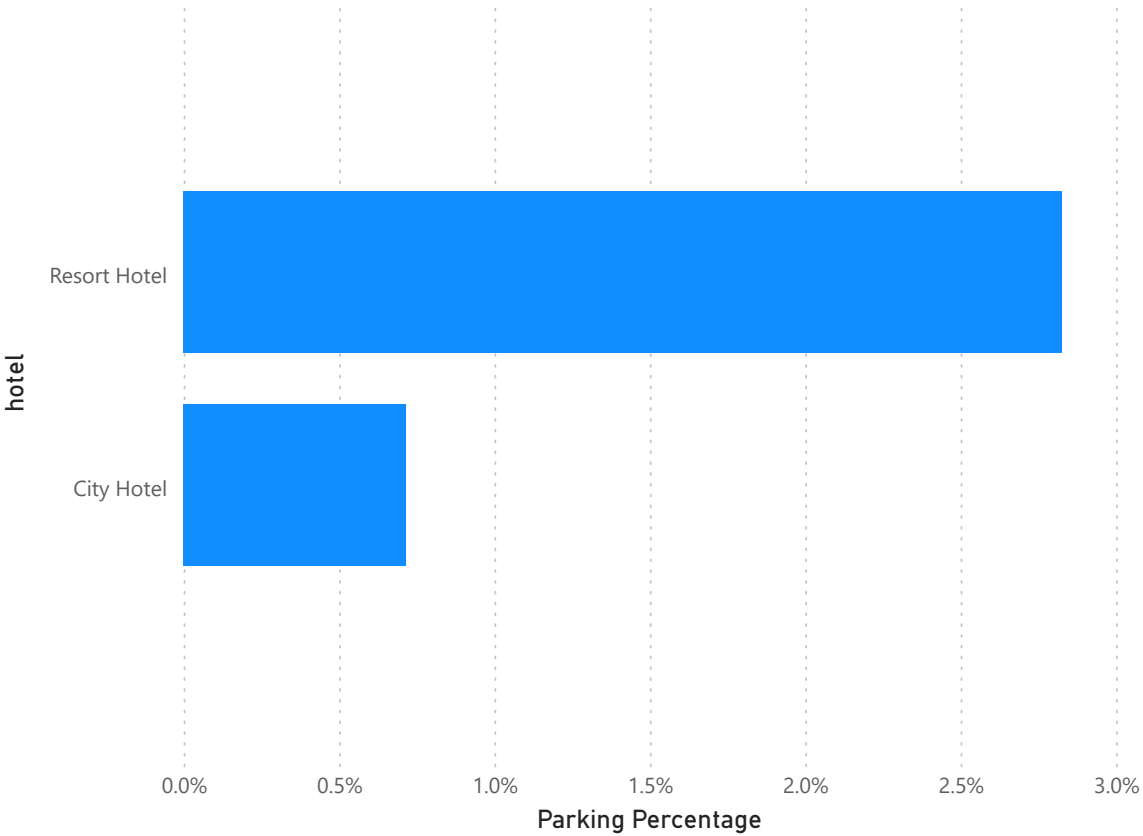


country	Total Nights
BEL	4,637.00
BRA	4,574.00
DEU	11,537.00
ESP	14,524.00
FRA	18,447.00
GBR	30,388.00
IRL	9,660.00
ITA	6,399.00
NLD	3,786.00
PRT	60,801.00
Gesamt	164,753.00

Total Nights nach customer_type



Parking Percentage nach hotel



Total Nights nach market_segment2

