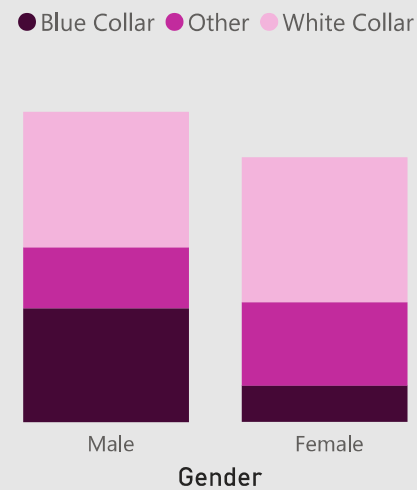


\$159M  
Balance

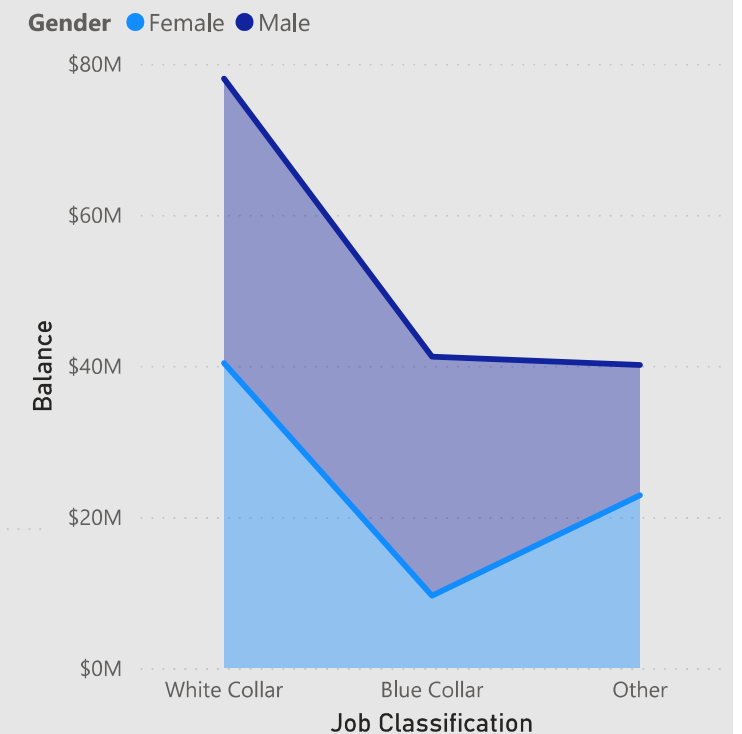


Job Classification	Gender	Number of Customer	Total Balance	Average by Customer
Blue Collar	Female	254	\$9,550,927	\$39,403
Blue Collar	Male	794	\$31,685,518	\$39,403
Other	Female	582	\$22,866,861	\$39,824
Other	Male	425	\$17,271,465	\$39,824
White Collar	Female	1009	\$40,376,487	\$39,931
White Collar	Male	945	\$37,676,848	\$39,931
Total		4009	\$159,428,106	

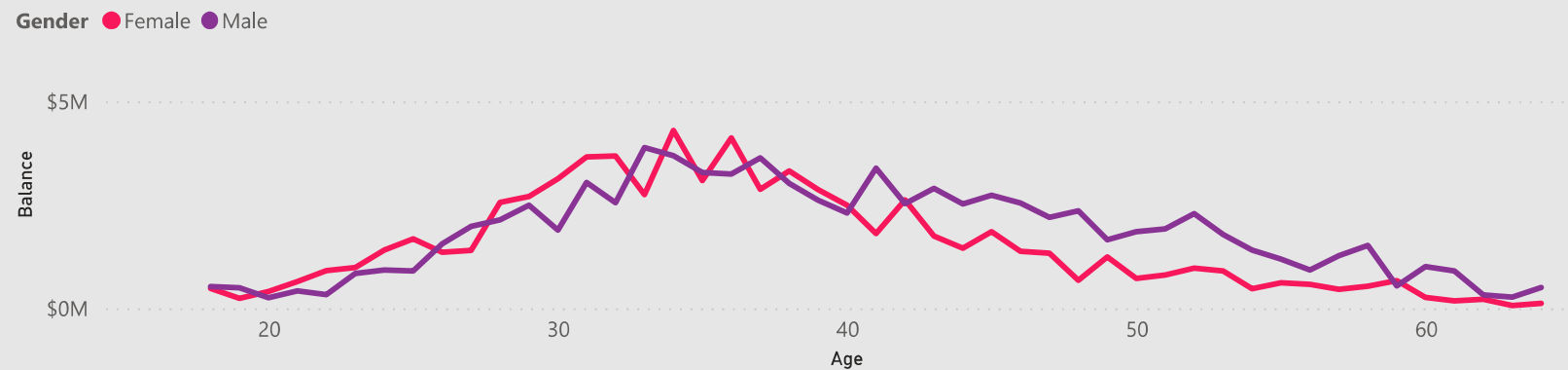
Job Classification by Gender



Balance by Job Classification and Gender

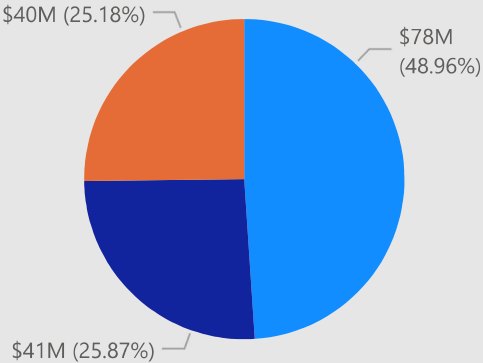


Balance by Age and Gender



Name	Surname	Gender	Age	Job Classification	Total Balance
Dan	Vaughan	Male	18	Blue Collar	\$77,682
Ella	Knox	Female	18	Blue Collar	\$31,949
Karen	Knox	Female	18	Blue Collar	\$20,389
Keith	Bailey	Male	18	Blue Collar	\$40,572
Owen	Baker	Male	18	Blue Collar	\$3,859
Owen	Quinn	Male	18	Blue Collar	\$62,584
Steven	Cornish	Male	18	Blue Collar	\$25,899
Dorothy	Rutherford	Female	18	Other	\$9,281
Fiona	Mills	Female	18	Other	\$51,171
Jasmine	May	Female	18	Other	\$18,575
Peter	King	Male	18	Other	\$18,232
Alan	Kerr	Male	18	White Collar	\$56,474
Andrew	Cornish	Male	18	White Collar	\$23,400
Audrey	Thomson	Female	18	White Collar	\$5,557
Carl	Dickens	Male	18	White Collar	\$50,458
Dan	Wright	Male	18	White Collar	\$6,508
Diana	Randall	Female	18	White Collar	\$18,520
Evan	Dickens	Male	18	White Collar	\$27,334
Faith	Glover	Female	18	White Collar	\$93,604
Harry	Manning	Male	18	White Collar	\$311
Jacob	Clarkson	Male	18	White Collar	\$38,880
Joseph	Bell	Male	18	White Collar	\$43,781
Julian	Cornish	Male	18	White Collar	\$49,678
Olivia	Ogden	Female	18	White Collar	\$31,720
Pippa	Johnston	Female	18	White Collar	\$58,142
Sebastian	Churchill	Male	18	White Collar	\$841

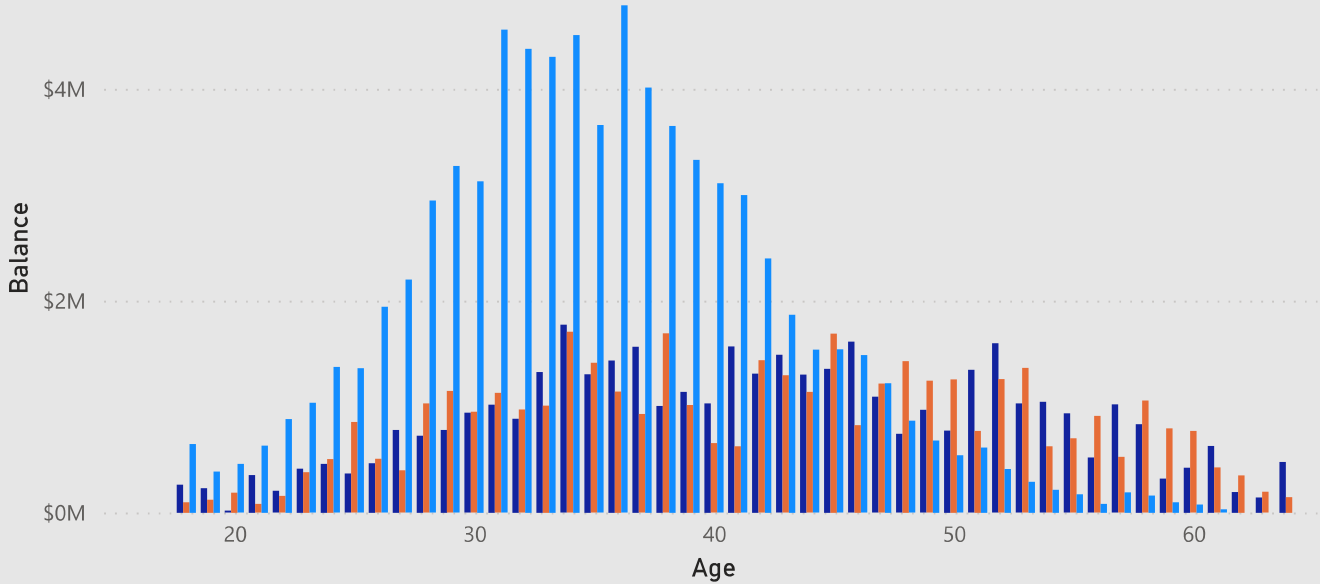
Job Classifi... ● White Collar ● Blue Collar ● Other



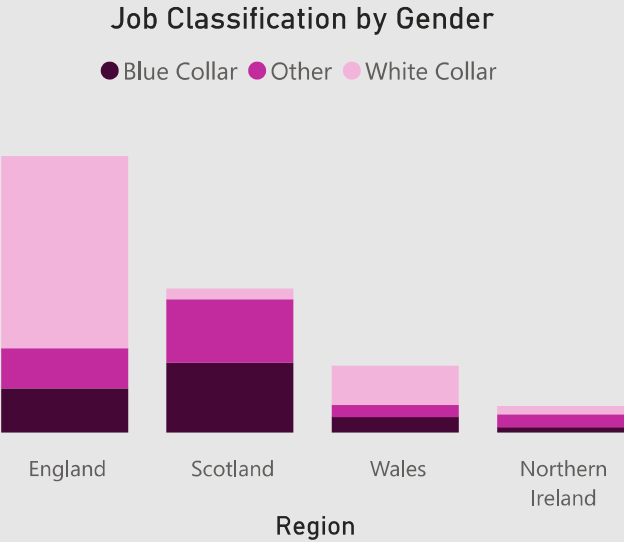
# UK Banks Savings

Balance by Age and Job Classification

Job Classification ● Blue Collar ● Other ● White Collar



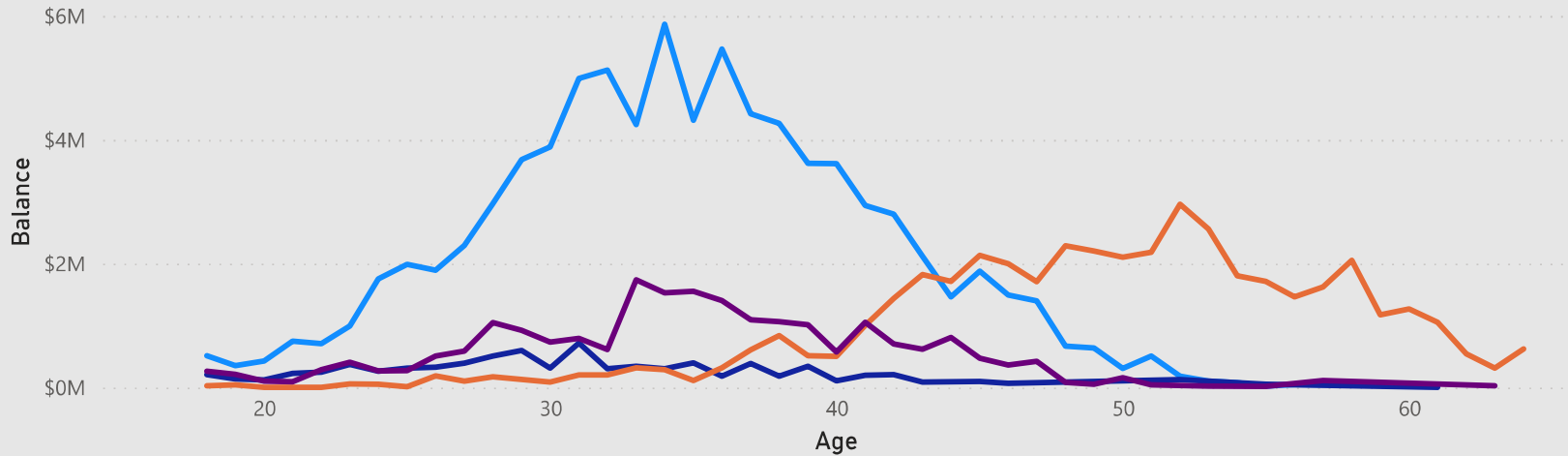
Region	Gender	Number of Customer	Total Balance
England	Female	1091	\$43,627,977
England	Male	1068	\$41,205,420
Scotland	Male	805	\$32,509,983
Scotland	Female	319	\$11,900,748
Wales	Female	282	\$11,368,010
Wales	Male	238	\$10,674,819
Northern Ireland	Female	153	\$5,897,541
Northern Ireland	Male	53	\$2,243,608



# UK Banks Savings

## Balance by Age and Region

Region ● England ● Northern Ireland ● Scotland ● Wales



## Region and Total Balance

