



Formation in Power BI Analyst
Design Challenge DIO

Sales Report

Select Date:

01/09/2013 01/12/2014



118,73 Mi

Soma de Sales

1,13 Mi

Soma de Units Sold

9,21 Mi

Soma de Discounts


101,83 Mi

Soma de COGS

16,89 Mi

Soma de Profit

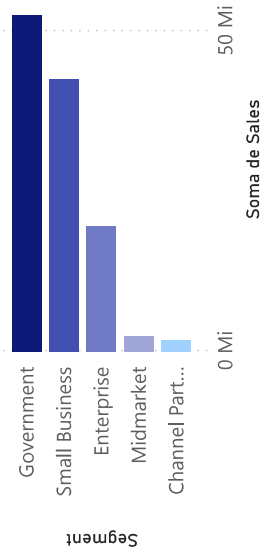
Sales por Mês



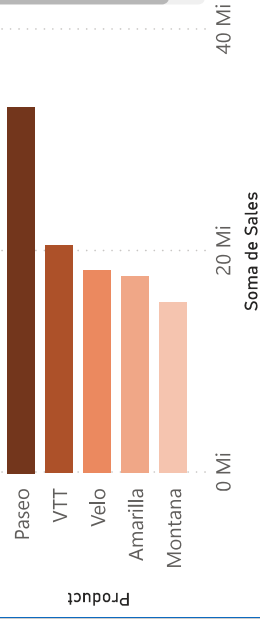
Sales X Segment

Bar Chart

Pie Chart



Sales X Product



Sales X Country





Formation in Power BI Analyst Design Challenge DIO

Report de Lucro Detalhado

