



Formação Power BI Analyst

Desafio de projeto da DIO

Sales Report

Selecione a data

01/09/2013



119 Mi

Total de Vendas

1 Mi

Unidades Vendidas

9,21 Mi

Soma de Discounts

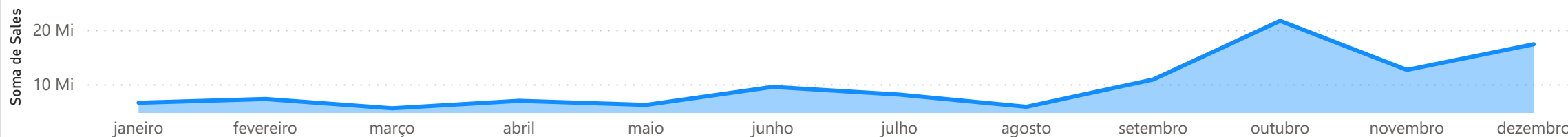
128 Mi

Soma de Gross Sales

101,83 Mi

Soma de COGS

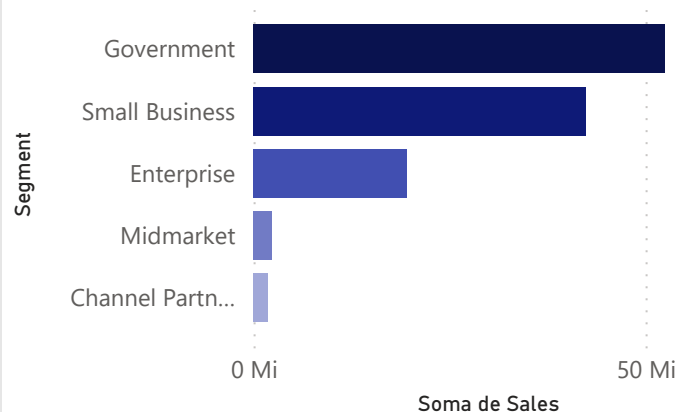
Soma de Sales por Mês



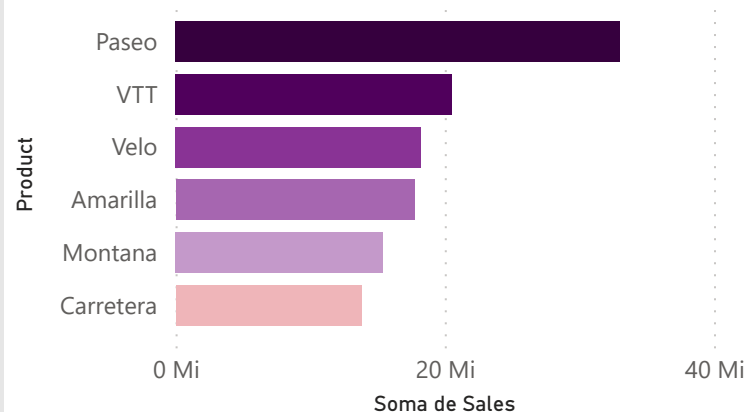
Sales x Segment

Bar Chart

Pie Chart



Sales x Product



Sales x Country

Treemap Chart

Map Chart





Formação Power BI Analyst

Desafio de projeto da DIO

Report de Lucro Detalhado

2013

2014

Ano

2013

Country

Soma de Profit
3.878.464,51

2013

3.878.464,51

Canada
803.671,78

France
811.332,17

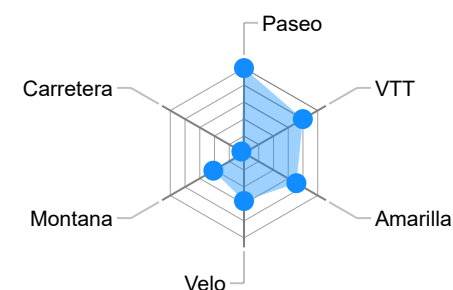
Germany
1.118.219,47

Mexico
592.670,26


United States of Ameri...
552.570,83

Soma de Profit por Product

● Soma de Profit



Soma de Profit por Segment



Soma de Profit por Trimestre

● Aumentar ● Diminuir ● Total

