

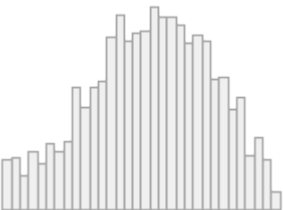
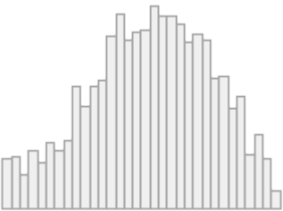




Data Frame Summary

datos_2023_V0

Dimensions: 5719877 x 13

Duplicates: 0

No	Variable	Stats / Values	Freqs (% of Valid)	Graph	Valid	Missing
1	ride_id [character]	<div><div>1. 00000065B3150FF2</div><div>2. 0000085FE82E5429</div><div>3. 0000089D36728778</div><div>4. 00000B15294F9057</div><div>5. 000010D58FFC4A2B</div><div>6. 0000140539E54BF2</div><div>7. 00001F1414872B6A</div><div>8. 000023AB39488896</div><div>9. 000028BC6D9349BE</div><div>10. 00002E1E858F6AB7</div><div>[5719867 others]</div></div>	<div><div>1 (0.0%)</div><div>1 (0.0%)</div><div>1 (0.0%)</div><div>1 (0.0%)</div><div>1 (0.0%)</div><div>1 (0.0%)</div><div>1 (0.0%)</div><div>1 (0.0%)</div><div>1 (0.0%)</div><div>1 (0.0%)</div><div>5719867 (100.0%)</div></div>		5719877 (100.0%)	0 (0.0%)
2	rideable_type [character]	<div><div>1. classic_bike</div><div>2. docked_bike</div><div>3. electric_bike</div></div>	<div><div>2696011 (47.1%)</div><div>78287 (1.4%)</div><div>2945579 (51.5%)</div></div>		5719877 (100.0%)	0 (0.0%)
3	started_at [POSIXct, POSIXt]	<div><div>min : 2023-01-01 00:01:58</div><div>med : 2023-07-20 18:02:50</div><div>max : 2023-12-31 23:59:38</div><div>range : 11m 30d 23H 57M 40S</div></div>	4823909 distinct values		5719877 (100.0%)	0 (0.0%)
4	ended_at [POSIXct, POSIXt]	<div><div>min : 2023-01-01 00:02:41</div><div>med : 2023-07-20 18:19:47</div><div>max : 2024-01-01 23:50:51</div><div>range : 1y 0m 0d 23H 48M 10S</div></div>	4835702 distinct values		5719877 (100.0%)	0 (0.0%)
5	start_station_name [character]	<div><div>1. Streeter Dr & Grand Ave</div><div>2. DuSable Lake Shore Dr & M</div><div>3. Michigan Ave & Oak St</div><div>4. DuSable Lake Shore Dr & N</div><div>5. Clark St & Elm St</div><div>6. Kingsbury St & Kinzie St</div><div>7. Wells St & Concord Ln</div><div>8. Clinton St & Washington B</div><div>9. Wells St & Elm St</div><div>10. Millennium Park</div><div>[1582 others]</div></div>	<div><div>63249 (1.3%)</div><div>40288 (0.8%)</div><div>37383 (0.8%)</div><div>35966 (0.7%)</div><div>35805 (0.7%)</div><div>34966 (0.7%)</div><div>33590 (0.7%)</div><div>32715 (0.7%)</div><div>30407 (0.6%)</div><div>30156 (0.6%)</div><div>4469636 (92.3%)</div></div>		4844161 (84.7%)	875716 (15.3%)
6	start_station_id [character]	<div><div>1. 13022</div><div>2. 13300</div><div>3. 13042</div><div>4. LF-005</div><div>5. TA1307000039</div><div>6. KA1503000043</div><div>7. TA1308000050</div><div>8. WL-012</div><div>9. KA1504000135</div><div>10. 13008</div><div>[1506 others]</div></div>	<div><div>63249 (1.3%)</div><div>40288 (0.8%)</div><div>37383 (0.8%)</div><div>35966 (0.7%)</div><div>35805 (0.7%)</div><div>34966 (0.7%)</div><div>33590 (0.7%)</div><div>32715 (0.7%)</div><div>30407 (0.6%)</div><div>30156 (0.6%)</div><div>4469504 (92.3%)</div></div>		4844029 (84.7%)	875848 (15.3%)

No	Variable	Stats / Values	Freqs (% of Valid)	Graph	Valid	Missing
7	end_station_name [character]	<div><div>1. Streeter Dr & Grand Ave</div><div>2. DuSable Lake Shore Dr & N</div><div>3. DuSable Lake Shore Dr & M</div><div>4. Michigan Ave & Oak St</div><div>5. Clark St & Elm St</div><div>6. Kingsbury St & Kinzie St</div><div>7. Wells St & Concord Ln</div><div>8. Clinton St & Washington B</div><div>9. Millennium Park</div><div>10. Theater on the Lake</div><div>[1587 others]</div></div>	<div><div>64197 (1.3%)</div><div>39301 (0.8%)</div><div>38022 (0.8%)</div><div>37997 (0.8%)</div><div>34964 (0.7%)</div><div>34255 (0.7%)</div><div>34173 (0.7%)</div><div>33395 (0.7%)</div><div>31051 (0.6%)</div><div>30598 (0.6%)</div><div>4412722 (92.1%)</div></div>		4790675 (83.8%)	929202 (16.2%)
8	end_station_id [character]	<div><div>1. 13022</div><div>2. LF-005</div><div>3. 13300</div><div>4. 13042</div><div>5. TA1307000039</div><div>6. KA1503000043</div><div>7. TA1308000050</div><div>8. WL-012</div><div>9. 13008</div><div>10. TA1308000001</div><div>[1510 others]</div></div>	<div><div>64197 (1.3%)</div><div>39301 (0.8%)</div><div>38022 (0.8%)</div><div>37997 (0.8%)</div><div>34964 (0.7%)</div><div>34255 (0.7%)</div><div>34173 (0.7%)</div><div>33395 (0.7%)</div><div>31051 (0.6%)</div><div>30598 (0.6%)</div><div>4412581 (92.1%)</div></div>		4790534 (83.8%)	929343 (16.2%)
9	start_lat [numeric]	<div><div>Mean (sd) : 41.9 (0)</div><div>min ≤ med ≤ max: 41.6 ≤ 41.9 ≤ 42.1</div><div>IQR (CV) : 0 (0)</div></div>	789702 distinct values		5719877 (100.0%)	0 (0.0%)
10	start_lng [numeric]	<div><div>Mean (sd) : -87.6 (0)</div><div>min ≤ med ≤ max: -87.9 ≤ -87.6 ≤ -87.5</div><div>IQR (CV) : 0 (0)</div></div>	748735 distinct values		5719877 (100.0%)	0 (0.0%)
11	end_lat [numeric]	<div><div>Mean (sd) : 41.9 (0.1)</div><div>min ≤ med ≤ max: 0 ≤ 41.9 ≤ 42.2</div><div>IQR (CV) : 0 (0)</div></div>	13884 distinct values		5712887 (99.9%)	6990 (0.1%)
12	end_lng [numeric]	<div><div>Mean (sd) : -87.6 (0.1)</div><div>min ≤ med ≤ max: -88.2 ≤ -87.6 ≤ 0</div><div>IQR (CV) : 0 (0)</div></div>	14002 distinct values		5712887 (99.9%)	6990 (0.1%)
13	member_casual [character]	<div><div>1. casual</div><div>2. member</div></div>	<div><div>2059179 (36.0%)</div><div>3660698 (64.0%)</div></div>		5719877 (100.0%)	0 (0.0%)