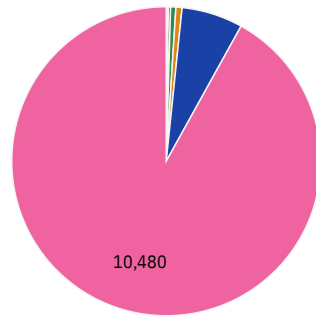


Tab 1

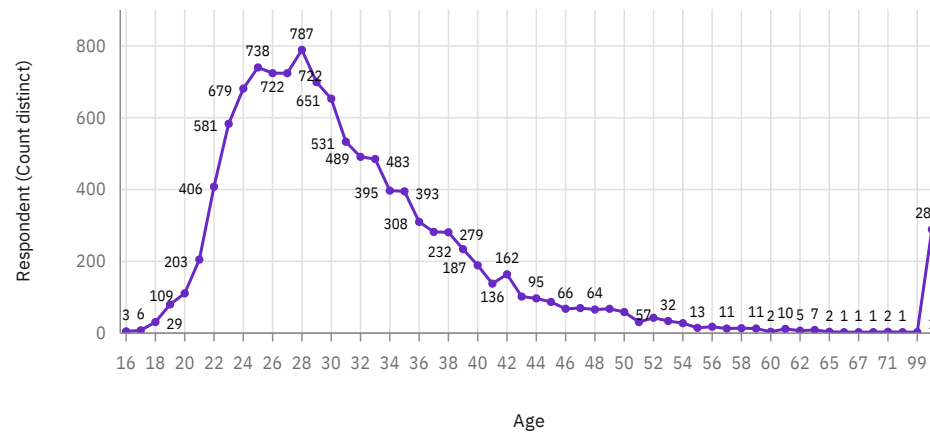
Respondent by Gender

Gender

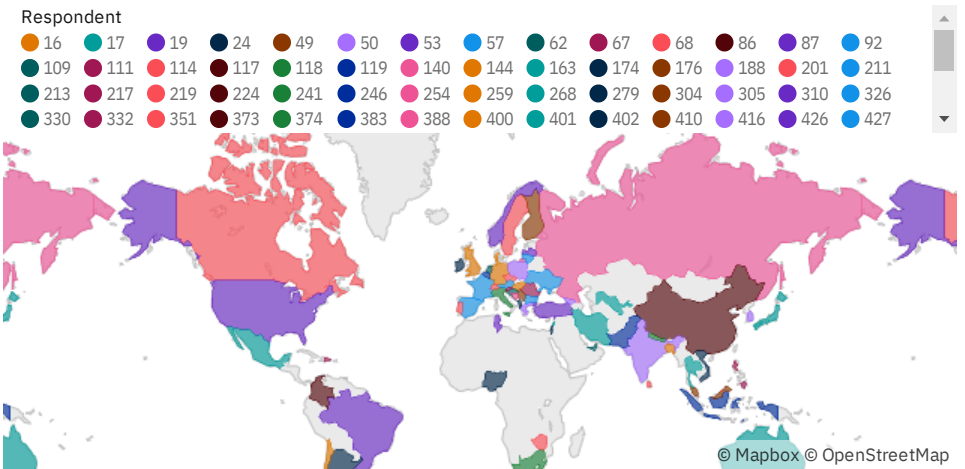
- Woman;Man;Non-binary, genderqueer, or gender non-conforming
- Woman;Man
- Woman;Non-binary, genderqueer, or gender non-conforming
- Man;Non-binary, genderqueer, or gender non-conforming
- Non-binary, genderqueer, or gender non-conforming
- Woman
- Man
- (no value)



Respondent by Age



Respondent Count for Countries.



Respondent Count by Gender, classified by Formal Education Level

