

F

E

D

C

B

A

6

5

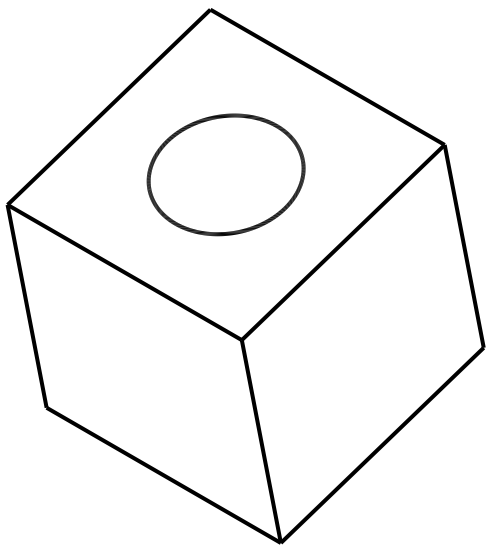
4

3

2

1

Notes
1. FEATURES THAT ARE NOT TOLERANCES IN THE DRAWING VIEWS SHALL REFERENCE THE CAD MODEL TO ESTABLISH BASIC GEOMETRY. FEATURES HAVE A PROFILE TOLERANCE OF 0.5
2. BREAK ALL EDGES



F


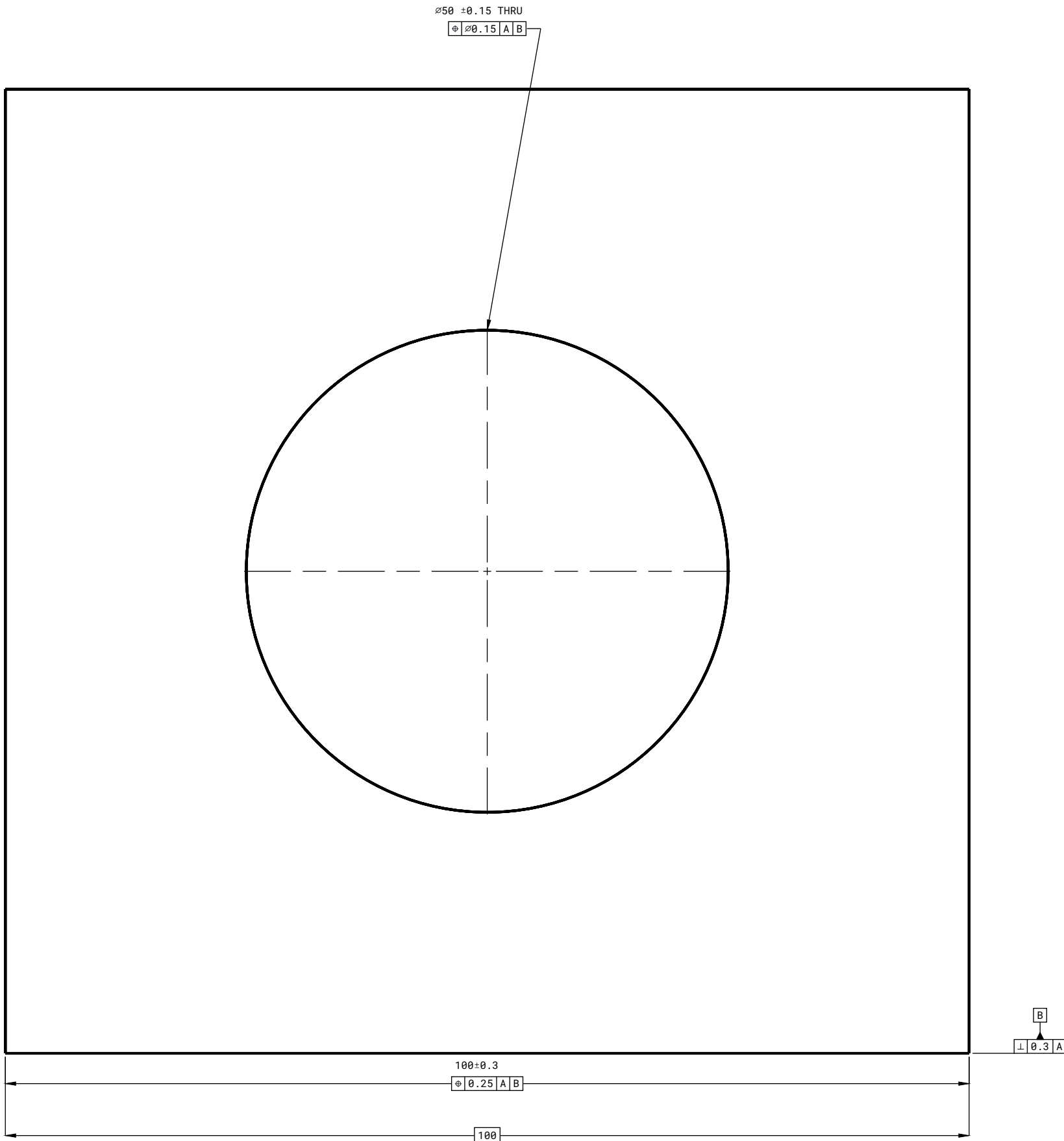
E

D

C

B

A



MADE WITH drafter

COMPANY ETHAN DEVELOPMENT		TITLE PART WITH HOLE		MATERIAL ALUMINUM 2024	
		PART NUMBER -	REV -	SURFACE FINISH BLACK ANODIZE	
		UNLESS OTHERWISE SPECIFIED DIMENSIONS ARE IN MILLIMETERS X.X ± 0.2 X.XX ± 0.12 X.XXX ± 0.050 ANGLES ± 1°			STANDARD ASME Y14.5-2018
					WEIGHT -
CREATED BY E. KELLER	CREATED ON 05/13/2025				SCALE 1:1
CHECKED BY -	CHECKED ON -				SIZE C
APPROVED BY -	APPROVED ON -				DO NOT SCALE DRAWING
		FIRST-ANGLE PROJECTION 		SHEET 1/1	PROPRIETARY AND CONFIDENTIAL THE INFORMATION CONTAINED IN THIS DRAWING IS PROPERTY OF ETH ORATOR. ANY REPRODUCTION IN WHOLE OR PART WITHOUT WRITTEN CONSENT IS PROHIBITED.

6

5

4

3

2

1