




UHL NEW TRANSPORT RATES 2024/2025/2026				
ZONE	DISTANCE (KM)	REVISED RATES_Effective 1st May 2025	VAT (16%)	TOTAL (KES/MT)
A	<15	628.23	100.52	728.75
B	16 - 29	626.23	100.20	726.43
C	30 -59	1,010.83	161.73	1,172.56
D	60 -99	1,292.07	206.73	1,498.80
E	100 - 139	1,613.49	258.16	1,871.64
F	140 - 199	1,861.76	297.88	2,159.64
G	200 - 259	2,602.68	416.43	3,019.11
H	260 -300	2,757.73	441.24	3,198.96
I	301 - 400	2,779.78	444.76	3,224.54
J	401 - 500	2,802.20	448.35	3,250.55
K	501 - 600	3,158.84	505.41	3,664.25
L	>600	3,464.53	554.33	4,018.86
SPECIAL ROUTES				
M	NKR - KSM Depot	2,047.93	327.67	2,375.60
N	NAKURU - SAGANA	2,603.00	416.48	3,019.48
O	ELD - KISII	2,602.68	416.43	3,019.11
P	ELD - KSM	1,803.31	288.53	2,091.84
Q	ELD - MIGORI	3,082.17	493.15	3,575.31
R	ELD - BONDO /BUSIA	2,080.79	332.93	2,413.72
S	NRB - KSM Depot	3,057.45	489.19	3,546.64
T	NRB - KAKAMEGA	3,057.45	489.19	3,546.64
U	NRB - ELD	2,780.00	444.80	3,224.80
V	NRB - SAGANA DEPOT	1,292.00	206.72	1,498.72
W	NRB - MWINGI	2,190.30	350.45	2,540.75
X	NRB - NYERI	2,080.79	332.93	2,413.72
Y	NRB - NANYUKI	2,190.30	350.45	2,540.75
Z	NRB - EMBU	1,803.31	288.53	2,091.84
AA	NRB - MAUA	3,244.38	519.10	3,763.49
AB	NRB - GARISSA	2,967.03	474.72	3,441.75
HIGHWAY RATES (EMPTY LOAD)				
NAKURU	ELDORET	1,023.96	163.83	1,187.80
NAKURU	NAIROBI	1,023.96	163.83	1,187.80
ELDORET	NAIROBI	1,528.87	244.62	1,773.49

LOCAL SHUNTING RATES - FY 2024/2025/2026					
ZONE	ROUTES	K M	REVISED RATES_Effective 1st May 2025	VAT (16%)	TOTAL KSHS/MT
A	UL Nakuru stores to NKU feeds Plants	1.2	340.00	54.40	394.40
B	UL Nakuru stores to MPL	1.9	377.40	60.38	437.78
C	NCPB NKU Depot to NKU Feeds	2.6	377.40	60.38	437.78
D	Flamingo Stores & Posta Ground Stores to NKU Feeds	0.4	212.50	34.00	246.50
E	NCPB Store 4 to ELD Plant	1.5	190.49	30.48	220.96
F	KFA 5 to ELD Plant	1.5	190.49	30.48	220.96
G	NCPB Donholm to NBI Feeds/CST	10.2	479.52	76.72	556.24
H	Store B (Across NBI Feeds) to Mill	Below 1km	131.46	21.03	152.49
I	Salama Stores to NBI Feeds Mill	Below 1km	131.46	21.03	152.49
J	CST - Nairobi Feeds (By-Products)	1.8	367.20	58.75	425.95
K	Funzi Stores to NBI Feeds Mill	1.9	367.20	58.75	425.95

VAN RATES	Effective 1st May 2025
	Price per Trip
Below 0.5MT	850.00
>0.5MT to 1.5MT	3,672.00
>1.5MT to 3MT	4,080.00
>3.0 MT to 5MT	4,984.40

PREPARED BY: PROCUREMENT MANAGER SAS:	<div><div>Signed by:</div><div></div><div>AAC089267F474C3</div></div>
SIGNED BY: COMMERCIAL DIRECTOR:	<div><div>Signed by:</div><div></div><div>ASATB176ED34FC</div></div>
APPROVED BY: GROUP MANAGING DIRECTOR:	<div><div>Docusigned by:</div><div></div><div>3161326261AFA63</div></div>