


Salesforce Platform

HEROKU

Jump to Favorite



 >  buger-queen-app 

 yovana888/LIM015-burger-queen-api

Open app




More

App Information

App Name

buger-queen-app

Region	 United States
Stack	heroku-20
Framework	 Node.js
Slug size	44.7 MiB of 500 MiB
GitHub repo	 yovana888/LIM015-burger-queen-api
Heroku git URL	https://git.heroku.com/buger-queen-app.git

Config Vars

Config vars change the way your app behaves. In addition to creating your own, some add-ons come with their own.

Reveal Config Vars

Buildpacks

Buildpacks are scripts that are run when your app is deployed. They are used to install dependencies for your app and configure your environment. [Find new buildpacks on Heroku Elements](#)



SSL Certificates

SSL Certificates provide end-to-end encryption and integrity for all web requests to ensure information is transmitted securely.

[Automated Certificate Management \(ACM\)](#) is available for applications running on paid dynos to automate your SSL security.

Certificates acquired elsewhere may be configured using the [Manual Certificate](#) option.

SSL Certificates

[Configure SSL](#)

Upgrade to paid dynos to configure Heroku SSL

Domains

You can add custom domains to any Heroku app, then visit [Configuring DNS](#) to setup your DNS target.

Your app can be found at <https://buger-queen-app.herokuapp.com/>

[Add domain](#)

Custom domains will appear here

Custom domains allow you to access your app via one or more non-Heroku domain names (for example, `www.yourcustomdomain.com`)

Transfer Ownership

Transfer this app to your personal account or a team you are a member of. [Learn more](#)



Transfer app...

Maintenance Mode

If you need to take your app offline you can turn on maintenance mode. [More info](#)

☐ Maintenance mode is off

Delete App

Deleting your app and its add-ons is irreversible.

Delete app...