



MONEY MARKET



LEARNING OUTCOMES

After going through the chapter student shall be able to understand :

- **Basics of Money Market**
- **Money Market Participants (Institutions)**
 - (i) Reserve Bank of India (RBI)
 - (ii) Schedule Commercial Banks (SCBs)
 - (iii) Co-operative Banks
 - (iv) Financial and Investment Institutions
 - (v) Corporates
 - (vi) Mutual Funds
 - (vii) Discount and Finance House of India
- **Money Market Instruments**
 - (a) Call/Notice money
 - (b) Treasury Bills (TBs)
 - (c) Commercial Bills
 - (d) Certificate of Deposits (CDs)
 - (e) Commercial Paper

- **CRR, SLR**
- **Determination of Interest Rates**
 - (I) MIBOR
 - (II) LIBOR
- **Government Securities Market**
- **Recent Development in Money Market**
 - (i) Debt Securitization
 - (ii) Money Market Mutual Funds (MMMFs)
- **Repurchase Options (Repo.), Reverse Repurchase Agreement (Reverse Repo) and Ready Forward (RF) Contracts**



1. BASICS OF MONEY MARKET

The financial system of any country is a conglomeration of sub-market, viz. money, capital and forex markets. The flow of funds in these markets is multi-directional depending upon liquidity, risk profile, yield pattern, interest rate differential or arbitrage opportunities, regulatory restrictions, etc. The role of money market in the overall financial system is prime in as much as the market acts as a mechanism for ironing out short term surpluses and deficits and provides a focal point for Central Bank's intervention to bring out variations in liquidity profile in the economy. Money Market is the market for short-term funds, generally ranging from overnight to a year. It helps in meeting the short-term and very short-term requirements of banks, financial institutions, firms, companies and also the Government. On the other hand, the surplus funds for short periods, with the individuals and other savers, are mobilised through the market and made available to the aforesaid entities for utilisation by them. Thus, the money market provides a mechanism for ironing out short-term liquidity imbalances within an economy. Hence, the presence of an active and vibrant money market is an essential pre-requisite for growth and development of an economy.

As the Indian economy gets integrated with the global economy, the demand for borrowing and lending options for the corporates and the financial institutions increases everyday. The major players in the money market are the Reserve Bank of India and financial institutions like the UTI, GIC, and LIC.

While the call money rates have been deregulated and left to the demand and supply forces of the market, the RBI intervenes in the repos through its subsidiaries. The RBI also acts in the foreign exchange market, where it sells US dollars to stabilise the rupee-dollar exchange rate.

1.1 Discussion Points

In context of Money Market we shall attempt to answer following questions in this chapter and elsewhere in this Book.

- What is money market?
- Who are the participants?
- What are the instruments used?
- How are the interest rates determined?
- What is call money?
- What is meant by the term *repos*?
- What are the money market mutual funds (MMMFs)?

1.2 Conceptual Framework

The money market is a market for short-term financial assets which can be turned over quickly at low cost. It provides an avenue for equilibrating the short-term surplus funds of lenders and the requirements of borrowers. It, thus, provides a reasonable access to the users of short term money to meet their requirements at realistic prices. Short term financial asset in this context may be construed as any financial asset which can be quickly converted into money with minimum transaction cost within a period of one year and are termed as close substitute for money or near money.

The money market thus may be defined as a centre in which financial institutions congregate for the purpose of dealing impersonally in monetary assets. In a wider spectrum, a money market can be defined as a market for short-term money and financial assets that are near substitutes for money. The term short-term means generally a period upto one year and near substitutes to money is used to denote any financial asset which can be quickly converted into money with minimum transaction cost.

This is a market for borrowing and lending *short-term* funds. Banks, financial institutions, investment institutions, and corporates attempt to manage the mismatch between inflow and outflow of funds by lending in or borrowing from the money market.

1.3 The Distinct Features of Money Market

- (i) The money market is a collection of various sub-markets, such as, call money, notice money, repo's, term money, treasury bills, commercial bills, certificate of deposits, commercial papers, etc. and is concerned to deal in particular type of assets, the chief characteristic is its relative liquidity. All the sub-markets have close inter-relationship and free movement of funds from one sub-market to another. There has to be a network of large number of participants which will add greater depth to the market.

- (ii) The activities in the money market tend to concentrate in some center which serves as a region or an area; the width of such area may vary considerably in some markets like London and New York which have become world financial centres. Where more than one market exists in a country, with screen-based trading and revolutions in information technology, such markets have rapidly becoming integrated into a national market. In India, Mumbai is emerging as a national market for money market instruments.
- (iii) The relationship that characterises a money market should be impersonal in character so that competition will be relatively pure.
- (iv) In a true money market, price differentials for assets of similar type (counterparty, maturity and liquidity) will tend to be eliminated by the interplay of demand and supply. Even for similar types of assets, some differential will no doubt continue to exist at any given point of time which gives scope for arbitrage.
- (v) Due to greater flexibility in the regulatory framework, there are constant endeavours for introducing new instruments/innovative dealing techniques; and
- (vi) It is a wholesale market and the volume of funds or financial assets traded in the market are very large.
- (vii) The Indian money market has a dichotomic structure. It has a simultaneous existence of both the organized money market as well as unorganised money markets. The organised money market consists of RBI, all scheduled commercial banks and other recognised financial institutions. However, the unorganised part of the money market comprises domestic money lenders, indigenous bankers, traders, etc. The organised money market is in full control of the RBI. However, unorganised money market remains outside the RBI control.
- (viii) The demand for money in Indian money market is of a seasonal nature. India being an agriculture predominant economy, the demand for money is generated from the agricultural operations. During the busy season i.e. between October and April more agricultural activities takes place leading to a higher demand for money.
- (ix) In the Indian money market, the organized bill market is not prevalent. Though the RBI tried to introduce the Bill Market Scheme (1952) and then New Bill Market Scheme in 1970, still there is no properly organized bill market in India.
- (x) In our money market the supply of various instruments such as the Treasury Bills, Commercial Bills, Certificate of Deposits, Commercial Papers, etc. is very limited. In order to meet the varied requirements of borrowers and lenders, it is necessary to develop numerous instruments.

1.4 Pre-Conditions for an Efficient Money Market

A well-developed money market has following characteristics–

- (a) uses a broad range of financial instruments (treasury bills, bills of exchange etc).
- (b) channelises savings into productive investments (like working capital),
- (c) promote financial mobility in the form of inter sectoral flows of funds and
- (d) facilitate the implementation of monetary policy by way of open market operations.

However, the development of money market into a sophisticated market depends upon certain critical conditions. They are:

- (i) Institutional development, relative political stability and a reasonably well-developed banking and financial system.
- (ii) Unlike capital market or commodity markets, tradings in money market are concluded over telephone followed by written confirmation from the contracting parties. Hence, integrity is sine qua non. Thus banks and other players in the market may have to be licensed and effectively supervised by regulators.
- (iii) The market should be able to provide an investment outlet for any temporary surplus funds that may be available. Thus, there must be supply of temporarily idle cash that is seeking short-term investment in an earning asset. There must also exist a demand for temporarily available cash either by banks or financial institutions for the purpose of adjusting their liquidity position and finance the carrying of the relevant assets in their balance sheets.
- (iv) Efficient payment systems for clearing and settlement of transactions. The introduction of Electronic Funds Transfer (EFT), Depository System, Delivery versus Payment (DVP), High Value Inter-bank Payment System, etc. are essential pre-requisites for ensuring a risk free and transparent payment and settlement system.
- (v) Government/Central Bank intervention to moderate liquidity profile.
- (vi) Strong Central Bank to ensure credibility in the system and to supervise the players in the market.
- (vii) The market should have varied instruments with distinctive maturity and risk profiles to meet the varied appetite of the players in the market. Multiple instruments add strength and depth to the market; and
- (viii) Market should be integrated with the rest of the markets in the financial system to ensure perfect equilibrium. The funds should move from one segment of the market to another for exploiting the advantages of arbitrage opportunities.

- (ix) In India, as many banks keep large funds for liquidity purpose, the use of the commercial bills is very limited. RBI should encourage banks to make use of commercial papers instead of making transactions in cash.

The money market in India has been undergoing rapid transformation in the recent years in the wake of deregulation process initiated by Government of India/Reserve Bank of India. The institutions of Primary Dealers (PDs) and Satellite Dealers have been set up as specialised institutions to facilitate active secondary market for money market instruments. New money market instruments have been introduced and more institutions have been permitted as players in the market. Interest rates in respect of all money market instruments have been completely freed and are allowed to be fixed in terms of market forces of demand and supply.

1.5 Rigidities in the Indian Money Market

Notwithstanding the deregulation process initiated by the Reserve Bank of India and several innovations, the money market is not free from certain rigidities which are hampering the growth of the market. The most important rigidities in the Indian money market are:

- (i) **Markets are not integrated:** Money market in India is not well integrated. There is a well-developed secondary capital market in India, which does not exist in money market.
- (ii) **Players restricted:** Only Government, banks, FII and big companies are involved in the money market. Retail investors are rarely interested in the money market making it restricted to only corporates, the Government and the foreign Institutional Investors (FIL's).
- (iii) **Supply based-sources influence uses:** Banks are generally the main sources of fund in the money market. Commercial Banks are main supplier of funds in Money Market Instruments especially RBI which issues Treasury Bills on behalf of the Government of India.
- (iv) **Not many instruments:** Unlike European Market, only few money market instruments are available in India i.e. Treasury bill, commercial papers, commercial bill, certificate of deposit and call/notice money in India.
- (v) **Reserve requirements:** There are fixed reserve requirements in case of Cash Reserve Ratio (CRR) and Statutory Liquidity Ratio (SLR) which banks have to maintain at all times. CRR is the reserve which banks have to keep with RBI. Whereas, SLR is the reserve which banks have to keep with themselves, thus, restricting the flow of money market instruments.
- (vi) **Lack of transparency:** There is lack of transparency in money market because the secondary market is not very well developed. Since, the transactions are done Over the Counter (OTC), there is lack of transparency and public information.
- (vii) **Commercial transactions are mainly in cash:** Since most of the transactions are done through cash, the circulation of funds in money market instrument is restricted.
- (viii) **Heavy Stamp duty limiting use of exchange bills:** In case of issuance of commercial bills, stamp duty is paid in case of bill of exchange, thus, limiting their use. Further, in case of

Commercial Paper (CP), the stamp duty rates applicable to non-bank entities are five times higher than those applicable to banks. Moreover, a CP attracts a stamp duty for 90 days irrespective of the tenure. Hence, CP issued for a shorter period attracts higher stamp duty, making it an expensive financial instrument.

1.6 Distinction between Capital and Money Market

There is, however, basically a difference between the money market and capital market. The operations in money market are for a duration upto one year and deals in short term financial assets whereas in capital market operations are for a longer period beyond one year and therefore, deal in medium and long term financial assets. Secondly, the money market is not a well defined place like the capital market where business is done at a defined place viz. stock exchange. The transactions in the money market are done through electronic media and other written documents. The major points of distinction are enumerated as follows.

- (1) In the Capital Market, there is classification between Primary Market and Secondary Market. However, there is no such sub-division in money market, as such. However, slowly a secondary market in greater form is coming up in Money Market also.
- (2) Capital Market deals with funding of long term financial requirements. In contrast, the Money Market generally supply fund for short term financial requirements.
- (3) If the volume of business of Capital Market is considered (both Primary and Secondary Markets), it will lag behind the total value of transactions in Money Market.
- (4) While the number of instruments dealt with in the Money Market are many like
 - (a) Interbank Call Money,
 - (b) Notice Money upto 14 days
 - (c) Short-term deposits upto 3 months
 - (d) 91-days Treasury Bill
 - (e) 182-days Treasury Bill
 - (f) Commercial Paper etc.

The number of instruments in Capital Market are limited i.e. Shares and Debentures.

- (5) The players in Capital Market are general investors, brokers, Merchant Bankers, Registrar to the issue, underwriters, Corporate Investors, Foreign Financial Institutions (FII) and Bankers. While in money market, the participants are Bankers, RBI and Government.
- (6) Rate of interest in money market is controlled by RBI or central bank of any country. But capital market's interest and dividend rate depends on demand and supply of securities and stock market's sensex conditions. The regulation of stock market is in the hands of SEBI.

- (7) The degree of risk is small in money market. The risk is much greater in capital market. The maturity of one year or less gives little time for a default to occur, so the risk is minimised. Risk varies both in degree and nature throughout the capital market.
- (8) The money market is closely and directly linked with central bank of the country. The capital market feels central bank's influence, but mainly indirectly and through the money market.

Distinction between Money Market and Capital Market

Basis	Money Market	Capital Market
1. Maturity of Instruments	1 year or less	More than 1 year
2. Risks	Less	More and varied
3. Instruments	Treasury bills, CDs, etc	Shares, bonds, etc
4. Finance	Short term	Long term
5. Relation with Central Bank	Direct	Indirect

1.7 The Participants

The money market in India, as many other less developed countries, is characterized by two segments -

1. Organised Segment
2. Unorganised Segment

The principal intermediaries in the organised segment are:

- (a) The commercial and other banks,
- (b) Non-banking finance companies and
- (c) Co-operative societies.

The primary activity of these intermediaries is to accept deposits from the public and lend them on a short-term basis to industrial and trading organisations. In recent years, they have extended their activities to rural areas to support agricultural operations. There is also an active inter-bank loan market as part of the organised money market.

The salient features of the organised money market in India are:

- (i) A significant part of its operations which is dominated by commercial banks, is subject to tight control by the Reserve Bank of India which -
 - (a) regulates the interest rate structure (on deposits as well as loans), reserve requirements and sectoral allocation of credit and
 - (b) provides support to the banks by lending them on a short-term basis and insuring the deposits made by the public.

- (ii) It is characterised by fairly rigid and complex rules which may prevent it from meeting the needs of some borrowers even though funds may be available.
- (iii) Overall, there is a paucity of loanable funds, mainly because of the low rate of interest paid on deposits.

The principal participants in the unorganised money market are:

- (a) Money Lenders,
- (b) Indigeneous Bankers,
- (c) Nidhis (mutual loan associations) and
- (d) Chit Funds.

They lend, primarily to borrowers who are not able to get credit from the organised money market.

The characteristics of the unorganised money market are:

- (i) informal procedures,
- (ii) flexible terms,
- (iii) attractive rates of interest to depositors and
- (iv) high rates of interest to borrowers.

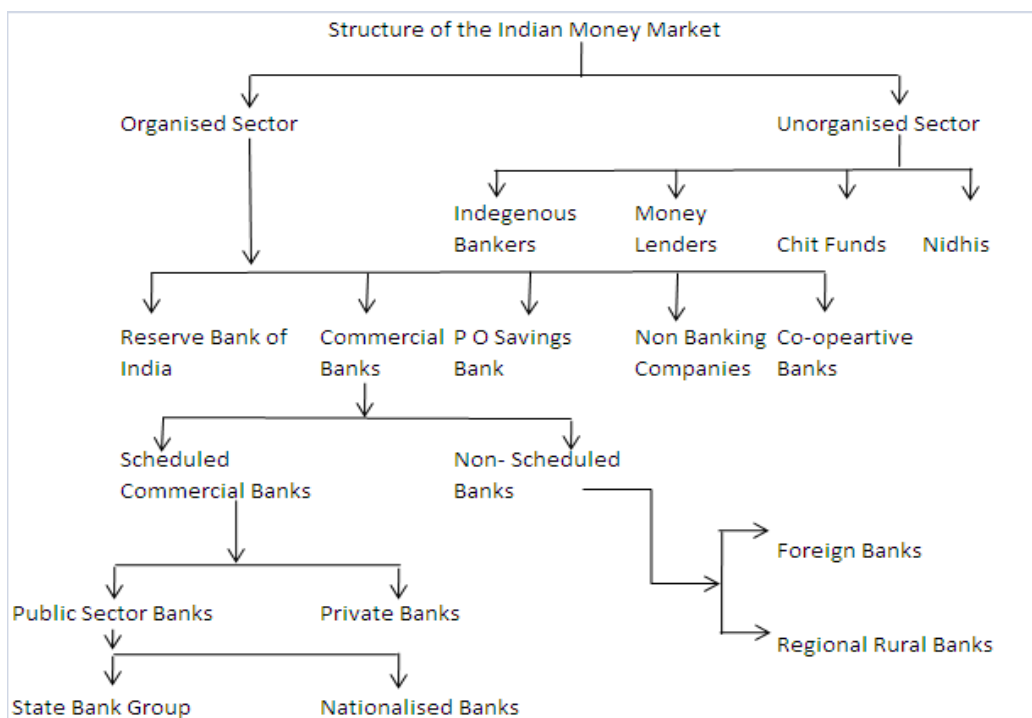
The size of the unorganised money market is difficult to estimate, though it appears to be fairly large. However, its importance relative to that of the organised money market is declining. This is a welcome development from the point of view of the Reserve Bank of India because the existence of a large unorganised market frustrates its efforts to control credit.

Access to call money market was restricted to scheduled commercial banks until 1971 when the RBI permitted the Unit Trust of India (UTI) and the Life Insurance Corporation of India (LIC) to deploy their short-term funds. The list was later expanded to include cooperative banks, term-lending financial institutions (such as IDBI, IFCI, ICICI and SCICI), MFs launched by the public sector banks and investment institutions, and the MFs set up in private sector. The RBI allowed the MMMFs set up in the public and private sectors to participate in the money market. Former finance minister agreed in principle to allow the Department of Posts to invest its short-term funds in the call money market.

While banks and the UTI can lend as well as borrow, financial institutions, General Insurance Corporation (GIC), LIC, MFs, and MMMs can only lend in the call money market. The private sector banks and MFs have been demanding a level playing field vis-a-vis the UTI regarding the facility to borrow from the money market so as to meet their redemption requirements. This facility comes in handy for them, particularly in a declining market, as they can obtain the required short-term funds at a lower cost. This is because of the large difference between the cost of the short-term funds in the organised money market and that in the unorganised, or informal, money market. The

participation of LIC, GIC and UTI would increase the availability of short-term funds and enable UTI to meet any large repurchases from unit-holders. MFs have now been permitted to borrow from the money market to meet their dividend, interest and redemption obligations.

MMMFs provide an ideal vehicle for an average investor to reap the benefits of high call money rates and high yields on money market instruments which, hitherto, have been enjoyed only by banks and financial institutions while paying a lower rate of interest on deposits. This is because retail investors can't invest in money market instruments due to the restrictions in terms of eligibility and the minimum amount of investment despite higher return offered by these securities. Although, recently, even retail investors have been allowed to subscribe Govt. Securities.



2. MONEY MARKET PARTICIPANTS (INSTITUTIONS)

The important institutions operating in money market are:

- (i) **Reserve Bank of India (RBI):** RBI is the most important participant of money market which takes requisite measures to implement monetary policy of the country. As the Central bank, RBI regulates the money market in India and injects liquidity in the banking system, when it is deficient or contracts the same in opposite situation.
- (ii) **Scheduled Commercial Banks (SCBs):** SCBs form the nucleus of money market. They are the most important borrower/supplier of short term funds. They mobilise the savings of the people through acceptance of deposits and lend it to business houses for their short-term working capital

requirements. While a portion of these deposits is invested in medium and long-term Government securities and corporate shares and bonds, they provide short-term funds to the Government by investing in the Treasury Bills.

(iii) Co-operative Banks: Function similarly as the commercial banks.

(iv) Financial and Investment Institutions: These institutions (e.g. LIC, UTI, GIC, Development Banks etc.) have been allowed to participate in the call money market as lenders only.

(v) Corporates: Companies create demand for funds from the banking system. They raise short-term funds directly from the money market by issuing commercial paper. Moreover, they accept public deposits and also indulge in inter-corporate deposits and investments.

(vi) Mutual Funds: Mutual funds also invest their surplus funds in various money market instruments for short periods. They are also permitted to participate in the Call Money Market. Money Market Mutual Funds have been set up specifically for the purpose of mobilisation of short-term funds for investment in money market instruments.

(vii) Discount and Finance House of India: The Discount and Finance House of India Limited (DFHI) has been set up by the Reserve Bank of India jointly with public sector banks and all-India financial institutions to deal in short-term money market instruments. It started operations in April, 1988. At present DFHI participates in the inter-bank call/notice money market and term deposit market, both as lender and borrower. It also rediscounts 182 Days Treasury Bills, commercial bills, CDs and CPs.



3. MONEY MARKET INSTRUMENTS

The money market in India is an important source of finance to industry, trade, commerce and the government sector for both national and international trade through bills–treasury/commercial, commercial papers and other financial instruments and provides an opportunity to the banks to deploy their surplus funds so as to reduce their cost of liquidity. The money market also provides leverage to the Reserve Bank of India to effectively implement and monitor its monetary policy.

The instruments of money market are characterised by

- (a) short duration,
- (b) large volume
- (c) de-regulated interest rates.
- (d) The instruments are highly liquid.
- (e) They are safe investments owing to issuers inherent financial strength.

The traditional short-term money market instruments consist of mainly call money and notice money with limited players, treasury bills and commercial bills. The new money market instruments were introduced giving a wider choice to short term holders of money to reap yield on funds even for a

day or two to earn a little more by parking funds through instruments for a few days more or until such time till they need it for lending at a higher rate.

The instruments used by above-mentioned players to borrow or lend in the money market, include, *inter-alia*, treasury bills (T-bills), Government of India securities (GOI secs), State government securities, government guaranteed bonds, public sector undertaking (PSU) bonds, commercial paper (CP) and certificates of deposit (CDs). Banks, which require short-term funds, borrow or sell these securities and those having surplus funds would lend or buy the securities. Banks experiencing a temporary rise (fall) in their deposits and hence, a temporary rise (fall) in their statutory liquidity ratio (SLR) obligations, can borrow (lend) SLR securities from those experiencing a temporary fall (rise) in their deposits. Banks invest in T-bills, GOI and State government securities, government-guaranteed bonds and PSU bonds to fulfill their SLR obligations.

The various features of individual instruments of money market are discussed in the following paragraphs:

3.1 Call/Notice money

Call money market, or inter-bank call money market, is a segment of the money market where scheduled commercial banks lend or borrow on call (i.e., overnight) or at short notice (i.e., for periods upto 14 days) to manage the day-to-day surpluses and deficits in their cash-flows.

However, under notice money market, funds are transacted for a period between two days and fourteen days. These day to day surpluses and deficits arise due to the very nature of their operations and the peculiar nature of the portfolios of their assets and liabilities.

(i) **Location:** The core of the Indian money market structure is the inter-bank call money market which is centralised primarily in Mumbai, but with sub-markets in Delhi, Kolkata, Chennai and Ahmedabad.

(ii) **Duration:** The activities in the call money are confined generally to inter-bank business, predominantly on an overnight basis, although a small amount of business, known as notice money was also transacted side by side with call money with a maximum period of 14 days.

(iii) **Participants:**

- a. Those who can both borrow as well as lend in the market are RBI, Commercial Banks, Co-operative banks and Primary Dealers.
- b. Non-bank institutions (other than PDs) are not permitted in the call/notice money market.

(iv) **Features:**

- a. Current and expected interest rates on call money are the basic rates to which other money markets and to some extent the Government securities market are anchored.
- b. Interest rate in the market is market driven and is highly sensitive to the forces of demand and supply. Within one fortnight, rates are known to have moved very high and may even

touch level as low as 0.50% to 1%. Intra-day variations are also quite large. Hence, the participants in the markets are exposed to a high degree of interest rate risk.

The call money rates have been fluctuating widely going upto 70 per cent and dropping to around 3 per cent in the recent past.

For many years, while a set of institutions like State Bank of India, UTI, LIC, GIC, etc. continue to be lenders, some banks which have limited branch network are regular borrowers.

- c. Although by no means as pronounced as it was once, the activities in the money market are subjected to fluctuations due to seasonal factors, i.e. busy (November to April) and slack (May to October) seasons.
- d. One of the most important factors contributing to volatility in the market is mismatches in assets and liabilities created by the banks. Some banks over-extended themselves by using call money borrowings to finance the build-up of a large portfolio of Government of India securities, other long-term assets and non-food credit. It is this asset-liability mismatch which resulted in a sporadic volatility in the market.
- e. Apart from the mismatches in assets and liabilities, the inherent weakness of the bank of reasonably forecast their liquidity position had often pushed some of them to the pool of liquidity overhang or severe liquidity crunch.
- f. Large-scale diversion of working capital facilities for lending in the inter-corporate deposit market and investments in other treasury products by blue-chip companies amply testify the malady in the current system of working capital financing and its impact on the call money market. The uneasy calm in the money market is attributed to the corporates hunting for cheaper funds in the Euro Dollar and Indian money markets.

3.2 Treasury Bills (TBs):

Treasury Bills are one of the most popular money market instruments issued by the Reserve Bank of India on behalf of the Government of India. T- Bills are generally issued to ward off short-term mismatches in receipts and expenditure. Therefore, the purpose of issuing Treasury Bills is to tackle short term liquidity problems. Treasury bills are generally issued at discount and redeemed at par. The difference between the issued amount and the redemption amount is the amount of interest which is to be paid to the holder of the treasury bills. Thus, the TBs are short-term promissory notes issued by Government of India at a discount.

More relevant to the money market is the introduction of 14 days, 28 days, 91 days and 364 days TBs on auction basis. In order to provide investors with instruments of varying short-term maturities, Government of India introduced the auction of 14 days TBs since June 1997. Further, with a view to developing TBs market and moving towards market rate of interest on Government securities, the auction of 91 days TBs was first introduced in January, 1993. The amount to be auctioned will be pre-announced and cut off rate of discount and the corresponding issue price will be determined in each auction. The amount and rate of discount is determined on the basis of the bids at the auctions.

While the uniform price auction method is followed in respect of 91 days TBs, the cut off yield of other TBs are determined on the basis of discriminatory price auctions. The non-competitive bids in respect of 14 and 364 days TBs are accepted outside the notified amount. The discretion to accept non-competitive bids fully or partially rest with RBI. The amount to be accepted at the auctions and the cut-off price are decided by the Reserve Bank of India on the basis of its public debt management policy, the conditions in money market and the monetary policy stance.

Although State Government also issued treasury bills until 1950, since then it is only the Central Government that has been selling them. In terms of liquidity, for short term financing, the descending order is cash, call loans, treasury bills and commercial bills. Although the degree of liquidity of treasury bills are greater than trade bills, they are not self liquidating as the genuine trade bills are. T-bills are claim against the government and do not require any grading or further endorsement or acceptance.

Following the abolition of 91 days Tap TBs, 14 days Intermediate TBs was introduced with effect from 1st April, 1997. The 14 days TBs are available on tap. State Governments, foreign, Central Banks and other specialised bodies with whom RBI has an agreement are only allowed to invest in this TBs.

However, at present, the RBI issues Treasury Bills of three maturities i.e. 91 days, 182 days and 364 days.

TBs are issued at discount and their yields can be calculated with the help of the following formula:

$$Y = \left[\frac{F - P}{P} \right] \times \frac{365}{M} \times 100$$

where Y = Yield,
 F = Face Value,
 P = Issue Price/Purchase Price,
 M = Maturity.

3.2.1 Features of T-bills

Some of the prime feature of T-bills is as follows:

- (i) **Form:** The treasury bills are issued in the form of promissory note in physical form or by credit to Subsidiary General Ledger (SGL) account or Gilt account in dematerialised form.
- (ii) **Eligibility:** TBs can be purchased by any person, firm, company corporate body and institutions. State Government, Non-Government Provident Funds governed by the PF Act, 1925 and Employees Provident Fund and Miscellaneous Provisions Act, 1952 are eligible to participate in the auctions of 14 days and 91 days TBs on a non-competitive basis. Non-competitive bids are accepted at the weighted average price arrived at on the basis of competitive bids accepted at the auctions. TBs are approved securities for the purpose of SLR. While Reserve Bank of India does

not participate in the auctions of 14 days and 364 days TBs, it will be at its liberty to participate in the auctions and to buy part or the whole of the amount notified in respect of 91 days TBs.

(iii) Minimum Amount of Bids: TBs are issued in lots of ₹ 25,000.

(iv) Repayment: The treasury bills are repaid at par on the expiry of their tenor at the office of the Reserve Bank of India, Mumbai.

(v) Availability: All the treasury Bills are highly liquid instruments available both in the primary and secondary market.

(vi) Day Count: For treasury bills the day count is taken as 364 days for a year.

3.2.2 Additional Features

T- Bills have the following additional features:

- (1) Government's contribution to the money market,
- (2) Mop-up short-term funds in the money market,
- (3) Sold through auctions,
- (4) Discount rate is market driven, and
- (5) Focal Point for monetary policy
- (6) Helps to meet the temporary mismatches in cash flows

3.2.3 Advantages to Investors

Following are main advantages of T-bills

- (i) Manage cash position with minimum balances,
- (ii) Increased liquidity,
- (iii) Absence of risk of default
- (iv) Market related assured yield,
- (v) Eligible for repos,
- (vi) SLR security,
- (vii) No capital loss,
- (viii) Two-way quotes by DFHI/Primary Dealers (PDs)/Banks.
- (ix) Low transaction cost
- (x) No tax deducted at source
- (xi) Transparency
- (xii) Simplified Settlement

- (xiii) High degree of tradability and active secondary market facilitates meeting unplanned fund requirements.

The PDs have assumed the role of market makers in treasury bills and they regularly provide two-way quotes. This has added to the liquidity and deepened the secondary market of this instrument. Thus, treasury bills have emerged as an effective instrument for dynamic asset-liability management. Apart from liquidating the treasury bills in the secondary market, treasury bills can be used for transactions which will help the fund managers to temporarily deploy or borrow funds without altering their assets portfolio. Due to its mode and periodicity of issue (weekly and fortnightly auctions) as also the existence of a well developed secondary market, the fund manager could build-up a portfolio of treasury bills with varying maturities which will match their volatile liabilities.

3.3 Commercial Bills

A commercial bill is one which arises out of a genuine trade transaction, i.e. credit transaction. When the goods are sold, the seller draws a bill of exchange (BOE) on the buyer to pay a certain amount on a particular date. The buyer then accepts the BOE, signs it and sends it to the seller. The seller on the maturity date presents the BOE to the buyer and collects its payment. It is a basically a negotiable instrument and issued for a short period generally ranging from 3 to 6 months.

Bill financing is the core component of meeting working capital needs of corporates in developed countries. Such a mode of financing facilitates an efficient payment system. The commercial bill is instrument drawn by a seller of goods on a buyer of goods. RBI has pioneered its efforts in developing bill culture in India, keeping in mind the distinct advantages of commercial bills, like, self-liquidating in nature, recourse to two parties, knowing exact date transactions, transparency of transactions etc. The RBI introduced Bills Market Scheme (BMS) in 1952 and the Scheme was later modified into New Bills Market Scheme (NBMS) in 1970 on the recommendation of Narasimham Committee. Under the Scheme, commercial banks can discount with approved institutions (i.e. Commercial Banks, Insurance Companies, Development Financial Institutions, Mutual Funds, Primary Dealers, etc.) the bills which were originally discounted by them provided that the bills should have arisen out of genuine commercial trade transactions. The need for physical transfer of bills has been waived and the rediscounting institution can raise Derivative Usance promissory Notes (DUPNs). These DUPNs are sold to investors in convenient lots and maturities on the basis of genuine trade bills, discounted by the discounting bank. The discounting bank should, *inter alia* comply with the following conditions:

- (i) Bank which originally discounts the bills only draw DUPN.
- (ii) Continue to hold unencumbered usance bills till the date of maturity of DUPN.
- (iii) Matured bills should be substituted by fresh eligible bills.
- (iv) The transactions underlying the DUPN should be *bona fide* commercial or trade transactions.

The interest rate on re-discounting of bills was deregulated in May, 1989. Notwithstanding various benefits accruing to this mode of financing, bill financing is yet to develop on a scale commensurate

with the credit provided by the banks to the commercial sector. The volume of bills finance to total finance is still an insignificant portion. The DUPNs, like commercial bills, are exempted from stamp duty.

Example:

If a bank re-discounted a commercial bill with a face value of ₹ 100/- @ 15% for 2 months will fetch ₹ 97.50, on the basis of the following calculation.

$$\text{Discount} = 100 \times \frac{15}{100} \times \frac{2}{12} = ₹ 2.50$$

However, as the discount amount is paid at front-end.

The yield to the investor or cost to the borrower will be higher than the discount rate in view of the fact that the discounter can deploy the amount of discount received for earning further income. This can be calculated with the following formula:

$$Y = \frac{FV - SV}{SV} \times \frac{\text{Days or months in a year}}{M} \times 100$$

where

Y = Yield

FV = Face Value

SV = Sale Value

M = Period of Discount

Accordingly the Yield as per the data given in the example will be:

$$\frac{100 - 97.50}{97.50} \times \frac{12}{2} \times 100 = 15.385\%$$

3.3.1 Advantages of a developed bill market

A developed bill market is useful to the borrowers, creditors and to financial and monetary system as a whole. The bill market scheme will go a long way to develop the bill market in the country. The following are various advantages of developed bill markets.

- (i) Bill finance is better than cash credit. Bills are self-liquidating and the date of repayment of a bank's loans through discounting or rediscounting is certain.
- (ii) Bills provide greater liquidity to their holders because they can be shifted to others in the market in case of need for cash.
- (iii) A developed bill market is also useful to the banks in case of emergency. In the absence of such a market, the banks in need of cash have to depend either on call money market or on the Reserve Bank's loan window.

- (iv) The commercial bill rate is much higher than the Treasury bill rate. Thus, the commercial banks and other financial institutions with short-term surplus funds find in bills an attractive source of both liquidity as well as profit.
- (v) A developed bill market is also useful for the borrowers. The bills are time-bound, can be sold in the market and carry the additional security in the form of acceptor's signature. Therefore, for the borrowers, the cost of bill finance is lower than that of cash credit.
- (vi) A developed bill market makes the monetary system of the country more elastic. Whenever the economy requires more cash, the banks can get the bills rediscounted from the Reserve Bank and thus can increase the money supply.
- (vii) Development of the bill market will also make the monetary control measures, as adopted by the Reserve Bank, more effective.

3.4 Certificate of Deposits (CDs)

The CDs are negotiable term-deposits accepted by commercial bank from bulk depositors at market related rates. CDs are usually issued in demat form or as a Usance Promissory Note.

(i) Eligibility: All scheduled banks (except RRBs and Local Area Banks) are eligible to issue CDs. It can be also be issued by select all India Financial Institutions. They can be issued to individuals, corporates, trusts, funds and associations. NRIs can also subscribe to CDs but on non-repatriable basis only. In secondary markets such CDs cannot be endorsed to another NRI.

(ii) Term: The CDs can be issued by scheduled commercial banks (excluding RRBs) at a discount to face value for a period from 7 days to one year.

For CDs issued by Financial institutions maturity is minimum 1 year and maximum 3 years.

(iii) Denomination: The CDs can be issued for minimum amount of ₹ 1 lakhs to a single investor and multiples of ₹ 1 lakh thereafter. There is, however, no limit on the total quantum of funds raised through CDs.

(iv) Transferability: CDs issued in physical form are freely transferable by endorsement and delivery. Procedure of transfer of dematted CDs is similar to any other demat securities. There is no lock in period for the CDs.

(v) Others: The CDs are to be reckoned for reserve requirements and are also subject to stamp duty. Banks are prohibited from granting loans against CDs as buy-back of their own CDs.

(vi) Discount: CDs may be issued at a discount on face value. Banks / FIs are also allowed to issue CDs on floating rate basis provided the methodology of compiling the floating rate is objective, transparent and market-based. The issuing bank / FI is free to determine the discount / coupon rate. The interest rate on floating rate CDs would have to be reset periodically in accordance with a pre-determined formula that indicates the spread over a transparent benchmark. The investor should be clearly informed of the same.

(vii) Reserve Requirements: Banks have to maintain appropriate reserve requirements, i.e., Cash Reserve Ratio (CRR) and Statutory Liquidity Ratio (SLR), on the issue price of the CDs.

Just like Commercial Bills, Certificate of Deposit (CD) is a front-ended negotiable instrument, issued at a discount and the face value is payable at maturity by the issuing bank.

Example:

Amount of Issue – ₹ 100

Period - 6 months

Rate of discount – 20%

$$\text{Discount} = 100 \times \frac{20}{100} \times \frac{6}{12} = ₹ 10.00$$

Hence CD will be issued for ₹ 100 – 10 = ₹ 90.00. The effective rate to the bank will, however, be calculated on the basis of the following formula:

$$E = \frac{FV - SV}{SV} \times \frac{\text{Days or months in a year}}{M} \times 100$$

where

E = Effective Yield

FV = Face Value

SV = Sale Value

M = Period of Discount

Accordingly, the Yield as per the data given in the example will be:

$$\frac{100 - 90}{90} \times \frac{12}{6} \times 100 = 22.226\%$$

In terms of the provisions of CD Scheme, banks were allowed to issue CDs to their customers upto an aggregate amount equivalent to 5 per cent of their aggregate deposit. These instruments are subject to payment of stamp duty like the usance promissory notes. Since a CD is eligible for rediscounting in the money market only after 30 days of holding, the maturity period of CDs available in the market can be anywhere between 1 month to one year. A CD is, therefore, another step in filling the gap between Treasury Bills/Commercial Bills and dated securities. Banks also find this instrument suitable to reward its big size depositors with better rate of return as an incentive.

Despite the large size of the primary market for CDs, there has been virtually no activity in the secondary market and the holders keep the CDs till maturity. So long as there is sluggish growth of deposits at administered low rates vis-a-vis the high rates offered by the non-banking non-financial institutions and others, banks in distress for funds will always need CDs at any cost. They may be useful where the average yield on advances is higher than the effective cost of CDs.

3.5 Commercial Paper

Commercial Paper (CP) has its origin in the financial markets of America and Europe. The concept of CPs was originated in USA in early 19th century when commercial banks monopolised and charged high rate of interest on loans and advances. In India, the CP was introduced in January 1990 on the recommendation of Vaghul Committee subject to various conditions. When the process of financial dis-intermediation started in India in 1990, RBI allowed issue of two instruments, viz., the Commercial Paper (CP) and the Certificate of Deposit (CD) as a part of reform in the financial sector. A notable feature of RBI Credit Policy announced on 16.10.1993 was the liberalisation of terms of issue of CP. At present it provides the cheapest source of funds for corporate sector and has caught the fancy of corporate sector and banks. Its market has picked up considerably in India due to interest rate differentials in the inter-bank and commercial lending rates.

CPs are unsecured and negotiable promissory notes issued by high rated corporate entities to raise short-term funds for meeting working capital requirements directly from the market instead of borrowing from banks. Its period ranges from 7 days to 1 year. CP is generally issued at discount to face value and is transferable by endorsement and delivery. The issue of CP seeks to by pass the intermediary role of the banking system through the process of securitisation.

It partly replaces the working capital limits enjoyed by companies with the commercial banks and there will be no net increase in their borrowing by issue of CP.

3.5.1 Role of RBI

As a regulatory body, RBI lays down the policies and guidelines with regard to commercial paper to maintain a control on the operational aspects of the scheme.

- Prior approval of RBI is required before a company can issue CP in the market.
- RBI controls the broad timing of the issue to ensure orderly fund-raising.
- Every issue of CP launched by a company, including roll-over will be treated as fresh issue and the issuing company will be required to seek prior permission from RBI, before each roll-over.

The CPs can be issued by all non-banking (financial as well as non-financial) companies and All-India Financial Institutions. The instrument is instantly advantageous to the issuer and the investor. The issue of CPs does not involve bulky documentation and its flexibility with the opportunities can be tailored to meet the cash flow of the issuer. A highly rated company can raise cheaper funds than from the financing bank while the investor can deploy its short-term surplus at relatively high return. The secondary market for CPs ensures liquidity and the compulsory credit rating imparts inherent strength to the issuer's ability to meet the obligations on maturity. The bank as managers or dealers of the instrument gets fees to supplement their income. Bank can also invest their surplus short-term funds in CP.

3.5.2 Timing of CP

The timing of the launch of the CP issue would be indicated by RBI while giving its permission, to ensure an orderly approach to the market.

3.5.3 Denomination and size of CP

Denomination of CP note	–	₹5 lacs or multiples thereof.
Maximum size of CP issue	–	100% of the issuer's working capital (fund based) limits (determined by the consortium leader).

The entire approved quantum of CP can be issued on a single date or in parts on different dates, within two weeks of the Reserve Bank of India's approval, subject to the condition that the entire amount of issue matures on the same date.

3.5.4 Period of CP

Minimum currency	–	7 days from the date of issue.
Maximum currency	–	One year from the date of issue.

The entire approved amount should be raised within a period of 2 weeks from the date on which issuer opens the issue for subscription.

Each CP issue (including roll-over) has to be treated as a fresh issue has to seek permission from RBI.

3.5.5 Mode of CP

CP has to be issued at a discount to face value.

Discount rate has to be freely determined by the market.

3.5.6 Negotiability of CP

CP (being usance promissory note) would be freely negotiable by endorsement and delivery.

3.5.7 Underwriting/co-acceptance of CPs

The CP issue cannot be underwritten or co-accepted in any manner. Commercial Banks, however, can provide standby facility for redemption of CPs on the maturity date.

3.5.8 Issue expenses

The issue of CP would be subject to payment of stamp duty. All issue expenses such as dealer's fees, issuing and paying agent's fees, rating agency fees, charges levied by banks for providing redemption standby facilities and any other charges connected with the issue of CPs are to be borne by the issuer.

3.5.9 The issuer

The CP issuer can be a Company incorporated under the Companies Act subject to some requirements.

3.5.10 Benefits of Commercial Paper

CPs have been introduced in the Indian market so as to provide a diversified source of funding to the borrowers as well as an additional investment option to the investors. CPs can now be issued as a low cost alternative to bank financing to meet a part of working capital requirements.

(A) Benefits to the Issuer – The following are major benefits to issuer of CP

- (i) **Low interest expenses:** The interest cost associated with the issuance of CP is normally expected to be less than the cost of bank financing, as among other things, it is related to the inter-corporate money market rate, which in normal times is within the cost of bank finance.
- (ii) **Access to short term funding:** CP issuance provides a company with increased access to short term funding sources. By bringing the short term borrower into direct contact with investors, the CP market will, to some extent, disintermediate the established role of banks and pass on the benefit to both issuers and investors.
- (iii) **Flexibility and liquidity:** CP affords the issuer increased flexibility and liquidity in matching the exact amount and maturity of its debt to its current working capital requirement.
- (iv) **Investor recognition:** The issuance of CP provides the issuer with favourable exposure to major institutional investors as well as wider distribution of its debt.
- (v) **Ease and low cost of establishment:** A CP programme can be established with ease at a low cost, once the basic criteria have been satisfied.

(B) Benefits to the Investor – The following are major benefits to investor of CP

- (i) **Higher yield:** Higher yields are expected to be generally obtainable on CP than on other short term money market instruments like bank deposits. Investment managers are increasingly looking to match investible excess cash with higher yielding securities as compared to those presently available in the market.
- (ii) **Portfolio diversification:** Commercial Paper provides an attractive avenue for short term portfolio diversification.
- (iii) **Flexibility:** CPs can be issued for periods ranging from 15 days to less than one year, thereby affording an opportunity to precisely match cash flow requirements.
- (iv) **Liquidity:** Liquidity in CP is generally provided by a dealer offering to buy it back from an investor prior to maturity, for which a market quote will be available. The investment in CP will therefore be quite liquid.

Difference between Commercial Bill and Commercial Paper

Commercial Bill	Commercial Paper
Commercial Bill arises from sale transactions. Banks finance commercial bills. Usually the bills consist of an invoice	Commercial paper is an unsecured and discounted promissory note issued to finance the short-term credit needs of large

drawn on the buyer, the documents to title to goods and a bill of exchange. The bills are given to the bank for advancing money against sale of goods. Commercial Bill financing is post sale finance. The Bill of Exchange may be on D/P (document against Payment) or D/A (document against acceptance) terms.

institutional buyers. Banks, corporations and foreign governments commonly use this type of funding.



4. CASH RESERVE RATIO (CRR) AND STATUTORY LIQUIDITY RATIO (SLR)

(i) Cash Reserve Ratio (CRR)

CRR is the amount of reserve which banks have to keep it with Reserve Bank of India (RBI). The current CRR rate is 4%. However, this rate may change from time to time as per the discretion of the RBI. So, CRR is basically a fraction of the total amount of deposits collected from the customers and kept as reserve either in cash or as deposits with the central bank. CRR is prescribed according to the guidelines of the central bank of a country.

The basic purpose is to ensure that banks do not run out of cash to meet the demands of their depositors. CRR is a crucial monetary policy tool and is used for controlling money supply in an economy.

Example :

A depositor deposits ₹ 10000 in a bank. Out of ₹ 10000, the bank keeps ₹ 400 as CRR. This works as a type of contingency fund to ward off any payment crises in future.

(ii) Statutory Liquidity Ratio (SLR)

SLR is the amount of reserve which banks have to keep it with themselves. Apart from Cash Reserve Ratio (CRR), banks have to maintain a certain portion of their deposits in the form of liquid assets like cash, gold and non-mortgaged securities.

Further, Banks which subscribe to Treasury bills, issued by RBI on behalf Government, qualifies their SLR requirements. There is a reporting Friday in which Banks have to report to the RBI every alternate Friday their SLR maintenance. If they fail to make such payments, they have to pay penalties for failing to maintain SLR as mandated. The current SLR is 18.75%. However, this rate may change from time to time as per the discretion of the RBI.

Example :

Government comes out with a tax free bond worth ₹ 5000 crore, which RBI issues on behalf of the government. State bank of India subscribes ₹ 500 crore. This whole amount will qualify as SLR.



5. DETERMINATION OF INTEREST RATES

Call money rates were regulated in the past by the RBI or by a voluntary agreement between the participants through the intermediation of the Indian Banks Association (IBA). The interest rates have been deregulated and left to the market forces of demand for; and supply of, short-term money as part of the financial sector reforms.

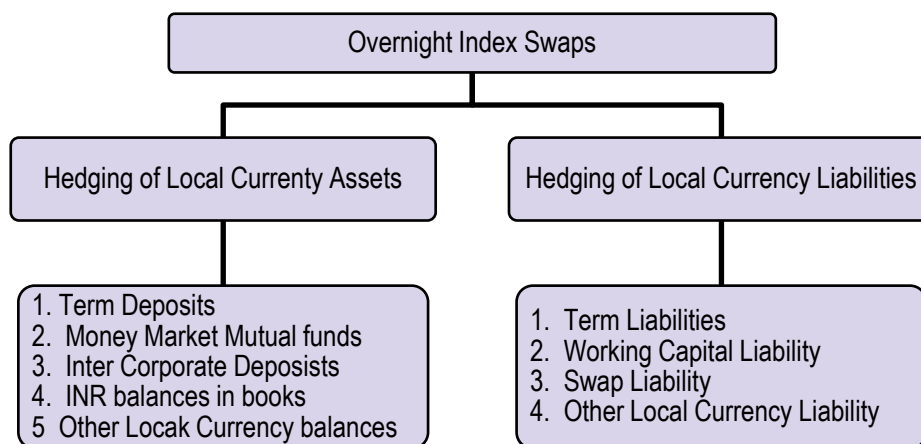
The call money market witnessed turbulence in the recent past when the rates shot up to as high as 130 per cent. The reasons for increase in volatility in the call money market, amongst others, include advance corporate tax payments, investors' interest in primary and secondary capital markets including the units issued by mutual funds, large withdrawals on banks' credit lines, imprudent practices of banks, and developments in the foreign exchange market. Banks were reported to have invested in government securities by borrowing on call to earn the spread when call rates were low.

Issuers, Instruments and Investors in Money Market

Issuer	Instrument	Issuance maturity	Investors
Central Government	GOI secs	2 to 10 years	Banks, LIC, GIC, UTI, FIs, FIIS, MFs, MMMFs, PFs, pension funds, corporates, NBFCs, & RBI
Central Government	T-bills	3 months to 1 year	Banks, UTI, LIC, GIC, PFs, MFs, MMMFs, pension funds, corporates, NBFCs & RBI
State Government	State Government Securities	5 to 10 years	Banks, UTI, LIC, GIC, FIs, PFs, MFs, MMMFs, pension funds, corporates & NBFCs.
Government Agencies	Government Guaranteed Bonds	5 to 10 years	Banks, UTI, LIC, GIC, FIs, PFs, MFs, MMMFs, pension funds, corporates & NBFCs.
PSUs	PSU Bonds	5 to 10 years	Banks, UTI, LIC, GIC, FIs, MFs, MMMFs, NBFCs & corporates
Private sector corporates	Corporate Debentures	1 to 12 years	UTI, other MFs, LIC, GIC, FIs, MMMFs & corporates
Public & Private sector Corporates Banks and FIs	Commercial paper	15 days to less than one year	Banks, MFs, FIs, MMMFs, & corporates
	Certificates of deposit	3 months (banks) 1-3 years (FIs)	Banks, FIs, MFs, MMMFs, & corporates

(i) Money Market – MIBOR (Thomson Reuters)

Overnight Call Money rate in India is published by Reuters and known as “MIBOR” (Mumbai Interbank Offered Rate). MIBOR stands for overnight Call money rate in India which is getting fixed by Thomson Reuters every day. MIBOR is having an alternate leg which is known as OIS (Overnight Index Swaps). Overnight Index Swaps refers to hedging of local currency in local currency books and in local country which effectively means Hedging of INR denominated Assets/ (Liabilities) by an Indian Corporate in INR books and in India. OIS also means say Hedging of USD denominated Assets/ (Liabilities) by an American Corporate in USD books in NY markets.



(ii) What is 'LIBOR'?

LIBOR i.e. (London Interbank Offered Rate) or ICE LIBOR (previously BBA LIBOR) is a benchmark rate that some of the world's leading banks charge each other for short-term loans. It stands for Intercontinental Exchange London Interbank Offered Rate and serves as the first step to calculating interest rates on various loans throughout the world. LIBOR is administered by the ICE Benchmark Administration (IBA), and is based on five currencies: U.S. dollar (USD), Euro (EUR), pound sterling (GBP), Japanese yen (JPY) and Swiss franc (CHF), and serves seven different maturities: overnight, one week, and 1, 2, 3, 6 and 12 months. There are a total of 35 different LIBOR rates each business day. The most commonly quoted rate is the three-month U.S. dollar rate.

BREAKING DOWN 'LIBOR'

LIBOR (or ICE LIBOR) is the world's most widely-used benchmark for short-term interest rates. It serves as the primary indicator for the average rate at which banks that contribute to the determination of LIBOR may obtain short-term loans in the London interbank market. Currently there are 11 to 18 contributor banks for five major currencies (US\$, EUR, GBP, JPY, CHF), giving rates for seven different maturities. A total of 35 rates are posted every business day (number of currencies x number of different maturities) with the 3-month U.S. dollar rate being the most common one (usually referred to as the “current LIBOR rate”).

LIBOR or ICE LIBOR's primary function is to serve as the benchmark reference rate for debt instruments, including government and corporate bonds, mortgages, student loans, credit cards; as well as derivatives such as currency and interest swaps, among many other financial products.

For example, take a Swiss franc-denominated Floating-Rate Note (or floater) that pays coupons based on LIBOR plus a margin of 35 basis points (0.35%) annually. In this case, the LIBOR rate used is the one-year LIBOR plus a 35 basis point spread. Every year, the coupon rate is reset in order to match the current Swiss franc one-year LIBOR, plus the predetermined spread.

If, for instance, the one-year LIBOR is 4% at the beginning of the year, the bond will pay 4.35% of its par value at the end of the year. The spread usually increases or decreases depending on the credit worthiness of the institution issuing debt.

Another prominent trait of LIBOR or ICE LIBOR is that it helps to evaluate the current state of the world's banking system as well as to set expectations for future central bank interest rates.

ICE LIBOR was previously known as BBA LIBOR until February 1, 2014, the date on which the ICE Benchmark Administration (IBA) took over the administration of LIBOR. (Source : Investopedia)

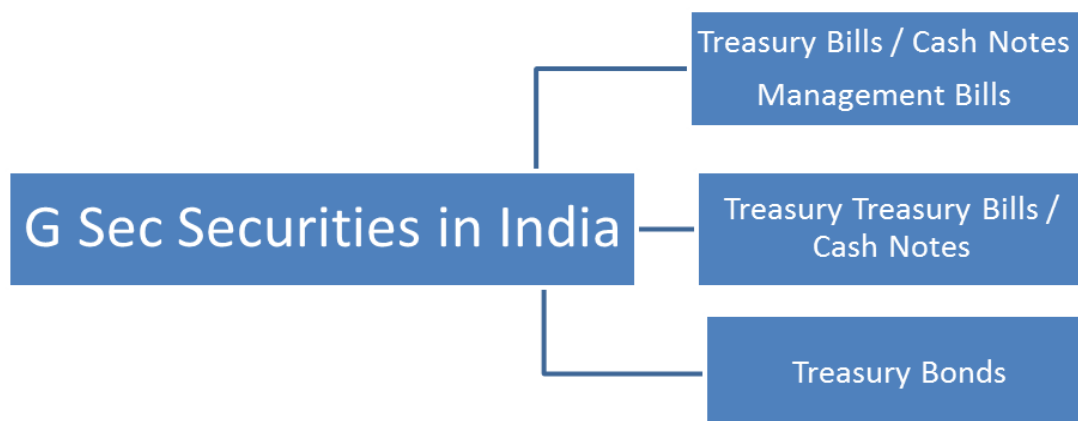


6. MONEY MARKET INSTRUMENTS: GOVERNMENT SECURITIES

The Reserve Bank of India issues securities on behalf of the Government. The term Government Securities includes Central Government Securities, State Government Securities and Treasury Bills. The different types of Government Securities are –

Dated Securities	Zero Coupon Bonds or Deep Discount Bonds	Floating Rate Bonds	Capital Indexed Bonds
Issued at par value	Issued at discount to face value	Issued at face value	Issued at face value
Interest or coupon rate is fixed at the time of issuances	Do not carry any interest	Interest rate is fixed % over a predetermined floating rate benchmark which may be MIBOR or INBMK curve	Interest Rate is reckoned as a % over Inflation benchmark may be WPI or CPI at the time of issuance.
The tenor of the security is fixed	The tenor of the security is fixed	The tenor of the security is fixed	The tenor of the security is fixed
The security is redeemed at face	The security is redeemed at face	The security is redeemed at face	The security is redeemed at face

value on its maturity date	value on its maturity date plus Zero coupon interest on the security	value on its maturity date	value on its maturity date
----------------------------	--	----------------------------	----------------------------



7. RECENT DEVELOPMENT IN MONEY MARKET

7.1 Debt Securitization

The buzzword in the money market is now debt securitisation, which refers to converting retail loans into whole sale loan and their reconverting into retail loans. For example, a bank lends ₹ 10 lakhs each to 300 borrowers as part of its loan portfolio. The total debt thus on the books of the bank will be ₹ 30 crores. By way of securitisation, the bank can break the entire portfolio of loans/debt of ₹ 30 crores into a paper of ₹ 300 each for instance, and market it in the secondary market to investors. The philosophy behind the arrangement is that an individual body cannot go on lending sizable amount for about a longer period continuously but if the loan amount is divided in small pieces and made transferable like negotiable instruments in the secondary market, it becomes easy to finance large projects having long gestation period.

The experiment has already been initiated in India by the Housing Development Finance Corporation (HDFC) by selling a part of its loan to the Infrastructure Leasing and Financial Services Ltd. (ILFS) and has therefore become a pacesetter for other kinds of debt securitisation as well.

The Industrial Credit and Investment Corporation of India (ICICI) as well as other private financial companies have been trying similar deals for lease rentals. Some finance companies are also following the same route for financing promoters contribution for projects. The HDFC has entered into an agreement with ILFS to securitise its individual housing loan portfolio to the extent of ₹ 100 crores.

Debt Securitisation will thus provide liquidity to the instrument. As market maker, ILFS will quote a bid and offer a price for the paper. Given the scarcity of resource and to provide flexibility to investors, innovative financing techniques such as debt securitisation which will mobilise additional resources through a wider investor base, is a step in the right direction.

A major trend in the international financial markets in recent years has been towards securitisation of long dated assets, held by them as security/mortgage against credit to customers.

7.2 Money Market Mutual Funds (MMMFs)

One of the recent developments in the sphere of money market is the establishment of Money Market Mutual Funds, the guidelines of which have been made public by the Reserve Bank of India. Money Market Mutual Funds (MMMFs) can be set up by the banks and public financial institutions. There can also be Money Market Deposit Accounts (MMDAs).

(i) **Limit:** The limit for raising resources under the MMMF scheme should not exceed 2% of the sponsoring bank's fortnightly average aggregate deposits. If the limit is less than ₹ 50 crores for any bank, it may join with some other bank and jointly set up MMMF. In the case of public financial institutions, the limit should not exceed 2% of the long term domestic borrowings as indicated in the latest available audited balance sheets.

(ii) **Eligibility:** MMMFs are primarily intended for individual investors including NRIs who may invest on a non-repatriable basis. MMMFs would be free to determine the minimum size of the investment by a single investor.

(iii) **Minimum rate of return:** There is no guaranteed minimum rate of return.

(iv) **Lock in period:** The minimum lock in period would be 46 days.

(v) **Deployment of capital:** The resources mobilised by MMMFs should be invested exclusively in various money market instruments.



8. REPURCHASE OPTIONS (REPO.), REVERSE REPURCHASE AGREEMENT (REVERSE REPO) AND READY FORWARD (RF) CONTRACTS

The term Repurchase Agreement (Repo) and Reverse Repurchase Agreement (Reverse Repo) refer to a type of transaction in which money market participant raises funds by selling securities and simultaneously agreeing to repurchase the same after a specified time generally at a specified price, which typically includes interest at an agreed upon rate. Sometimes it is also called *Ready Forward Contract* as it involves funding by selling securities (held on Spot i.e. Ready Basis) and repurchasing them on a forward basis.

8.1 Difference between Repo and Reverse Repo

Following are major differences between Repo and Reverse Repo

- (a) Repo rate is the rate at which Reserve Bank of India (RBI) lends to Commercial Banks for a short period of time against Government Securities. On the other hand, Reverse Repo is the rate at which Commercial Banks lend to RBI.
- (b) A transaction is called a Repo when viewed from the perspective of the seller of securities (the party acquiring funds) and Reverse Repo when described from the point of view of the supplier of funds. Thus, whether a given agreement is termed a Repo or a Reverse Repo depends largely on which party initiated the transaction.
- (c) The purpose of Repo is to fulfill the deficiency of funds. While, the purpose of Reverse repo is to make sure that there is liquidity in the economy.
- (d) The Repo rate is comparatively high in comparison to Reverse Repo rate.
- (e) The Repo rate strives to contain inflation in the economy. The Reverse repo aims to control money supply in the economy.
- (f) Repo is based on Repurchase Agreement i.e. there will be an agreement between two parties on the condition that one party will sell securities to the other on the promise that it will be bought back by him after a certain period of time. On the other hand, Reverse repo is based on the Reverse Repurchase Agreement which is just the opposite of whatever has been explained above.

8.2 Characteristics of Repo

- (i) **Origin:** Repo transactions are of recent origin which has gained tremendous importance due to their short tenure and flexibility to suit both lender and borrower. Under these transactions the borrower places with lender certain acceptable securities against funds received and agrees to reverse this transaction on a pre-determined future date at agreed interest cost.
- (ii) **Hybrid Instrument:** In many respects, Repos are hybrid transactions that combine features of both secured loans and outright purchase and sale transactions but do not fit clearly into their classification.
- (iii) **Repo rates:** The lender or buyer in a Repo is entitled to receive compensation for use of the funds provided to the counterparty. This is accomplished by setting the negotiated repurchase price over the initial sale price, the difference between the two representing the amount of interest or Repo rate owed to the lender. The Repo rate is negotiated by the counterparties independently of the coupon rate or rates of the underlying securities and is influenced by overall money market conditions. In India, Repo rates are determined on the basis of expected call money rates during a reserve mark-up period.

(iv) **Period:** Repo's are usually arranged with short-term maturity – overnight or a few days. However, the minimum period of Repo in India is fixed at one day.

(v) **Interest:** The interest on such transactions is market determined and built in the structure of the Repo.

(vi) **Eligibility:** The transactions can be undertaken by commercial banks, financial institutions, brokers, DFHI.

(vii) **Hair Cut:** The use of margins or haircuts in valuing repo securities, and the use of mark-to-market provisions are examples of Repo features that typically are characteristics of secured lending arrangements but are rarely found in outright purchase and sale transactions.

(viii) **Prohibition:** At present Repo transactions have been prohibited in all securities except treasury bills. However, Nand Karni panel set up for examining transactions in PSU bonds and UTI units have recognised the importance of this instrument as a money market instrument and recommended its re-introduction.

8.3 Role of RBI

The RBI intervenes in the market as and when required by conducting repos (ready forward purchases) through its two subsidiaries, namely, Securities Trading Corporation of India (STCI) and Discount and Finance House of India (DFHI). The central bank banned these transactions between banks following their misuse to divert funds from the banks to the stock market and reintroduced the same in April, 1992. The RBI has permitted repos in dated securities, and reverse repo transactions by non-bank subsidiary general ledger (SGL) account holders in the lean season credit policy announced in April, 1997. Non-bank entities holding SGL accounts can lend their surplus money to banks by entering into a reverse repurchase agreement or reverse repo. These entities entering into a reverse repo with banks purchase (permitted) repo securities from banks with a commitment to sell the same at an agreed future date and price.

When there is a spurt in call rates, the RBI intervenes through STCI/DFHI by conducting these repos to inject the required liquidity. STCI and DFHI are market-makers in dated GOI secs and T-bills. They give a two-way quote for the securities which they make the market for. The bid, or the buying rate, is always lower than the ask, or selling rate, for a given security. The spread between bid and ask (or offer) rate accounts for the transaction cost and normal profit from operations. The RBI intervenes to prevent the diversion of investment funds to the call money market.

Example

Bank A, which is short of cash, can sell its repo securities to Bank B or STCI or DFHI at ₹ 96.25 with a commitment to repurchase them at ₹ 96.75 after 14 days. The difference between the sale price and the repurchase price or the spread represents the interest rate on the borrowed money.

The Repo buyer's rights to trade the securities during the term of the agreement, as it represents a transfer of ownership that typically does not occur in collateralised lending arrangements.

The amount of interest earned on funds invested in a Repo determined as follows:

$$\text{Interest earned} = \text{Funds Invested} \times \text{Repo Rate} \times \text{Number of Days}/365$$

For example, if ₹ 1 crore is for 3 days @ 5% would yield interest return of ₹ 0.04 lakhs.

$$1,00,00,000 \times 0.05 \times 3/365 = ₹ 4110$$

Illustration

Bank A enters into a Repo for 14 days with Bank B in 12% GOI Bonds 2017 at a rate of 5.25% for ₹5 Crore. Assuming that the clean price is 99.42, initial margin be 2% and days of accrued interest be 292, you are required to determine:

- Dirty Price
- Start Proceeds (First Leg)
- Repayment at Maturity (Second Leg)

Note: Number of days in a year is 360.

Answer

(a) Dirty Price

$$= \text{Clean Price} + \text{Interest Accrued}$$

$$= 99.42 + 100 \times \frac{12}{100} \times \frac{292}{360} = 109.1533$$

(b) First Leg (Start Proceed)

$$= \text{Nominal Value} \times \frac{\text{Dirty Price}}{100} \times \frac{100 - \text{Initial Margin}}{100}$$

$$= ₹5,00,00,000 \times \frac{109.1533}{100} \times \frac{100-2}{100} = ₹5,34,85,117 \text{ say } ₹5,34,85,000$$

(c) Second Leg (Repayment at Maturity)

$$= \text{Start Proceed} \times \left(1 + \text{Repo rate} \times \frac{\text{No. of days}}{360}\right)$$

$$= ₹5,34,85,000 \times \left(1 + 0.0525 \times \frac{14}{360}\right) = ₹5,35,94,199$$

In India, the repo market in Government securities and PSU bonds became very active in 1980s, and the deals were generally interbank. While certain regulatory restrictions were put in place in 1987, in the aftermath of securities scam, RBI imposed a ban on inter-bank repos in 1992 in all instruments except TBs. Since then RBI has made several relaxations in regard to Repo Transactions.

The conditions imposed by RBI in regard to repo transactions are:

- (i) The banks should enter into Repo transactions only in respect of TBs of all maturities, notified Government of India dated securities, and private corporate bonds/PSU bonds which are in dematerialised form and the transactions are done in recognised Stock Exchanges;
- (ii) Repo transactions should be entered only with commercial and co-operative banks and Primary Dealers. However, non-bank entities who are holders of SGL Account with RBI can enter into Reverse Repo transactions with banks/Primary Dealers in TBs, notified Government of India stocks, debentures/PSU bonds;
- (iii) The purchase/sale price should be in alignment with the ongoing market rates;
- (iv) No sale of securities should be affected unless such securities are actually held by them in their own investment portfolio;
- (v) Immediately on sale, the corresponding amount should invariably be deducted from the investment account of the banks;
- (vi) The minimum period of the Repo should be one day; and
- (vii) The securities under Repo should be marked to market on the balance sheet date.

DFHI/STCI/PDS are very active in Repo market and the volume of such transactions has shown substantial increase when the call money rates move up beyond a particular level. Of late, RBI has been conducting Repo auctions for 3/4 days to mop-up the excess liquidity released to the system through reduction of CRR/Intervention in the forex market.

Repo transactions are structured to suit the requirements of both the borrowers and the lender of funds and have become extremely popular mode of raising/investing short-term funds. Further, a SLR surplus and CRR deficit bank can use the repo deals as a convenient way of adjusting SLR/CRR positions simultaneously. The Repo is a convenient instrument for Asset-Liability management.

"Non-banking institutions like corporates, mutual funds and financial institutions can go to repo (repurchase) market for meeting their short-term funds or securities requirement".

Of late the Reserve Bank has been making efforts to develop the repo market in the country. It has initiated a series of measures to popularize and widen the participation in the repo market.

The measures include:

- permission to non-bank participants to undertake repo and reverse repo transactions,
- reduction in the minimum maturity for repo transactions to one day and offering even State government securities for undertaking repos.

The repo (repurchase) market is mainly a buyback arrangement.

Under such an arrangement the seller sells specified securities with an agreement to repurchase the same at a mutually decided future date and a price.

Similarly, the buyer purchases the securities with an agreement to resell the same to the seller on an agreed date in future at a prefixed price.

This is done mainly to bridge the short-term gap of either cash flow or securities (to meet SLR — statutory liquidity ratio — requirements).



9. DAY COUNT CONVENTION

Day Count Convention defines the way in which interest accrues over time. Generally, we know the interest is earned for some reference period, (for example, the time between coupon payments), and we are interested in calculating the interest earned over some other period.

In other words, Day count convention specifies the number of days that a year contains according to the bond market. The number of days in a year is important for the calculation of the interest that has been accrued on the bond. However, the day count convention is not followed uniformly around the world. The trader in the Bond Market must have the knowledge of the type of convention being used in a particular market as each market follows its own convention. Further, day count conventions can be segregated into three components:

- The year is assumed to be composed of 360 days
- The year is assumed to be composed of 365 days
- The year is assumed to be composed of the actual number of days i.e. 365 or 366 in a leap year

So, Day Count Convention refers to the method used for arriving at the holding period (number of days) of an instrument to calculate the accrued interest. The various types of day count conventions are explained as follows:

- **30/360** convention means that irrespective of the actual number of days in a month, the number of days in a month is taken as 30 and the number of days in a year is taken as 360. Indian Bond Market, mortgage-backed securities use the 30/360-day count convention
- **Actual/365** uses the actual number of days in a month, whereas the number of days in a year is taken as 365 days. Indian Money Market instruments use this convention. For example, Treasury bond or G- Sec bonds etc.
- **Actual/Actual** convention uses the actual number of days in the month and the actual number of days in the year, i.e. 366 days for a leap year. Indian corporate bonds use Actual/Actual day count convention
- **Actual/360** counts the actual number of days in a month, but uses 360 as the number of days in the year. This convention is used mainly for commercial paper, T – Bills and other short term debt instrument.

The day count convention method has been illustrated below with the help of following example:

	Day Count Convention			
Field	30/360	Actual/360	Actual/365	Actual/Actual*
Starting Date	01-May-18	01-May-18	01-May-18	01-May-18
Settlement Date	01-Aug-18	01-Aug-18	01-Aug-18	01-Aug-18
Coupon Rate (%)	10%	10%	10%	10%
Face Value	100	100	100	100
No. of Days	90	92	92	92
Accrued Interest	2.5000	2.5556	2.52055	2.52055

* 2018 is not a leap year so 365 days in a year have been taken for the interest calculation.

SEBI has clarified certain aspects relating to Day Count Convention, which are enumerated as below:

- (i) If the interest payment date falls on a holiday, the payment may be made on the following working day however the dates of the future coupon payments would be as per the schedule originally stipulated at the time of issuing the security. In other words, the subsequent coupon schedule would not be disturbed merely because the payment date in respect of one particular coupon payment has been postponed earlier because of it having fallen on a holiday.

This is illustrated with the help of the following example:

Date of Issue of Corporate bonds : July 01, 2016

Date of Maturity : June 30, 2018

Date of coupon payments : January 01 and July 01

Coupon payable : semi-annually

In this case, January 01, 2017 is a Sunday, thus the coupon would be payable on January 02, 2017 i.e. the next working day. However, the calculation for payment of interest will be only till December 31, 2016, which would have been the case if January 01, 2017 were not a holiday. Also, the next dates of payment would remain July 01, 2017 and January 01, 2018 despite the fact that one of the interest payment was made on January 02, 2017.

- (ii) In order to ensure consistency for interest calculation, a uniform methodology shall be followed for calculation of interest payments in the case of leap year, which shall be as follows:

In case of a leap year, if February 29 falls during the tenor of a security, then the number of days shall be reckoned as 366 days (Actual/Actual day count convention) for a whole one year period, irrespective of whether the interest is payable annually, half yearly, quarterly or

monthly etc. It is thus emphasized that for a half yearly interest payment, 366 days would be reckoned twice as the denominator; for quarterly interest, four times and for monthly interest payment, twelve times.

This is illustrated with the help of the following example:

Date of issue of corporate bonds : January 01, 2016

Coupon payable : semi-annually

Date of coupon payments : July 01 and January 01

In the above example, in case of the leap year (i.e., 2016), 366 days would be reckoned as the denominator (Actual/Actual), for payment of interest, in both the half year periods i.e. Jan 01, 2016 to Jul 01, 2016 and Jul 01, 2016 to Jan 01, 2017.

- (iii) In order to ensure uniformity for payment of interest/redemption with respect to debt securities, it has been decided that interest/redemption payments shall be made only on the days when the money market is functioning in Mumbai.