

Sales Overview

Year

- 2019
- 2020
- 2021

Month

- Jan
- Feb
- Mar
- Apr
- May
- Jun
- Jul
- Aug
- Sep
- Oct
- Nov
- Dec

Customer City

All

Sub Category

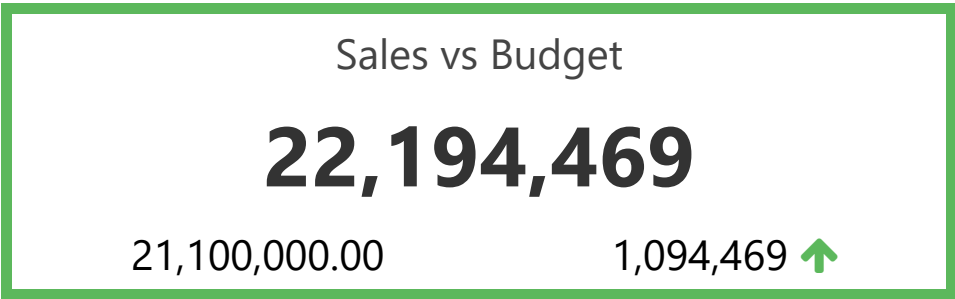
All

Category

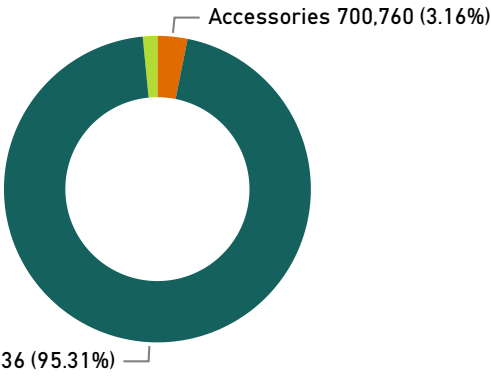
All

Product Name

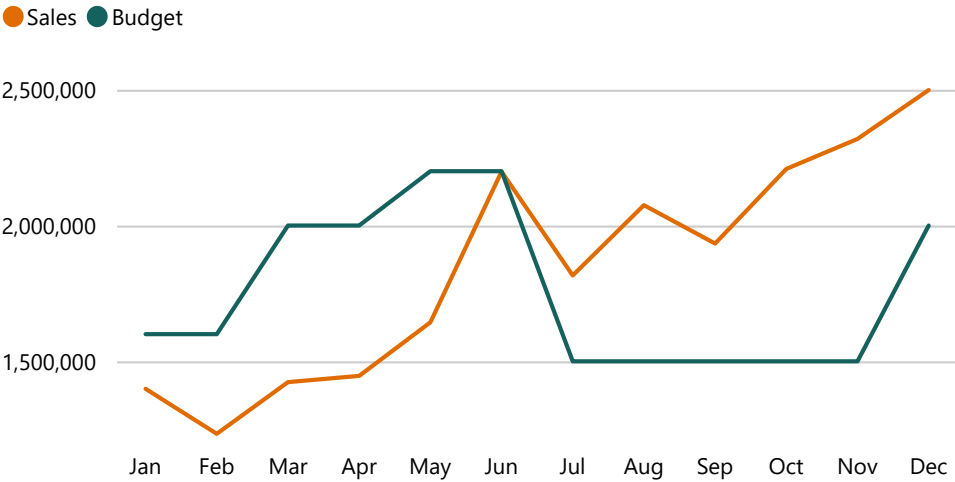
All



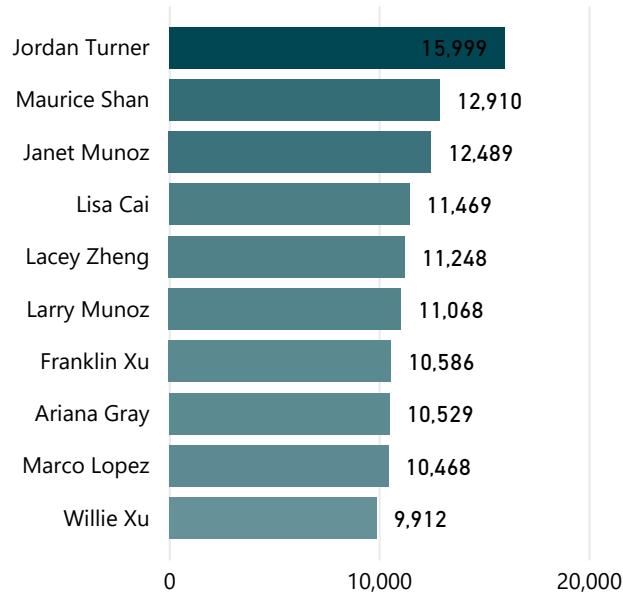
Sales by Product Category



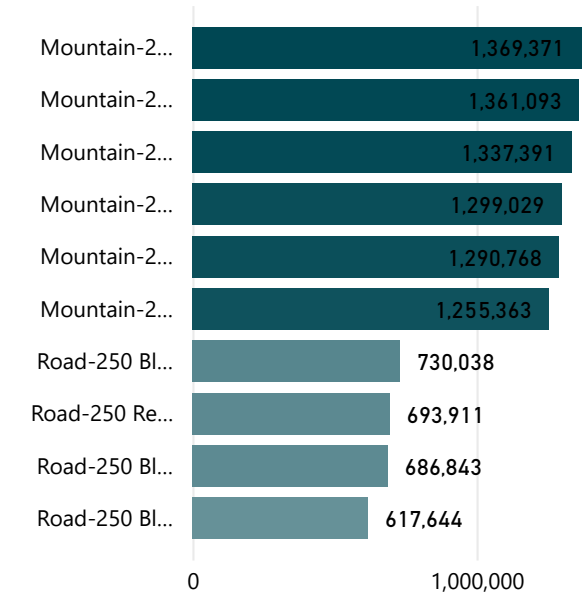
Sales and Budget by Month



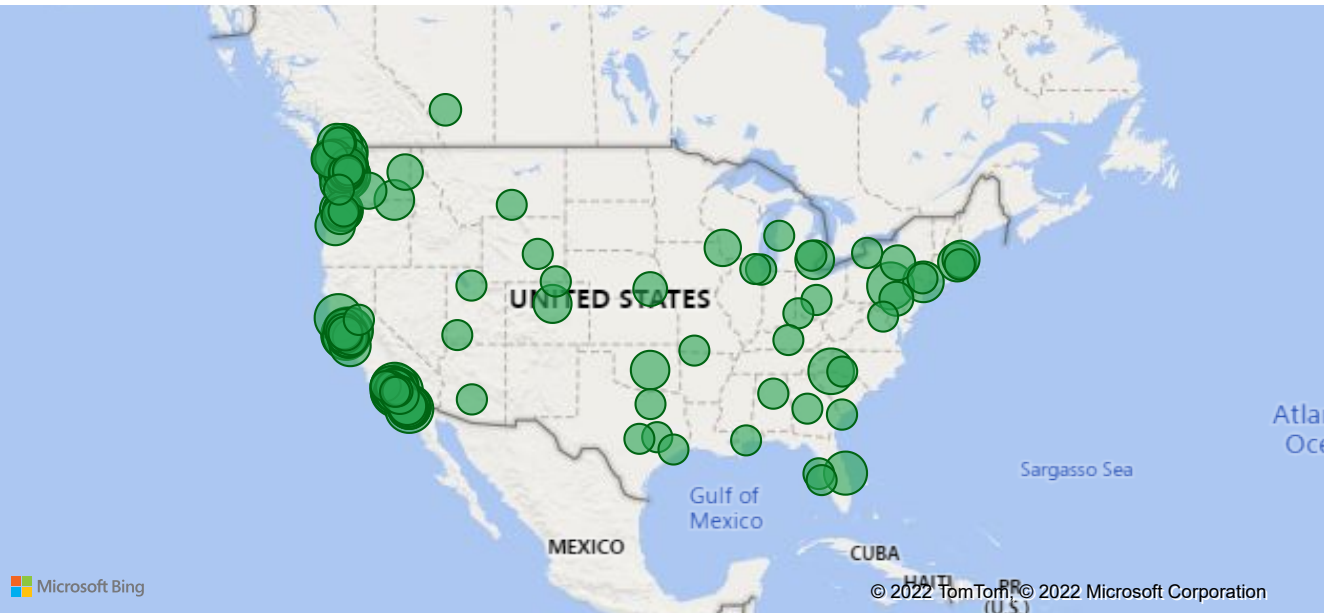
Top 10 Customers by Sales



Top 10 Products by Sales



Sales by Customer City



Customer Details

Year

201920202021

Month

JanFebMarAprMayJunJulAugSepOctNovDec

Customer City

All

Sub Category

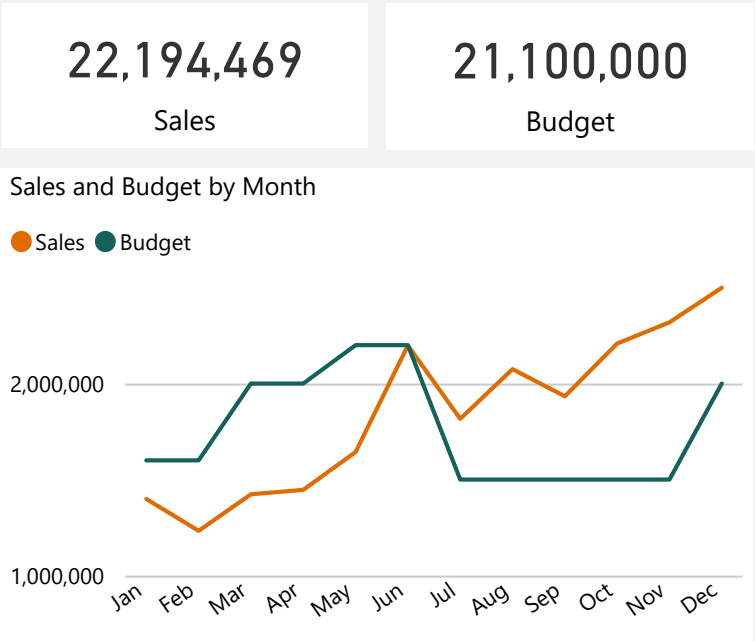
All

Category

All

Product Name

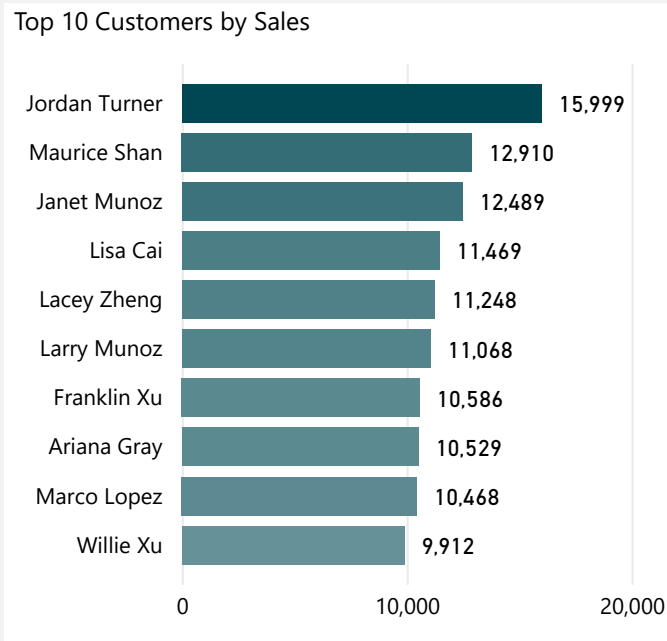
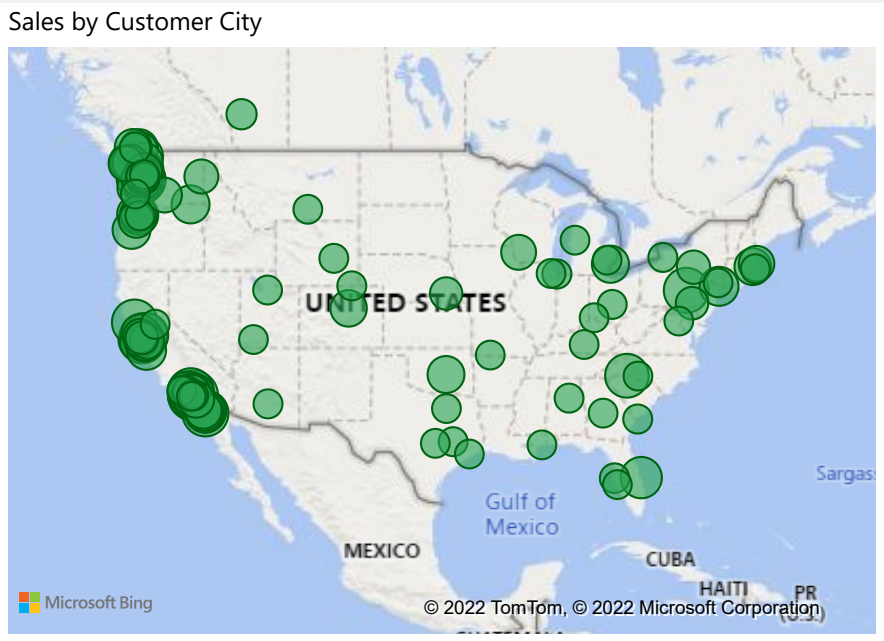
All



Sales and Budget by Month

Sales

Budget



Customer	Jan	Feb	Mar	Apr	May	Jun	Jul	Aug	Sep	Oct	Nov	Dec	Total
Jordan Turner	2,377	2,443			2,355		540	2,433	540		5,311		15,999
Maurice Shan	4,885		2,322				1,269		2,384			2,049	12,910
Janet Munoz	4,876		3,122							2,419	2,071		12,489
Lisa Cai				708	811	554		2,588	2,049	2,428		2,330	11,469
Lacey Zheng	2,462					594	549	2,419			2,805	2,419	11,248
Larry Munoz	2,320				575	540		2,384	2,049		781	2,419	11,068
Franklin Xu								2,182	2,334	1,274	2,419	2,377	10,586
Ariana Gray		2,502					575		2,413		2,620	2,419	10,529
Marco Lopez		2,330							2,433			5,705	10,468
Willie Xu			777			2,071	2,375			2,295	2,393		9,912
Katrina Tang			2,443			2,440	2,433	2,480					9,796
Nichole Nara	2,482			2,494	2,322						2,419		9,717
Kaitlyn Henderson		2,508		2,295						2,398		2,515	9,716
Gabriella Collins	2,443					4,774		2,478					9,696
Margaret He	2,500			2,423	2,340						2,428		9,691
Randall Dominguez	4,864			2,355						2,469			9,688
Adriana Gonzalez	2,488		2,382		2,320					2,452			9,662
Total	1,398,749	1,233,081	1,423,390	1,446,358	1,643,471	2,198,338	1,816,234	2,074,983	1,933,673	2,208,453	2,318,876	2,498,862	22,194,469

Product Details

Year

201920202021

Month

JanFebMarAprMayJunJulAugSepOctNovDec

Customer City

All

Sub Category

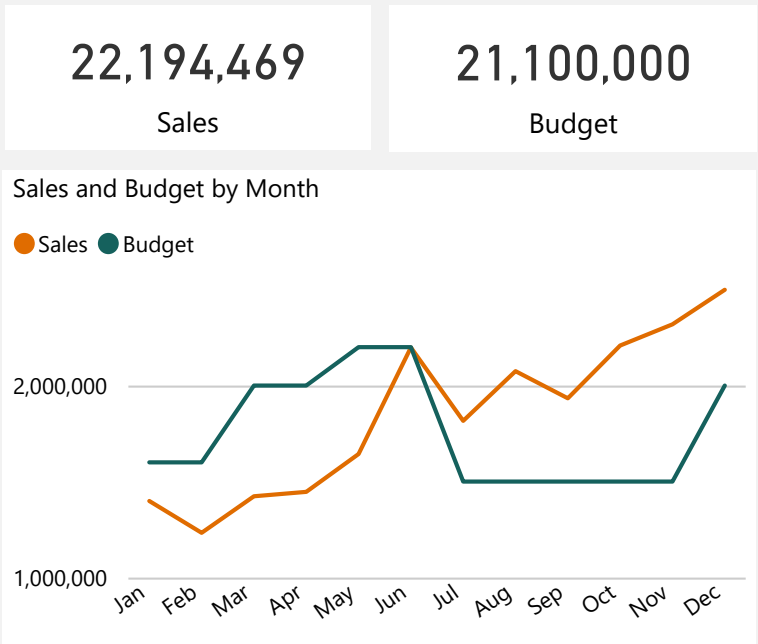
All

Category

All

Product Name

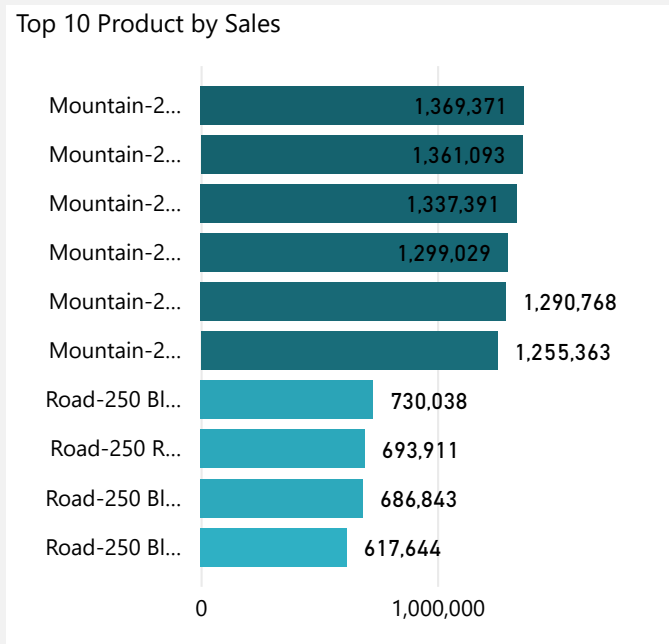
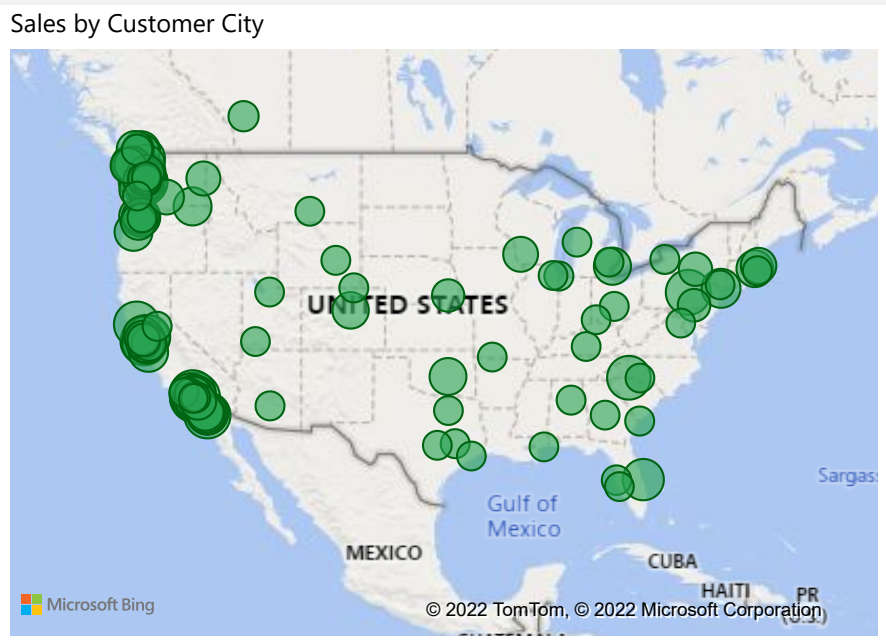
All



Sales and Budget by Month

Sales

Budget



Category	Jan	Feb	Mar	Apr	May	Jun	Jul	Aug	Sep	Oct	Nov	Dec	Total
Accessories	49,421	46,246	55,339	51,722	57,877	62,527	58,002	59,737	58,523	66,168	67,268	67,930	700,760
All-Purpose Bike Stand	3,021	2,544	3,180	4,134	3,816	3,816	2,703	2,862	2,862	4,929	3,657	2,067	39,591
Bike Wash - Dissolver	549	477	580	541	549	668	747	612	485	557	700	755	7,219
Fender Set - Mountain	3,495	2,967	3,319	3,715	3,737	4,220	4,418	3,583	3,649	4,242	4,616	4,660	46,620
Hitch Rack - 4-Bike	3,960	2,520	4,200	2,160	3,000	3,120	2,400	3,120	3,240	3,360	4,560	3,720	39,360
HL Mountain Tire	3,150	3,185	3,990	3,010	4,480	4,165	4,410	4,130	3,955	3,885	5,565	4,935	48,860
HL Road Tire	2,836	2,315	2,152	2,673	2,380	2,086	2,478	2,380	2,021	2,608	2,021	2,021	27,971
Hydration Pack - 70 oz.	2,695	2,365	3,519	3,079	3,079	3,189	3,519	3,849	3,684	3,024	3,849	4,454	40,308
LL Mountain Tire	1,674	1,724	1,649	1,699	1,624	2,124	1,799	1,899	1,974	2,174	1,399	1,799	21,541
LL Road Tire	1,655	1,569	1,891	1,891	1,612	1,934	1,805	2,063	1,612	2,321	2,042	2,042	22,436
ML Mountain Tire	2,579	2,429	3,239	2,669	3,089	3,239	3,179	2,699	3,179	2,969	2,639	2,909	34,818
ML Road Tire	1,374	1,574	1,799	1,574	2,324	1,949	1,749	2,324	1,524	2,199	2,049	2,699	23,141
Mountain Bottle Cage	1,349	1,179	1,369	1,429	1,608	1,938	1,768	1,908	1,808	1,808	1,818	2,248	20,230
Mountain Tire Tube	1,098	1,143	1,317	1,198	1,307	1,332	1,372	1,238	1,332	1,372	1,292	1,442	15,444
Patch Kit/8 Patches	538	534	545	602	618	639	614	641	584	719	634	639	7,307
Road Bottle Cage	755	890	998	1,016	1,160	1,591	1,259	1,474	1,384	1,690	1,456	1,717	15,391
Road Tire Tube	786	680	754	782	790	750	870	820	666	854	806	902	8,480
Total	1,398,749	1,233,081	1,423,390	1,446,358	1,643,471	2,198,338	1,816,234	2,074,983	1,933,673	2,208,453	2,318,876	2,498,862	22,194,469