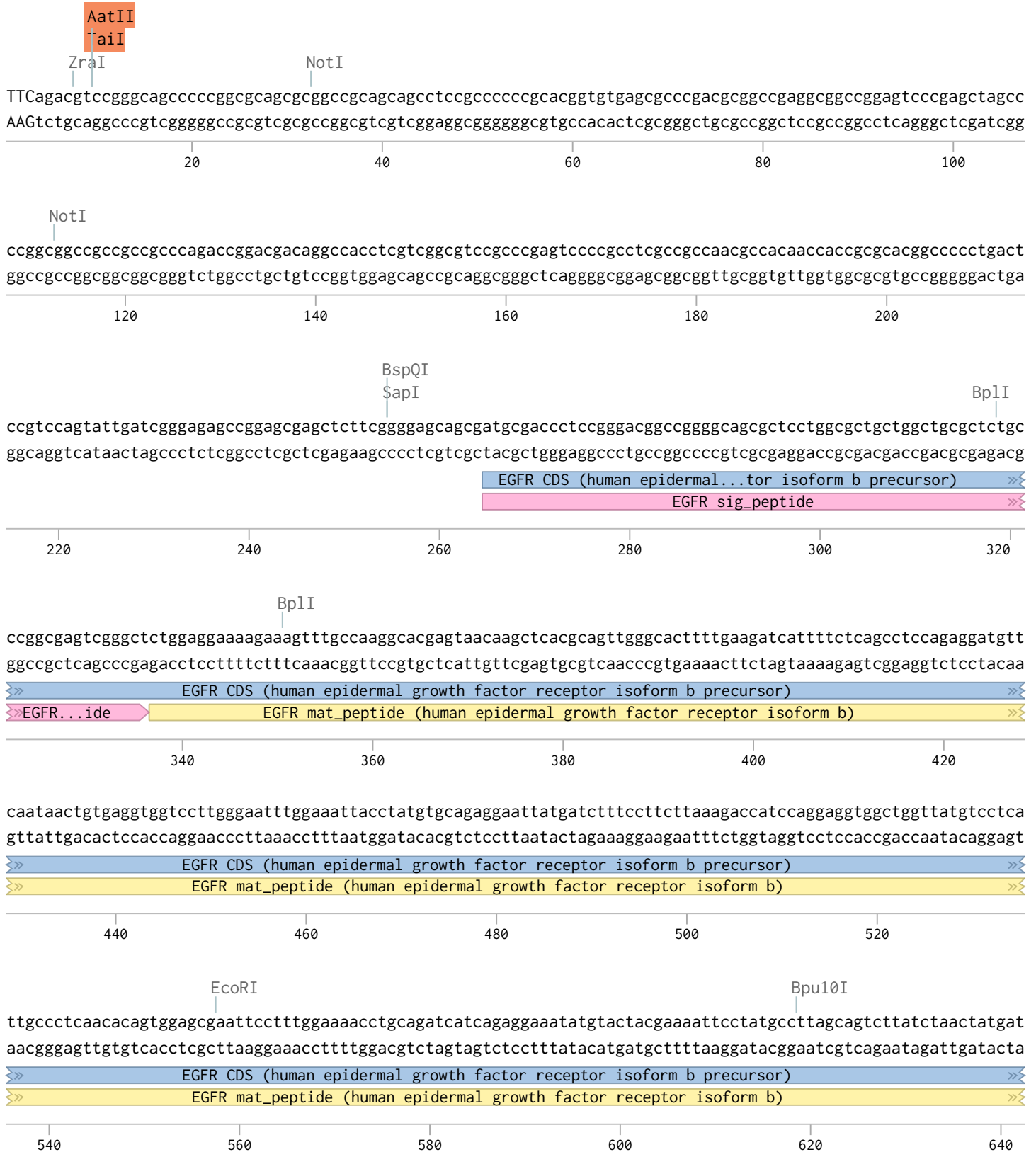
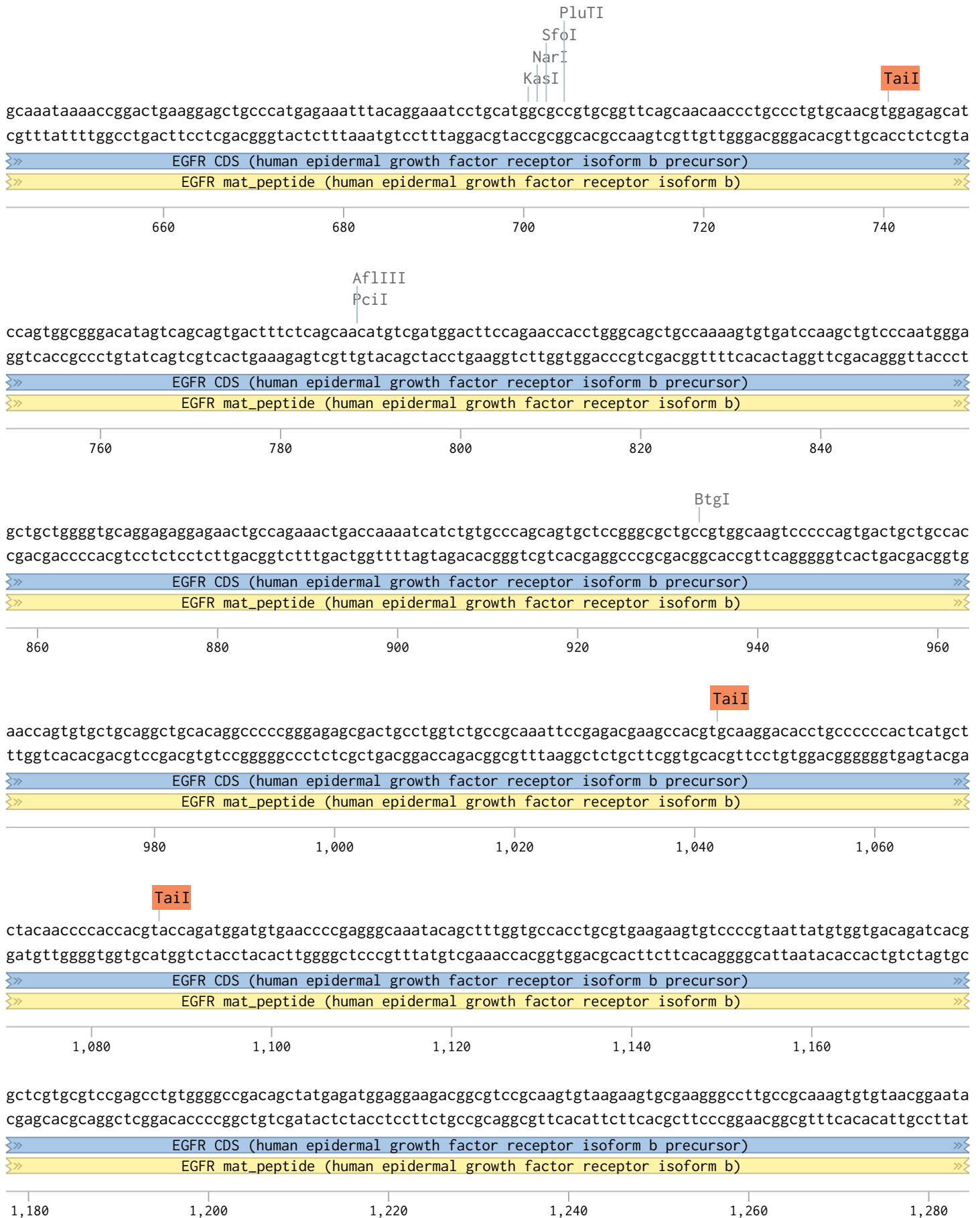
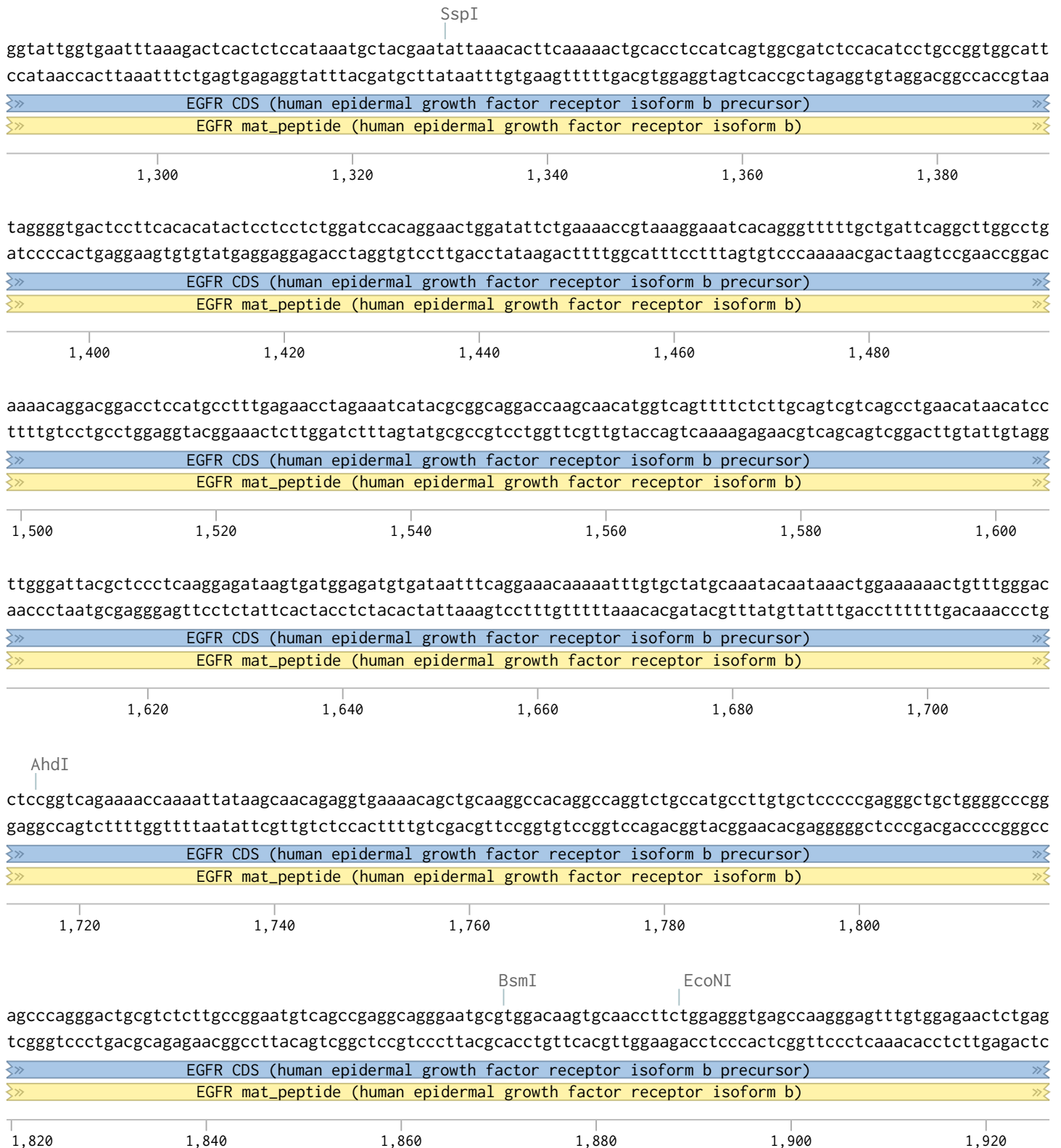
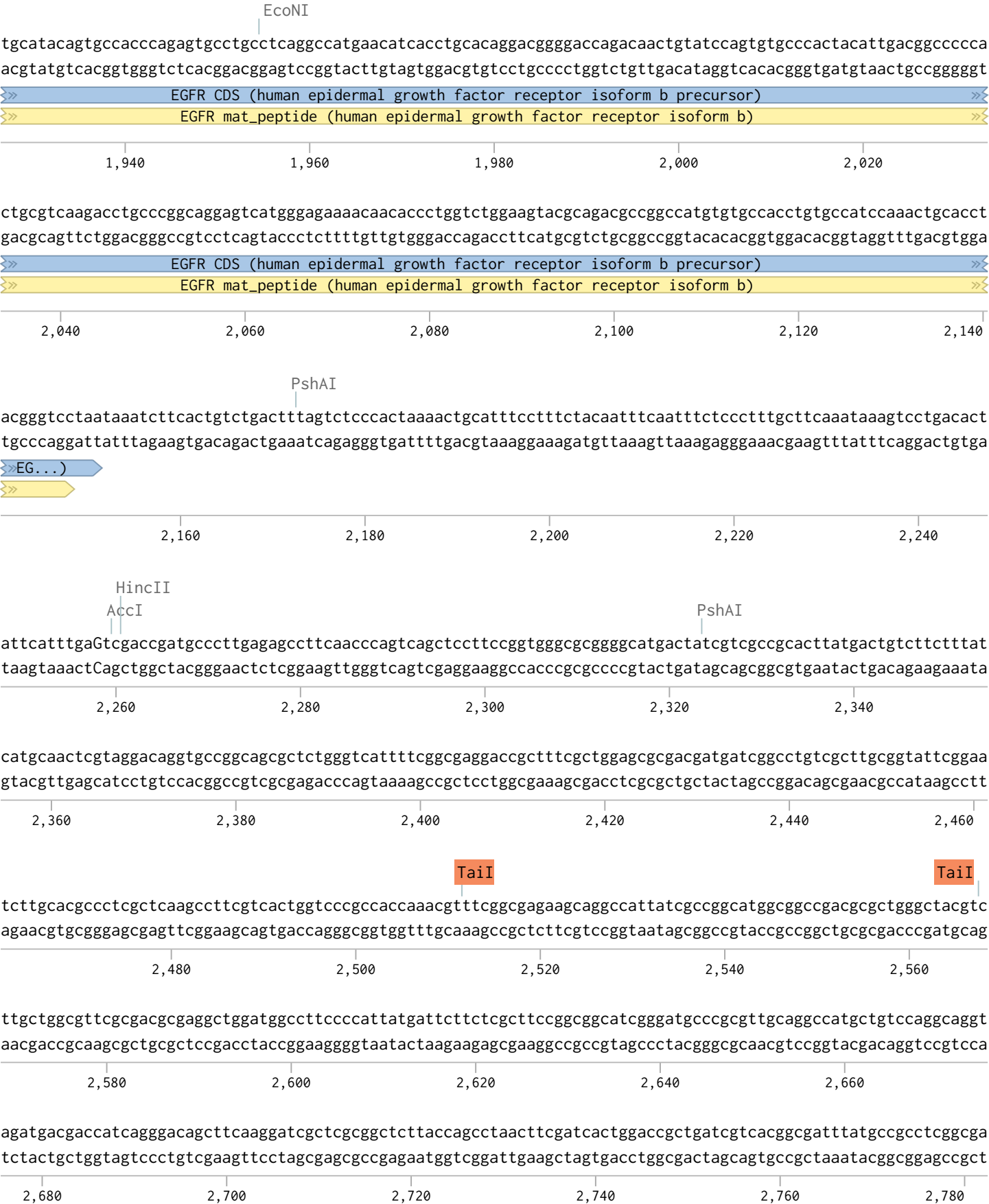


pBR322_EGFR (6014 bp)

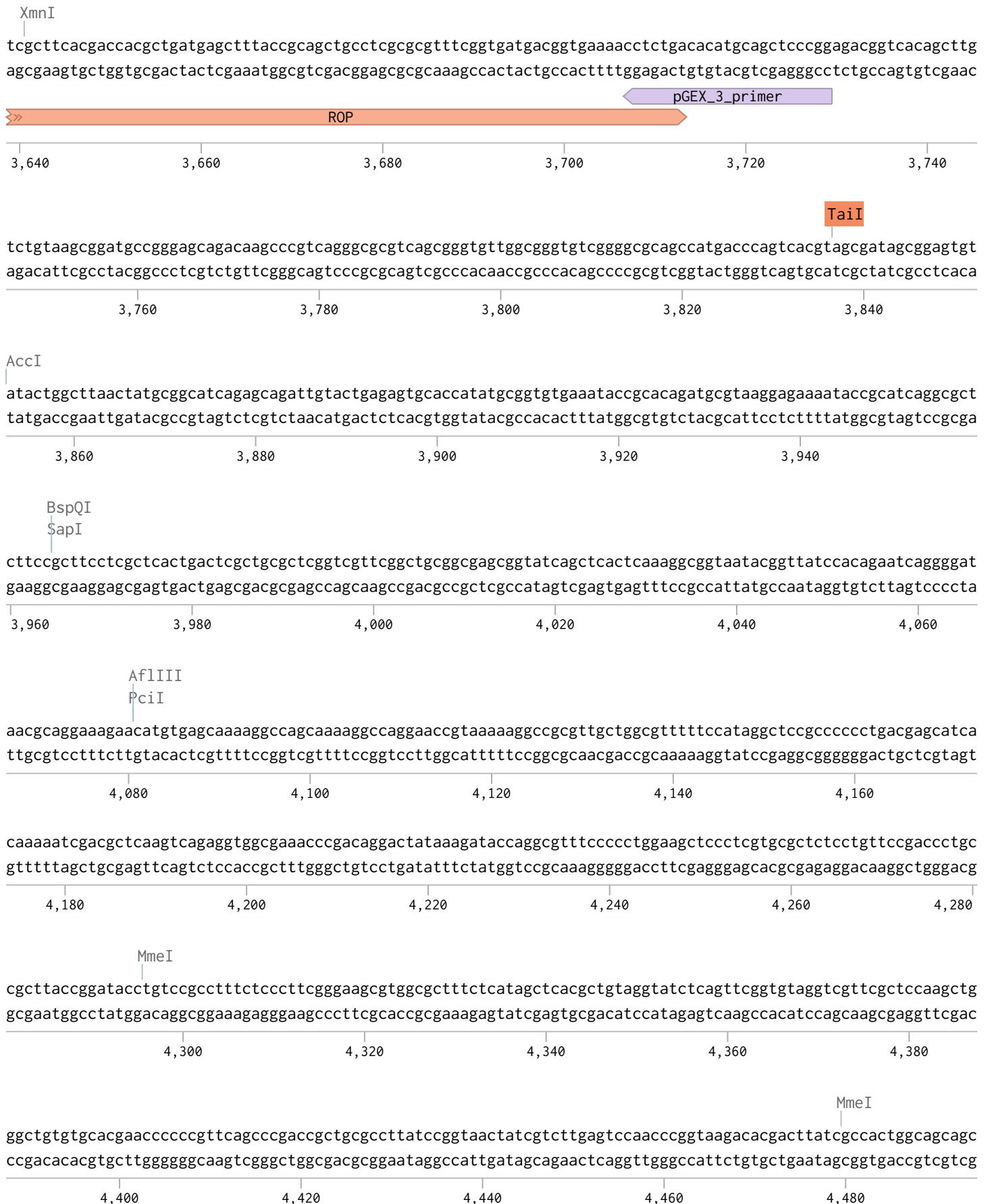












cactggtaacaggattagcagagcgaggtatgtaggcggtgctacagagttcttgaagtgggtggcctaactacggctacactagaaggacagtatttggatatctgcg
gtgaccattgtcctaatactgctcgtccatacatccgccacgatgtctcaagaacttcaccaccggattgatgccgatgtgatcttctgtcataaacatagacgc

4,500

4,520

4,540

4,560

4,580

4,600

ctctgctgaagccagttaccttcgaaaaagagttgtagctcttgatccggcaaacaccacccgctggtagcgggtgtttttgtttgcaagcagcagattacg
gagacgacttcgggtcaatggaagccttttctcaaccatcgagaactaggccgtttgtttgggtggcgaccatcgccacaaaaaacaacgttcgtcgtctaattgc

4,620

4,640

4,660

4,680

4,700

TaiI

cgcagaaaaaaggatctcaagaagatcctttgatcttttctacggggtctgacgctcagtggaaacgaaaactcacgttaagggttttggatcatgagattatcaaa
gcgtcttttttcttagagttcttctaggaactagaaaagatgccccagactcgagtcaccttgcttttgagtgcattccctaaaaccagtactctaattagttt

4,720

4,740

4,760

4,780

4,800

aaggatcttcacctagatccttttaaattaaaaatgaagttttaaatcaatctaaagtatatatgagtaaacttggtctgacagttaccaatgcttaatacgtgagg
ttcctagaagtggatctaggaaaatttaatttttacttcaaaatttagttagatttcatatatactcatttgaaccagactgtcaatggttacgaattagtcactcc

Ampicillin

4,820

4,840

4,860

4,880

4,900

4,920

AhdI

cacctatctcagcgatctgtctatttcgttcacatagttgcctgactccccgtcgtgtagataactacgatacgggagggcttaccatctggccccagtgctgca
gtggatagagtcgctagacagataaagcaagtaggtatcaacggactgaggggcagcacatctattgatgctatgccctcccgaatggttagaccggggtcacgacgt

Ampicillin

4,940

4,960

4,980

5,000

5,020

atgataccgcgagaccacgctcacgggtccagatttatcagcaataaaccagccagccgaaggccgagcgcagaagtggctcctgcaactttatccgcctccat
tactatggcgctctgggtgagtgaggccaggtctaaatagtcgttatgttgctggctcgccctccggctcgcgtcttcaccaggacgttgaaataggcggaggta

Ampicillin

5,040

5,060

5,080

5,100

5,120

TaiI

ccagtctattaattgttgccggaagctagagtaagtagttcgccagttaatagtttgcgcaacgttggttgccattgctgcaggcatcgtggtgtcacgctcgtcgt
ggtcagataattaacaacggcccttcgatctcatcattcaacgggtcaattatcaaacgcgttgcaacaacggttaacgacgtccgtagcaccacagtcgagcagca

Ampicillin

5,140

5,160

5,180

5,200

5,220

5,240

ttggtatggcttcattcagctccggttcccaacgatcaaggcgagttacatgatccccatgttggtgcaaaaaagcggtagctccttcggctcctccgatcgttgtc
aaccataccgaagtaagtcgaggccaagggttgctagttccgctcaatgtactaggggttacaacacgtttttcgccaatcgaggaagccaggaggctagcaacag

Ampicillin

5,260

5,280

5,300

5,320

5,340

agaagtaagtggccgcagtggtatcactcatggttatggcagcactgcataattctcttactgtcatgccatccgtaagatgcttttctgtgactggtagtactc
tcttcattcaaccggcgtcacaatagtgagtaccaataaccgtcgtgacgtattaagagaatgacagtacggtaggcattctacgaaagacactgaccactcatgag

<< Ampicillin >>

5,360

5,380

5,400

5,420

5,440

HincII

aaccaagtcattctgagaatagtgtatgcggcgaccgagttgctcttgcggcggtcaacacgggataataccgcgccacatagcagaactttaaaagtgtcatca
ttggttcagtaagactcttatcacatacgccgctgggtcaacgagaacgggcccagttgtgccctattatggcgcggtgtatcgtcttgaatcttcacgagtagt

<< Ampicillin >>

5,460

5,480

5,500

5,520

5,540

5,560

TaiI

XmnI

ttggaaaacgttcttcggggcgaaaactctcaaggatcttaccgctgttgagatccagttcgatgtaaccactcgtgcacccaactgatcttcagcatctttact
aaccttttgcaagaagccccgttttgagagttcctagaatggcgacaactctaggtcaagctacattgggtgagcacgtgggttgactagaagtcgtagaaaatga

<< Ampicillin >>

5,580

5,600

5,620

5,640

5,660

SspI

ttcaccagcgtttctgggtgagcaaaaacaggaaggcaaaatgccgaaaaaagggaataagggcgacacggaaatgttgaaactcatactcttctttttcaata
aagtggctcgcaaagaccactcgtttttgtccttcggttttacggcggtttttcccttattcccgtgtgcctttacaacttatgagtatgagaaggaaaaagtat

<< Ampicillin >>

5,680

5,700

5,720

5,740

5,760

TaiI

TaiI

ttattgaagcatttatcagggttattgtctcatgagacgtacctggctgaaaaacgccgctggaaaaagcgaaagacgtgcggatacatatttgaatgtatttag
aataaacttcgtaaatagtccaataacagagtactctgcatggaccgacttttttgccgacgttttttcgctttctgcacgcctatgtataaacttacataaatc

SECUENCIA DE LA PROTEÍNA INTRODUCIDA

AmpR_promoter

5,780

5,800

5,820

5,840

5,860

5,880

AatII

TaiI

ZraI

aaaaataaacaatatggggttcgcgcacatttccccgaaaagtgccacctgacgtctaagaaccattattatcatgacattaacctataaaaataggcgatcac
tttttatttgtttatcccaaggcgctgtaaaggggttttcacggtggactgcagattcttttgtaataatagtactgtaattggatatttttatccgcatagtg

5,900

5,920

5,940

5,960

5,980

EcoRI

gaggccctttctgtcttcaagAA
ctccgggaaagcagaagtctT

6,000

6,010

DESCRIPTION

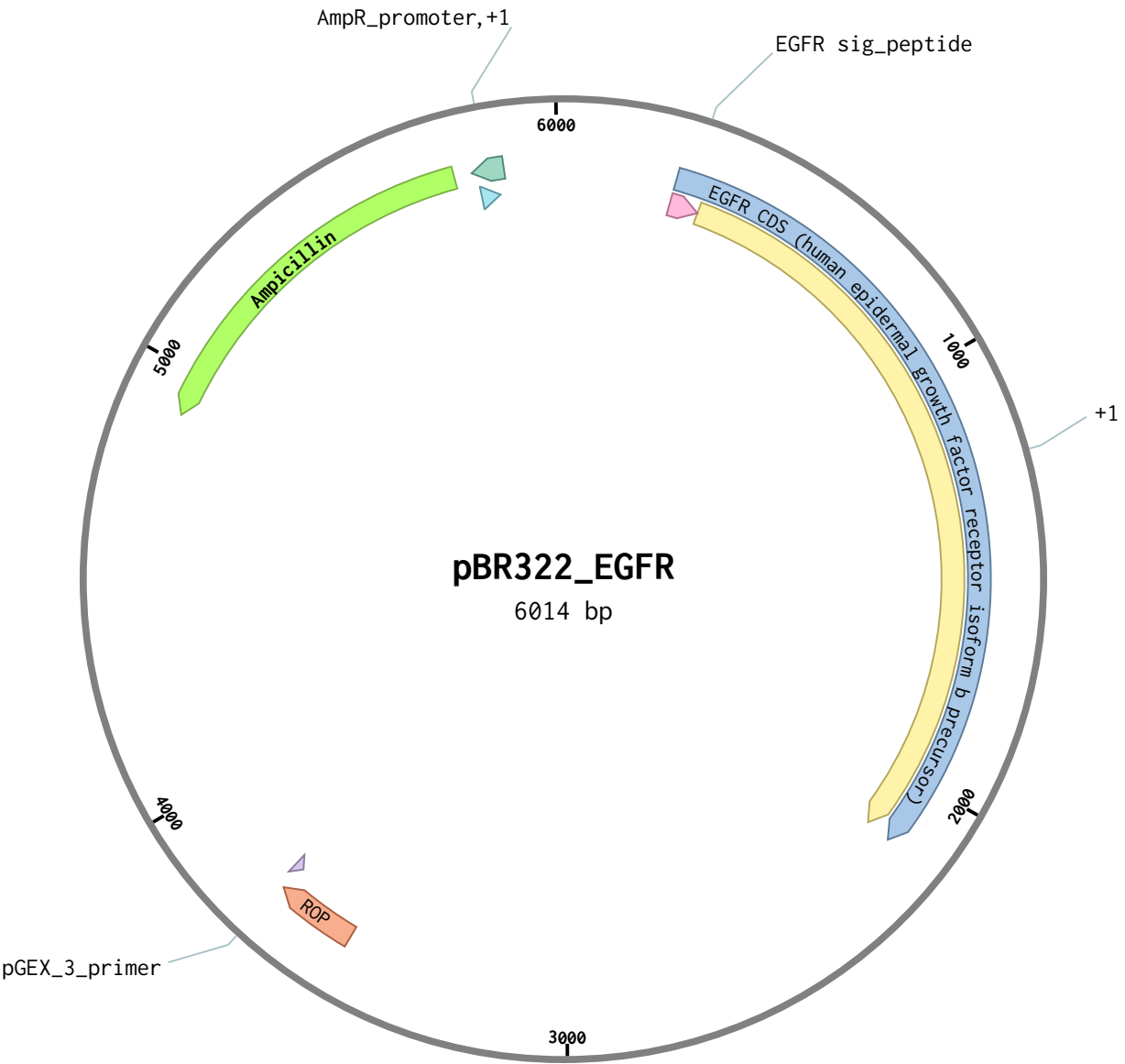


5 000	6 000	6 010
-------	-------	-------

SPLIT WORKSPACE

ROP

pBR322_EGFR (6014 bp)



RERERENCIAS:

Chmielewska SJ, Skłodowski K, Piktel E, Suprewicz Ł, Fiedoruk K, Daniluk T, Wolak P, Savage PB, Bucki R. NDM-1 Carbapenemase-Producing Enterobacteriaceae are Highly Susceptible to Ceragenins CSA-13, CSA-44, and CSA-131. *Infect Drug Resist*. 2020;13:3277-3294

<https://doi.org/10.2147/IDR.S261579>

- OMS. Resistencia a los antibióticos. 2020 Julio 31 <https://www.who.int/es/news-room/fact-sheets/detail/resistencia-a-los-antibióticos>

- Current landscape in the discovery of novel antibacterial agents. Vila J, Moreno-Morales J, Ballesté-Delpierre C. *Clin Microbiol Infect*. 2020 May;26(5):596-603. doi: 10.1016/j.cmi.2019.09.015. Epub 2019 Sep 28. <https://www.sciencedirect.com/science/article/pii/S1198743X19305002?via%3Dihub>

- Ribosomally encoded antibacterial proteins and peptides from *Pseudomonas*. Ghequire MG, De Mot R. *FEMS Microbiol Rev*. 2014 Jul;38(4):523-68. doi: 10.1111/1574-6976.12079. Epub 2014 Jul 3. <https://academic.oup.com/femsre/article/38/4/523/754873>

- Vetterli, Stefan U; Moehle, Kerstin; Robinson, John A. Synthesis and antimicrobial activity against *Pseudomonas aeruginosa* of macrocyclic chairpin peptidomimetic antibiotics containing N-methylated amino acids. *Bioorganic Medicinal Chemistry*, 2016. 24(24):6332-6339. DOI: <https://doi.org/10.1016/j.bmc.2016.05.027>

- Sequence Manipulation Suite: 2020 Junio 14. Valid XHTML 1; Valid CSS. https://www.bioinformatics.org/sms2/rev_trans.html

- Nicolau D. Clinical and economic Implications of antimicrobial resistance for the management of community-acquired respiratory tract Infections. *J Antimicrob Chemother* 2002; 50 Suppl S1: 61-70.

- Martínez JL, Baquero F, Andersson DI. Predicting antibiotic resistance. *Nat Rev Microbiol* 2007; 5(12): 958-65.
- Virgin HW. In vivo veritas: pathogenesis of infection as it actually happens. *Nat Immunol* 2007; 8(11): 1143-7.
-
- Ben Haj Khalifa A, Moissenet D, Vu Thien H, Khedher M. Les facteurs de virulence de *Pseudomonas aeruginosa*: mécanismes et modes de régulations. *Ann Biol Clin* 2011; 69(4): 393-403.
- Paz Zarza V M, Mordani Mangwani S, Martínez Maldonado A, Hernández Álvarez D, Gálvez Solano G S, Vázquez López R. **Rev. chil. infectol. vol.36 no.2 Santiago Apr. 2019**<http://dx.doi.org/10.4067/S0716-10182019000200180>