



50.73K

Active License

17.41

Average Duration in Months

1.03M

Expired License

Date

1/2/2002



10/1/2024



Status

All

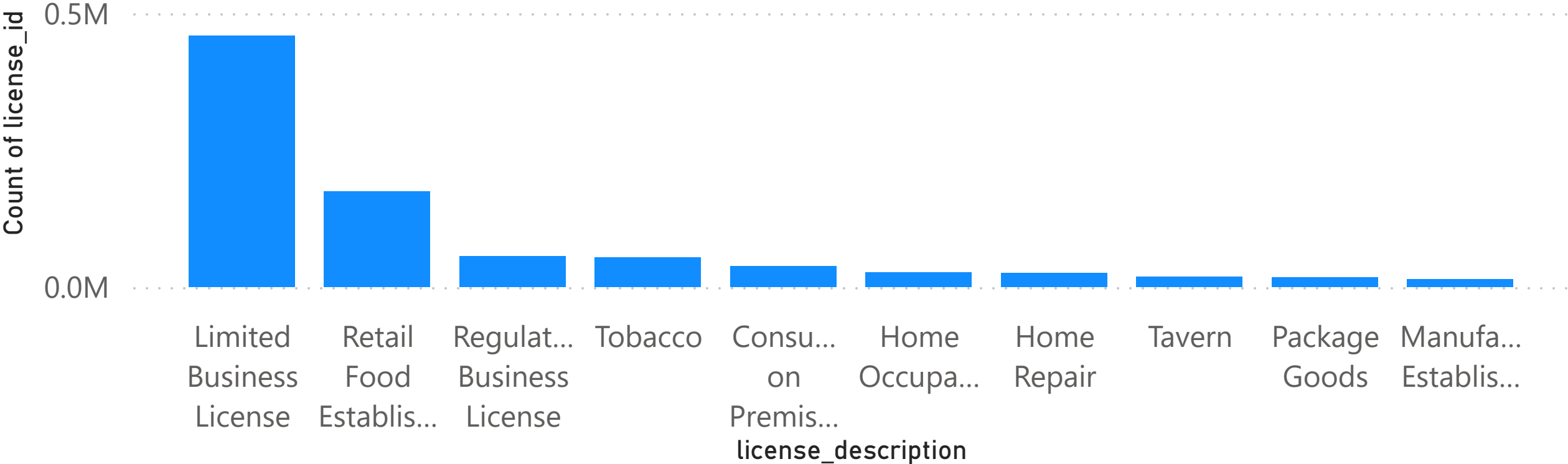


License Category

All

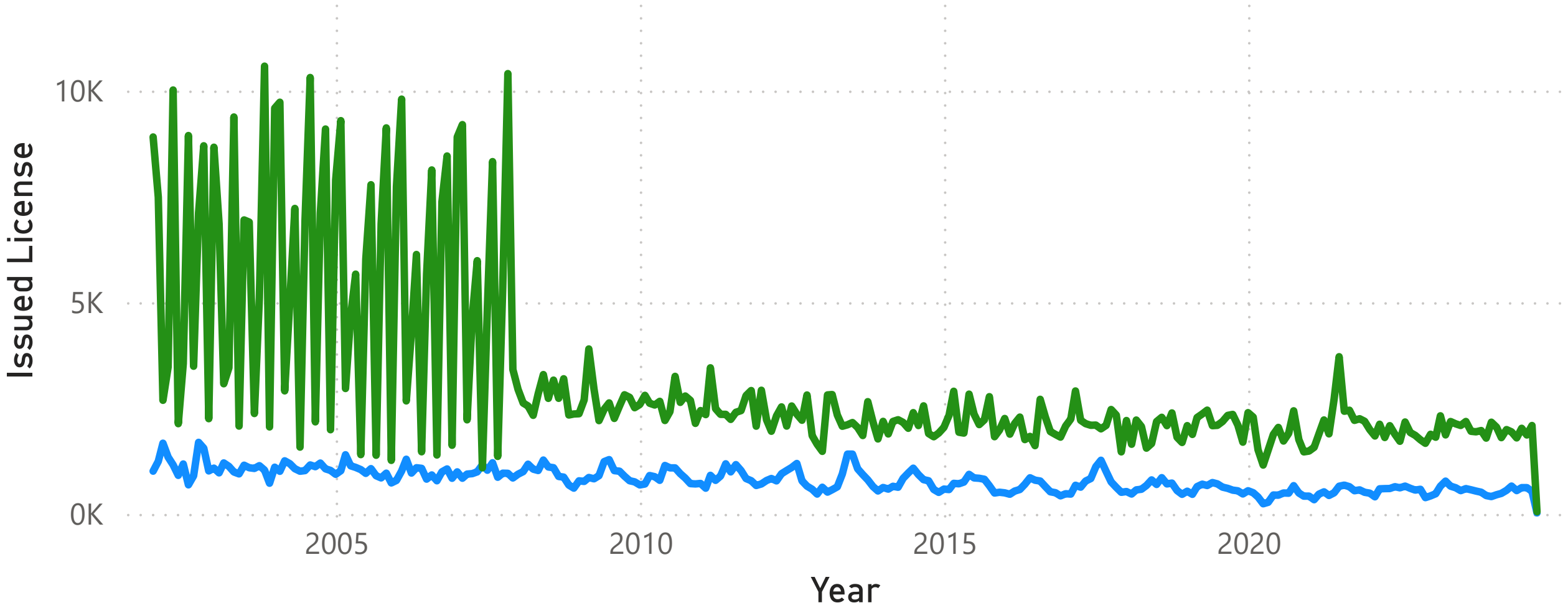


Top 10 License category



Monthly Issued and Renewed Licenses

Application Type ● ISSUE ● RENEW



License Category	Renewed Licenses	Expired License	Renewal Rate	Active License
Accessory Garage	271	1371	19.77%	0
Affiliation	36	259	13.90%	18
Airport Pushcart Liquor Midway - Class A	0	1	0.00%	0
Airport Pushcart Liquor O'Hare - Class A	0	4	0.00%	0
Animal Care Facility	108	302	35.76%	0
Animal Care License	589	1872	31.46%	385
Animal Exhibition	18	95	18.95%	0
Assisted Living/Shared Housing Establishment	5	13	38.46%	0
Auctioneer	81	330	24.55%	0
Automatic Amusement Device Operator	227	1180	19.24%	0
Bed-And-Breakfast Establishment	30	147	20.41%	0
Bicycle Messenger Service	25	139	17.99%	3
Board-Up Work	33	179	18.44%	0
Body Piercing	86	351	24.50%	0
Broker	982	4606	21.32%	0
Caterer's Liquor License	437	2108	20.73%	265
Caterer's Registration (Liquor)	18	82	21.95%	0
Children's Activities Facilities	35	185	18.92%	0
Children's Services Facility License	1429	4791	29.83%	829
Class A - Indoor Special Event	2	12	25.00%	0
Total	204914	1034937	19.80%	50732



Animal Care License

License Category

385

Active_License

327

Expiring within 3 months

589

RenewedLicenses

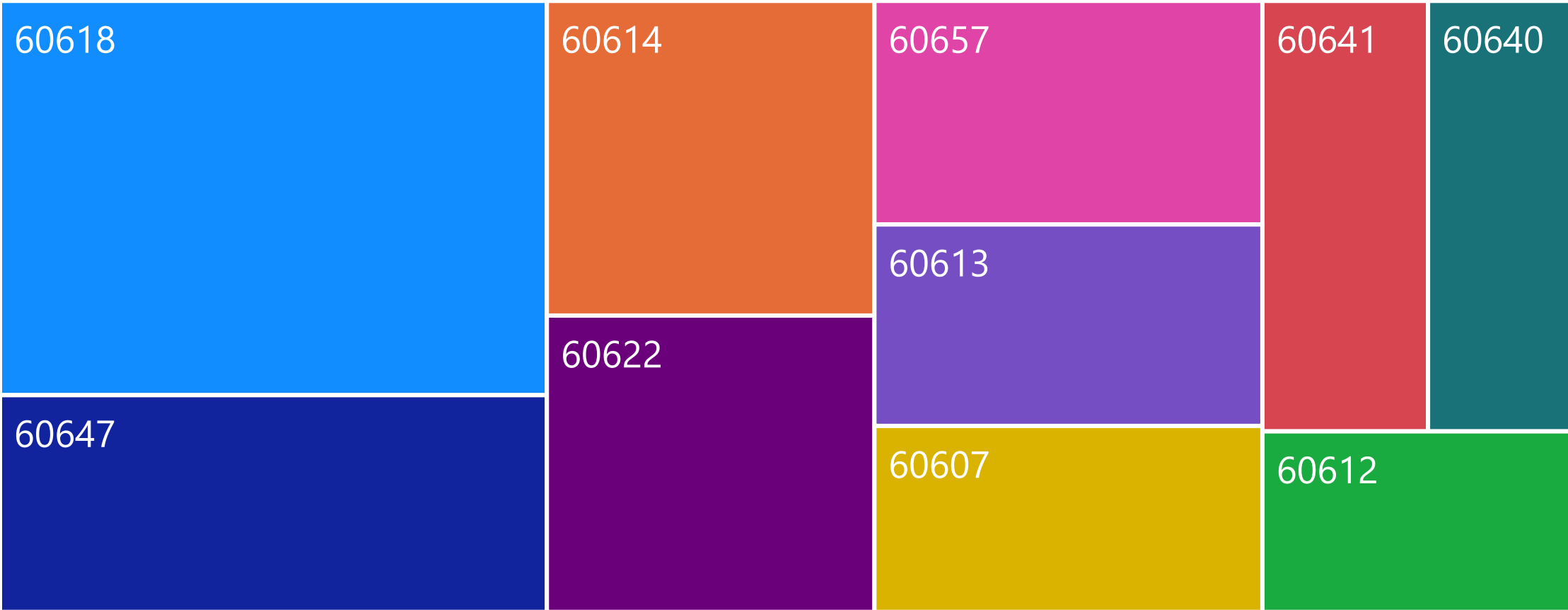
23.66

Average of License Duration

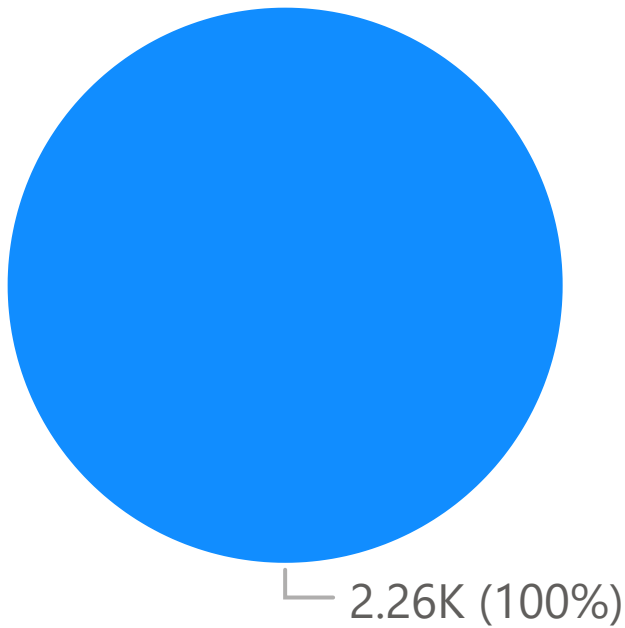
31.46%

Renewal Rate

Overall Issued License by zip_code



Count of License with Liquor License



Liquor License
● N

Active Licenses by Zip Code

