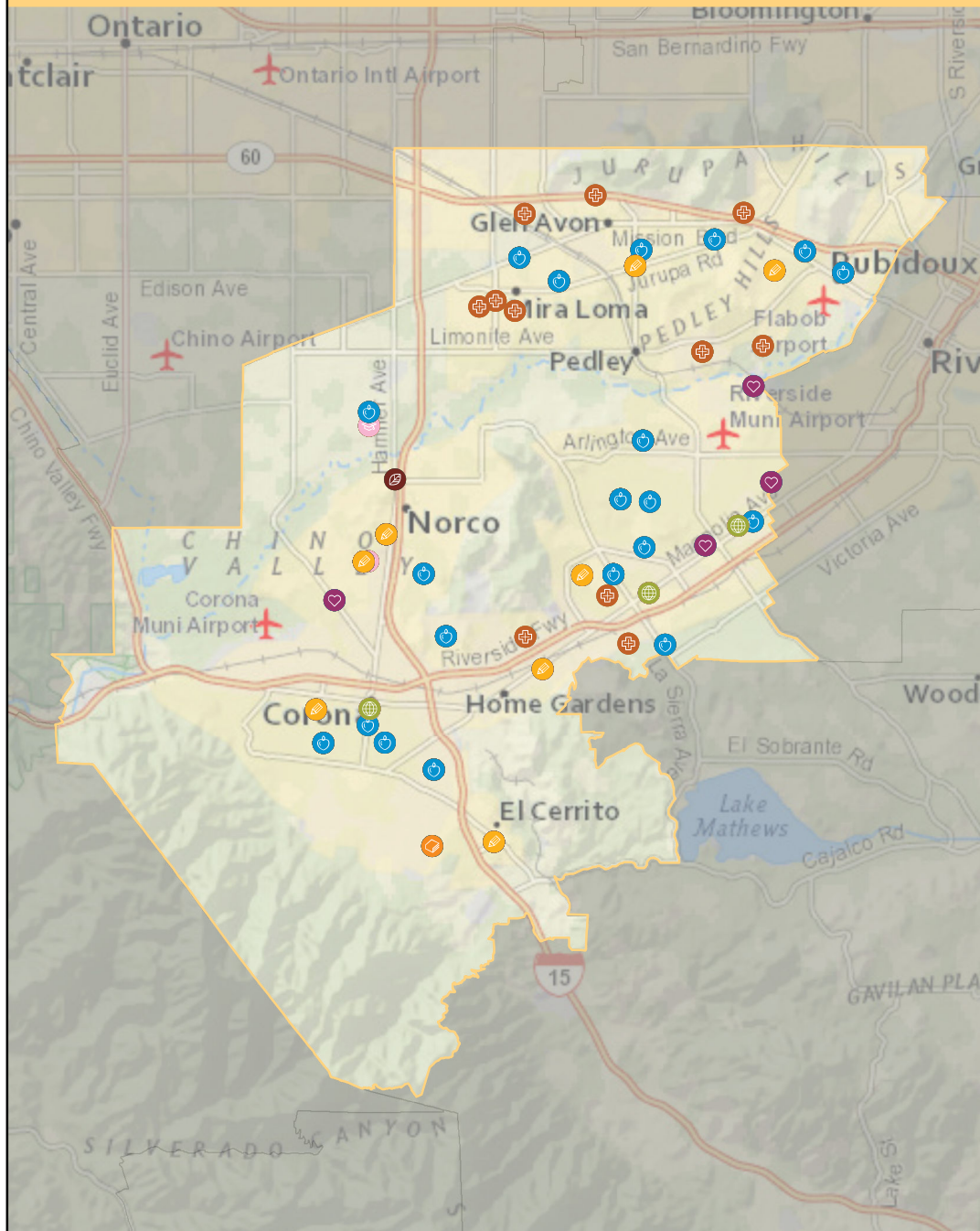


UNIVERSITY OF CALIFORNIA IN YOUR DISTRICT











Assembly District 60

Eric Linder



83 UC Community Programs in Your District

-  Agriculture, Environment and Natural Resources - 1
-  Community College Student Services - 9
-  Community and Social Services - 8
-  Health Services/Nutrition - 14
-  K-12 Student Services - 25
-  Teacher Preparation - 1
-  Teacher Professional Development - 22
-  University Extension - 3

UNIVERSITY OF CALIFORNIA IN YOUR DISTRICT

Assembly District 60

| | |
|-------------------------------------|--------------|
| Undergraduate Applicants, Fall 2015 | 1,800 |
| Freshman Applicants | 1,430 |
| Undergraduates Enrolled, Fall 2014 | 2,350 |
| Alumni | 7,010 |
| Employees | 1,100 |
| Retirees | 220 |
| Technology Licensees | 0 |
| UC Payroll | \$14,172,000 |
| State Funding for Student Aid | |
| Cal Grant Recipients | 1,190 |
| Cal Grant Amount | \$14,378,500 |

UC Systemwide

| | |
|---|------------------|
| Undergraduate Applicants, Fall 2015 | 193,870 |
| Freshman Applicants | 158,150 |
| Students Enrolled, Fall 2014 | 252,260 |
| Undergraduates | 195,080 |
| Veterans | 1,610 |
| Employees in CA | 186,960 |
| Federally Sponsored | 54,900 |
| Veterans | 1,270 |
| Alumni | 1,721,820 |
| Retirees | 64,120 |
| Technology Licensees | 1,650 |
| Medical Center Outpatient Visitors | 3,908,000 |
| Payroll in CA | \$10,549,264,000 |
| State and Federal Funding for Student Aid | |
| Cal Grant Recipients | 66,900 |
| Cal Grant Amount | \$810,353,000 |
| Pell Grant Recipients | 77,030 |
| Pell Grant Amount | \$356,725,000 |
| Federal Loan Recipients | 74,020 |
| Federal Loan Amount | \$425,432,000 |
| Federal Funding for UC Research | \$3,335,299,000 |
| National Institute of Health | \$1,960,427,000 |
| National Science Foundation | \$518,416,000 |
| Department of Defense | \$271,540,000 |
| Department of Energy | \$110,162,000 |
| USDA | \$50,355,000 |
| NASA | \$198,033,000 |
| Other Agencies | \$226,366,000 |

UC Riverside

(Advocacy Jurisdiction)

| | |
|---|---------------|
| Students, Fall 2014 | 21,680 |
| Undergraduates | 18,810 |
| Employees in CA | 7,420 |
| Retirees in CA | 1,930 |
| Alumni in CA | 88,220 |
| Payroll in CA | \$283,062,000 |
| State and Federal Funding for Student Aid | |
| Cal Grant Recipients | 8,650 |
| Cal Grant Amount | \$103,734,500 |
| Pell Grant Recipients | 10,290 |
| Pell Grant Amount | \$46,431,000 |
| Federal Loan Recipients | 9,880 |
| Federal Loan Amount | \$57,672,400 |
| Federal Funding for UC Research | \$67,238,000 |
| National Institute of Health | \$15,983,000 |
| National Science Foundation | \$27,031,000 |
| Department of Energy | \$6,652,000 |
| Department of Defense | \$7,744,000 |
| USDA | \$5,782,000 |
| NASA | \$532,000 |
| Other Agencies | \$3,514,000 |

NOTE: Data as of 2014