




How to interpret this student growth & achievement report



CRT
Scale Score



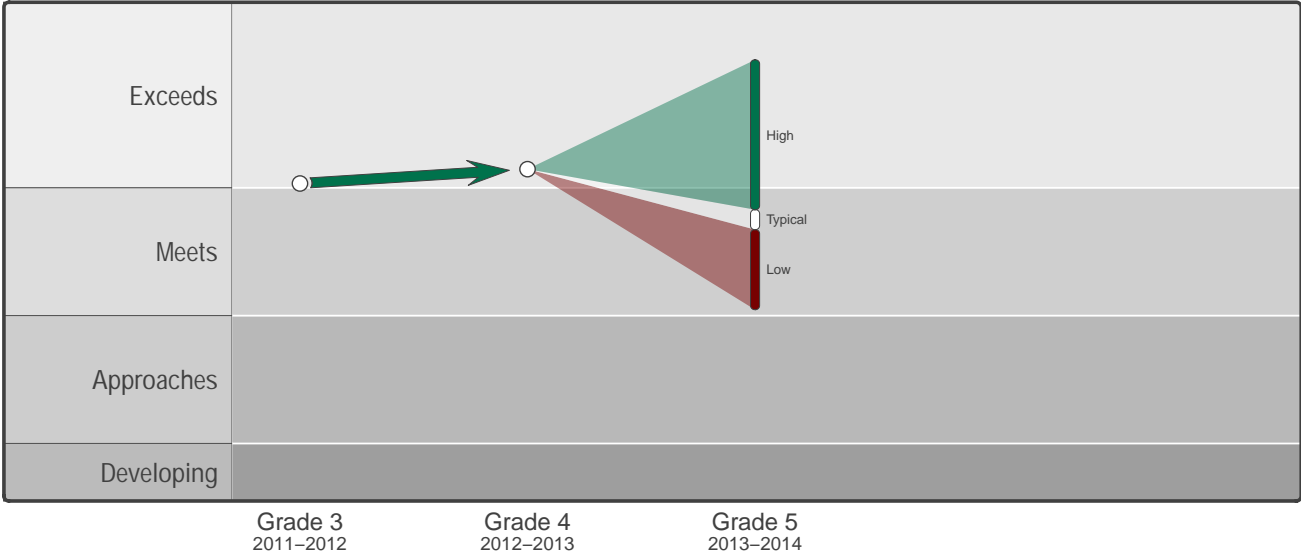
CRT
Achievement Levels



Student
Growth
Percentile

Suggested Uses

- Review past growth to assess student academic progress toward CRT achievement goals.
- Develop remediation or enrichment plans based on rate of growth needed to reach higher CRT achievement levels.
- Identify the rate of progress needed in order to reach or maintain proficient status on the CRT next year.



Math

Achievement



CRT Math
Scale Score

Growth

Level

Percentiles

High

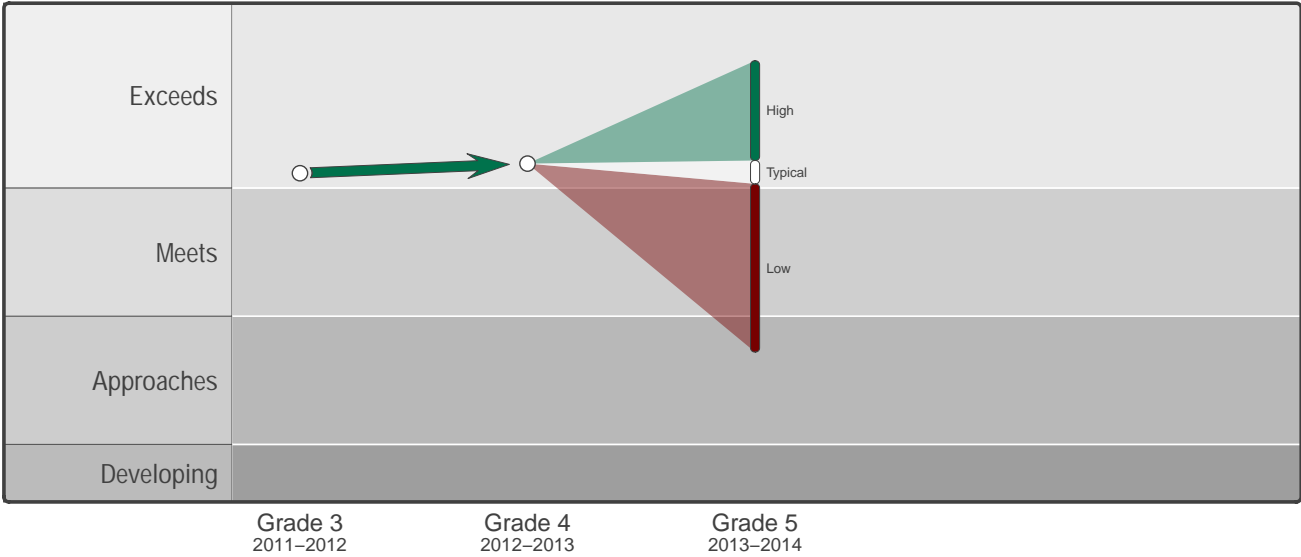
61st – 99th

Typical

40th – 60th


Low

1st – 39th



Reading

Achievement



CRT Reading
Scale Score

Growth

Level

Percentiles

High

61st – 99th

Typical

40th – 60th

Low

1st – 39th

Scale Score	377	402		Achievement
Achievement Level	Exceeds	Exceeds		
Growth Percentile	67			Growth
Growth Level	High			