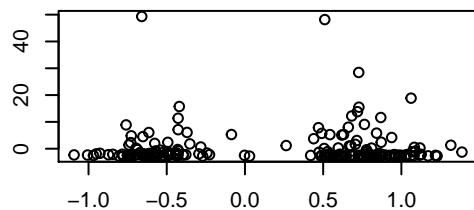


Bacteroides sp. 3_2_5

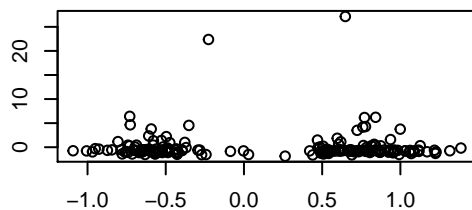
Pearson residuals



Environmental score in dimension 1

Finegoldia magna

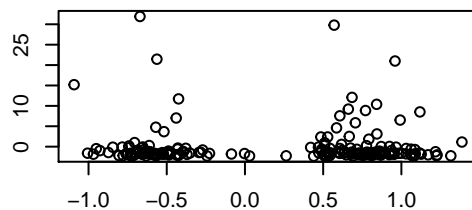
Pearson residuals



Environmental score in dimension 1

Lachnospiraceae bacterium 1_1_57FAA

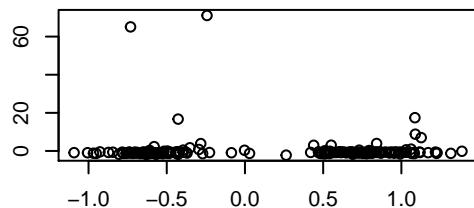
Pearson residuals



Environmental score in dimension 1

Lachnospiraceae bacterium 4_1_37FAA

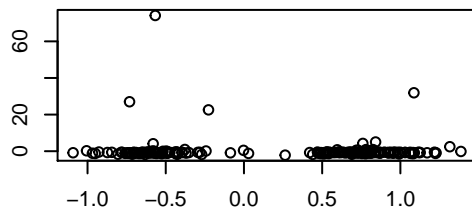
Pearson residuals



Environmental score in dimension 1

Lachnospiraceae bacterium 6_1_63FAA

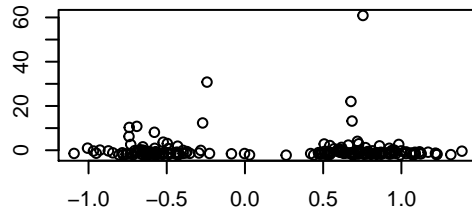
Pearson residuals



Environmental score in dimension 1

Lactobacillus delbrueckii

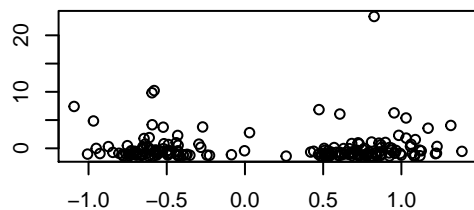
Pearson residuals



Environmental score in dimension 1

Rothia mucilaginosa

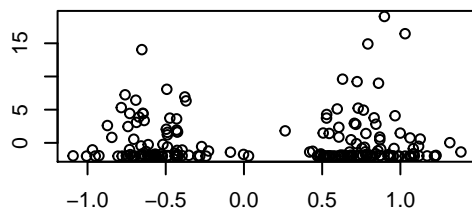
Pearson residuals



Environmental score in dimension 1

Ruminococcus lactaris

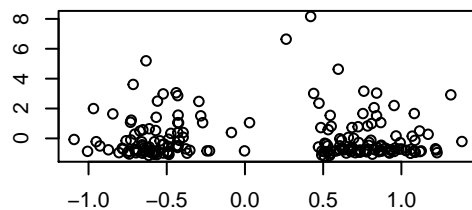
Pearson residuals



Environmental score in dimension 1

Streptococcus sp. M143

Pearson residuals



Environmental score in dimension 1