




Ground truth PSF - 350 pts




+0 point per bin - 8 pts  $\times 10^{-2}$




Absolute difference  $\times 10^{-5}$




Ground truth PSF - 350 pts




+1 point per bin - 16 pts  $\times 10^{-2}$




Absolute difference  $\times 10^{-5}$



Ground truth PSF - 350 pts



+2 point per bin - 24 pts  $\times 10^{-2}$



Absolute difference  $\times 10^{-5}$

