

⬅️Power BI Inflation Analysis: Journeying Through Global Economic Terrain

42.07

Average of Inflationrate

65.37K

Max of Inflationrate

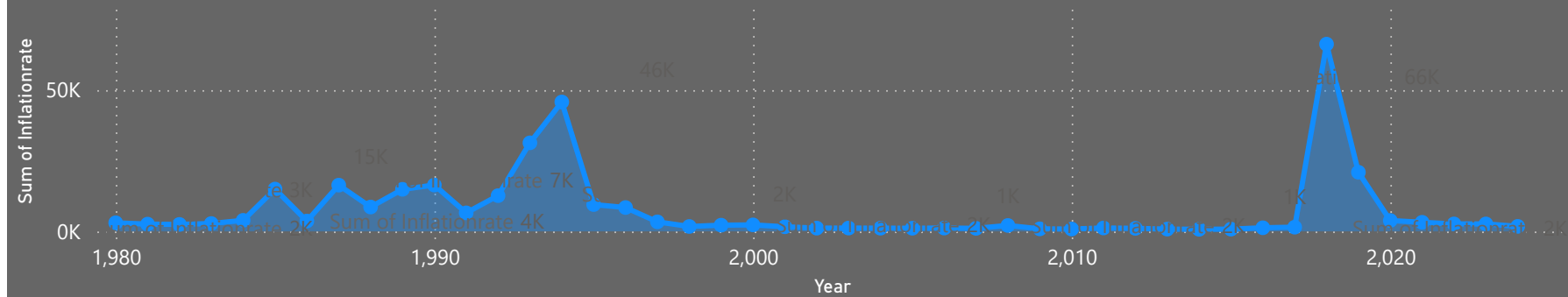
6

Count of region

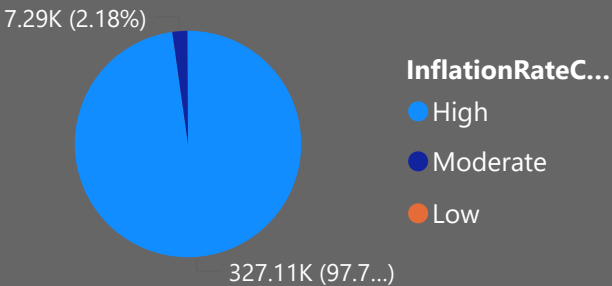
Afghanistan

First country

Sum of Inflationrate by Year



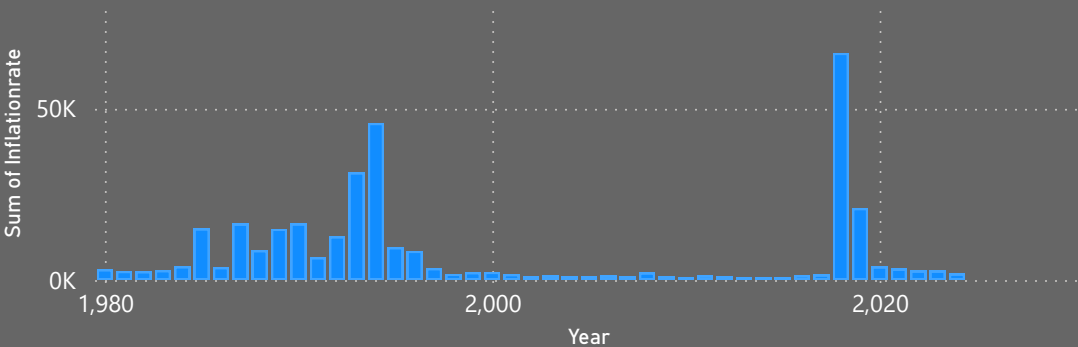
Distribution of Inflation Rate Categories



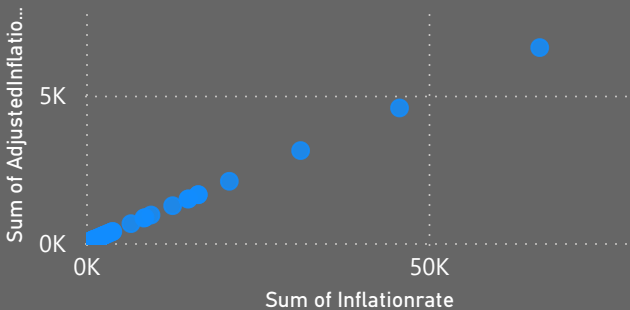
-0.38

Max of InflationRateChange

Sum of Inflationrate by Year



Sum of Inflationrate and Sum of AdjustedInflationrate by Year



Power BI Inflation Analysis: Journeying Through Global Economic Terrain

Norfolk had the highest Sum of InflationRate at 50,877.80, followed by Niue , Niger , Nigeria Dem. Rep. of the at 40,624.30 and Nicaragua at 19,426.90.

Venezuela accounted for 58.18% of Sum of InflationRate.

At 3,64,127.87, High had the highest Sum of InflationRate and was 2,64,412.47% higher than Low, which had the lowest Sum of InflationRate at 137.66.

