

Credit Card Transaction Report

Revenue

55M

Interest

8M

Tras. Amount

45M

Count

656K

Q4

Q3

Q2

Q1

Week_Start_Date

All

F

M

Silver

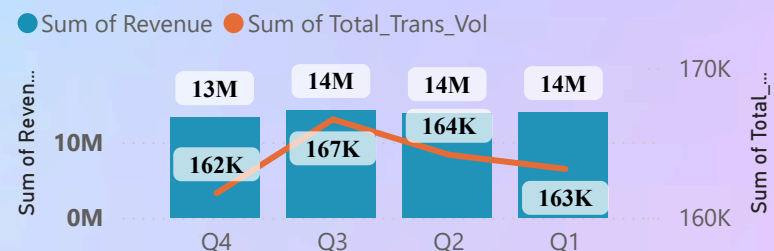
Blue

Gold

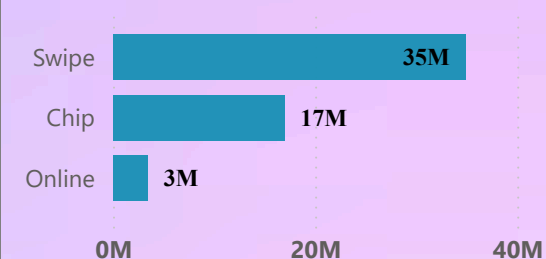
Platin...

Card_Category	Sum of Revenue	Sum of Total_Trans_Amt	Sum of Interest_Earned
Blue	46139398	36957875	6495888
Silver	5586332	4586746	812081
Gold	2454072	2024078	373784
Platinum	1135600	853314	161630
Total	55315410	44522013	7843382

OTR Revenue and Total Trans count



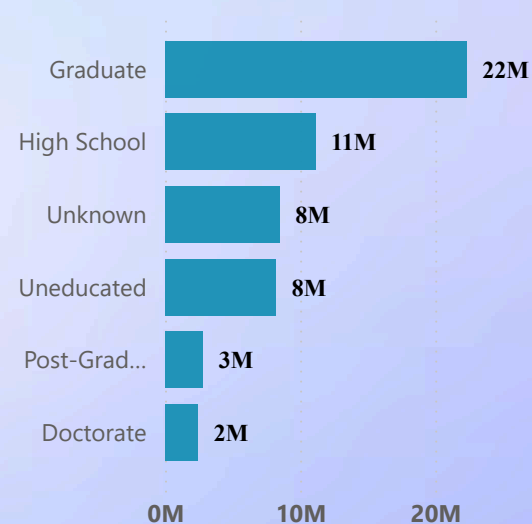
Revenue by Use chip



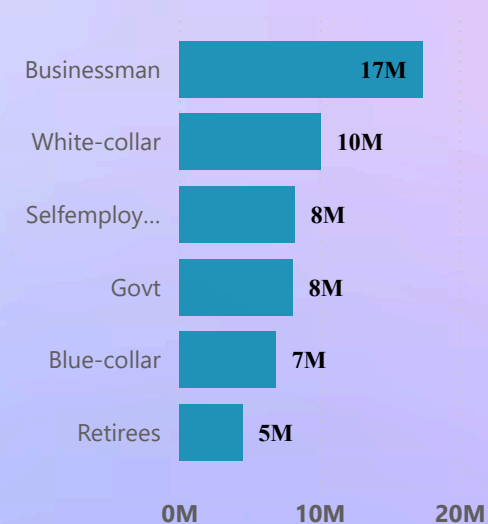
Revenue by Exp Type



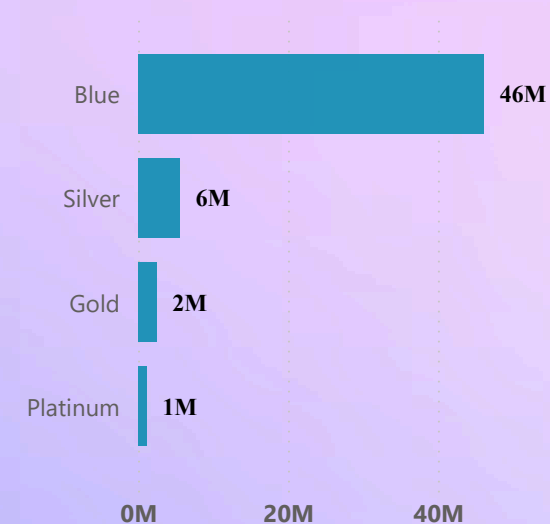
Revenue by Education Level



Revenue by Customer Job



Revenue by Card cat



Credit Card Customer Transaction Report

Q4

Q3

Q2

Q1

Week_Start_Date

All

Revenue

55M

Total Interest

8M

Income

576M

CSS

3.19

M

30M

F

25M

Silver

Blue

Gold

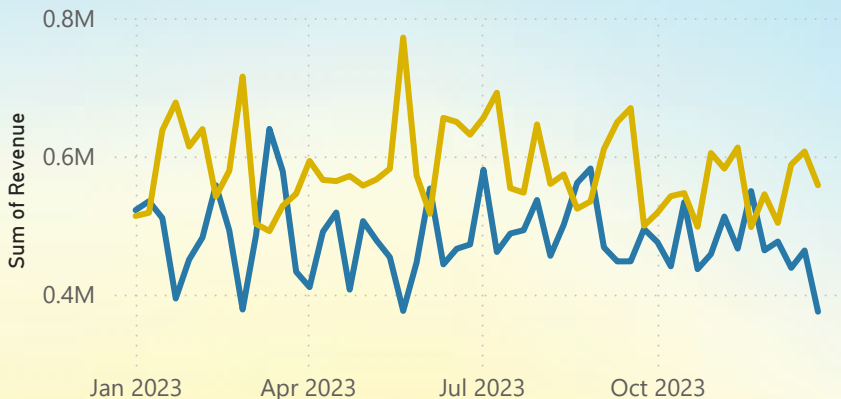
Plat...

Swipe

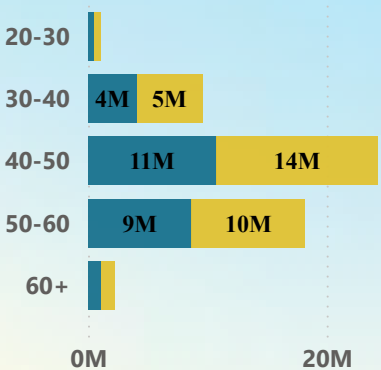
Online

Chip

Revenue by Week



Revenue by Age Group



Customer_Job	Sum of Revenue	Sum of Interest_Earned	Sum of Income
--------------	----------------	------------------------	---------------

Businessman	17387832	2539390	186959919
-------------	----------	---------	-----------

White-collar	10114656	1441074	103930055
--------------	----------	---------	-----------

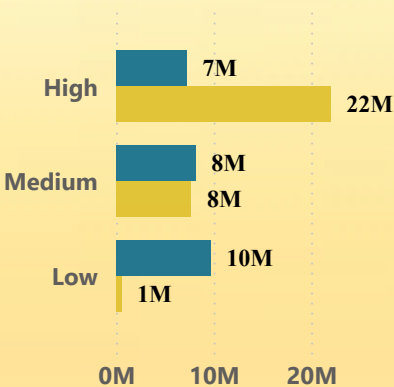
Selfemployeed	8261758	1119742	75313288
---------------	---------	---------	----------

Govt	8111701	1160016	88773989
------	---------	---------	----------

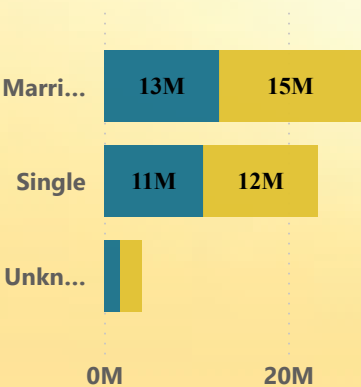
Blue-collar	6904279	952801	72262158
-------------	---------	--------	----------

Total	55315410	7843382	575914439
--------------	-----------------	----------------	------------------

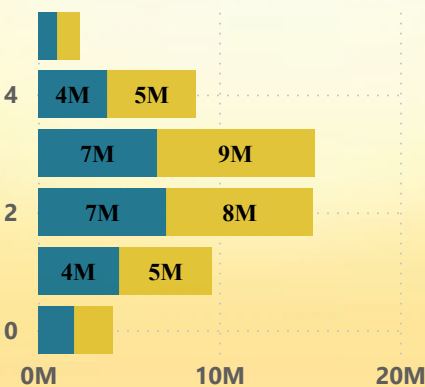
Revenue by Income



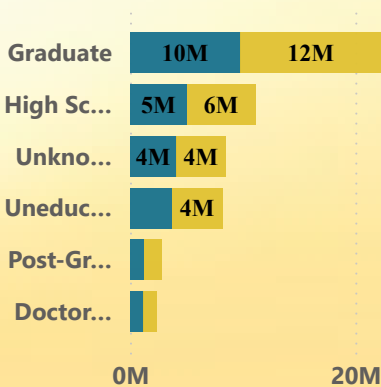
Revenue by Marital Status



Revenue by Dependent



Revenue by Education



Top 5 State

