



C Piscine

C 00

*Summary: THIS document is the subject for the C 00 module of the C Piscine @ 42.*

*Version: 7.3*

# Contents

|             |  |           |
|-------------|--|-----------|
| <b>I</b>    | <b>Instructions</b>                            | <b>2</b>  |
| <b>II</b>   | <b>Foreword</b>                                | <b>4</b>  |
| <b>III</b>  | <b>Exercice 00 : ft_putchar</b>                | <b>5</b>  |
| <b>IV</b>   | <b>Exercise 01 : ft_print_alphabet</b>         | <b>6</b>  |
| <b>V</b>    | <b>Exercise 02 : ft_print_reverse_alphabet</b> | <b>7</b>  |
| <b>VI</b>   | <b>Exercise 03 : ft_print_numbers</b>          | <b>8</b>  |
| <b>VII</b>  | <b>Exercise 04 : ft_is_negative</b>            | <b>9</b>  |
| <b>VIII</b> | <b>Exercise 05 : ft_print_comb</b>             | <b>10</b> |
| <b>IX</b>   | <b>Exercise 06 : ft_print_comb2</b>            | <b>11</b> |
| <b>X</b>    | <b>Exercise 07 : ft_putnbr</b>                 | <b>12</b> |
| <b>XI</b>   | <b>Exercise 08 : ft_print_combn</b>            | <b>13</b> |
| <b>XII</b>  | <b>Submission and peer-evaluation</b>          | <b>14</b> |

# Chapter I

## Instructions

- Only this page will serve as reference: do not trust rumors.
- Watch out! This document could potentially change up before submission.
- Make sure you have the appropriate permissions on your files and directories.
- You have to follow the submission procedures for all your exercises.
- Your exercises will be checked and graded by your fellow classmates.
- On top of that, your exercises will be checked and graded by a program called Moulinette.
- Moulinette is very meticulous and strict in its evaluation of your work. It is entirely automated and there is no way to negotiate with it. So if you want to avoid bad surprises, be as thorough as possible.
- Moulinette is not very open-minded. It won't try and understand your code if it doesn't respect the Norm. Moulinette relies on a program called `norminette` to check if your files respect the norm. TL;DR: it would be idiotic to submit a piece of work that doesn't pass `norminette`'s check.
- These exercises are carefully laid out by order of difficulty - from easiest to hardest. We **will not** take into account a successfully completed harder exercise if an easier one is not perfectly functional.
- Using a forbidden function is considered cheating. Cheaters get **-42**, and this grade is non-negotiable.
- You'll only have to submit a `main()` function if we ask for a program.
- Moulinette compiles with these flags: `-Wall -Wextra -Werror`, and uses `cc`.
- If your program doesn't compile, you'll get 0.
- You cannot leave any additional file in your directory than those specified in the subject.
- Got a question? Ask your peer on the right. Otherwise, try your peer on the left.

- Your reference guide is called `Google / man / the Internet / ....`
- Check out the "C Piscine" part of the forum on the intranet, or the slack Piscine.
- Examine the examples thoroughly. They could very well call for details that are not explicitly mentioned in the subject...
- By Odin, by Thor ! Use your brain !!!



Do not forget to add the *standard 42 header* in each of your `.c/.h` files. The norminette check its existence anyway!



Norminette must be launched with the `-R CheckForbiddenSourceHeader` flag. Moulinette will use it too.

# Chapter II

## Foreword

Cod liver oil is a nutritional supplement derived from liver of cod fish (Gadidae).

As with most fish oils, it has high levels of the omega-3 fatty acids, eicosapentaenoic acid (EPA) and docosahexaenoic acid (DHA). Cod liver oil also contains vitamin A and vitamin D.


It has historically been taken because of its vitamin A and vitamin D content.

It was once commonly given to children, because vitamin D has been shown to prevent rickets and other symptoms of vitamin D deficiency.

Contrary to Cod liver oil, C is good, eat some!

# Chapter III

## Exercice 00 : ft\_putchar

|   |             |
|---|-------------|
|  | Exercice 00 |
| ft_putchar  |             |
| Turn-in directory : <i>ex00/</i>  |             |
| Files to turn in : <b>ft_putchar.c</b>  |             |
| Allowed functions : <b>write</b>  |             |

- Write a function that displays the character passed as a parameter.
- It will be prototyped as follows :


```
void ft_putchar(char c);
```

To display the character, you must use the `write` function as follows.

```
write(1, &c, 1);
```

# Chapter IV

## Exercise 01 : ft\_print\_alphabet


|   |             |
|---|-------------|
|  | Exercise 01 |
| ft_print_alphabet   |             |
| Turn-in directory : <i>ex01/</i>  |             |
| Files to turn in : <b>ft_print_alphabet.c</b>                                     |             |
| Allowed functions : <b>write</b>  |             |

- Create a function that displays the alphabet in lowercase, on a single line, by ascending order, starting from the letter 'a'.
- Here's how it should be prototyped :

```
void ft_print_alphabet(void);
```

# Chapter V

## Exercise 02 : ft\_print\_reverse\_alphabet

|   |             |
|---|-------------|
|  | Exercise 02 |
| ft_print_reverse_alphabet   |             |
| Turn-in directory : <i>ex02/</i>  |             |
| Files to turn in : <b>ft_print_reverse_alphabet.c</b>                             |             |
| Allowed functions : <b>write</b>  |             |


- Create a function that displays the alphabet in lowercase, on a single line, by descending order, starting from the letter 'z'.
- Here's how it should be prototyped :

```
void ft_print_reverse_alphabet(void);
```



# Chapter VI

## Exercise 03 : ft\_print\_numbers


|   |             |
|---|-------------|
|  | Exercise 03 |
| ft_print_numbers  |             |
| Turn-in directory : <i>ex03/</i>  |             |
| Files to turn in : <b>ft_print_numbers.c</b>                                      |             |
| Allowed functions : <b>write</b>  |             |

- Create a function that displays all digits, on a single line, by ascending order.
- Here's how it should be prototyped :

```
void ft_print_numbers(void);
```

# Chapter VII

## Exercise 04 : ft\_is\_negative


|   |             |
|---|-------------|
|  | Exercise 04 |
| ft_is_negative  |             |
| Turn-in directory : <i>ex04/</i>  |             |
| Files to turn in : <b>ft_is_negative.c</b>  |             |
| Allowed functions : <b>write</b>  |             |

- Create a function that displays 'N' or 'P' depending on the integer's sign entered as a parameter. If **n** is negative, display 'N'. If **n** is positive or null, display 'P'.
- Here's how it should be prototyped :

```
void ft_is_negative(int n);
```

# Chapter VIII

## Exercise 05 : ft\_print\_comb

|   |             |
|---|-------------|
|  | Exercise 05 |
| ft_print_comb   |             |
| Turn-in directory : <i>ex05/</i>  |             |
| Files to turn in : <b>ft_print_comb.c</b>   |             |
| Allowed functions : <b>write</b>  |             |

- Create a function that displays all different combinations of three different digits in ascending order, listed by ascending order - yes, repetition is voluntary.
- Here's the intended output :


```
$>./a.out | cat -e
012, 013, 014, 015, 016, 017, 018, 019, 023, ..., 789$>
```

- 987 isn't there because 789 already is.
- 999 isn't there because the digit 9 is present more than once.
- Here's how it should be prototyped :

```
void ft_print_comb(void);
```

# Chapter IX

## Exercise 06 : ft\_print\_comb2

|   |             |
|---|-------------|
|  | Exercise 06 |
| ft_print_comb2  |             |
| Turn-in directory : <i>ex06/</i>  |             |
| Files to turn in : <b>ft_print_comb2.c</b>  |             |
| Allowed functions : <b>write</b>  |             |

- Create a function that displays all different combination of two digits between 00 and 99, listed by ascending order.
- Here's the expected output :


```
$>./a.out | cat -e
00 01, 00 02, 00 03, 00 04, 00 05, ..., 00 99, 01 02, ..., 97 99, 98 99$>
```

- Here's how it should be prototyped :

```
void ft_print_comb2(void);
```

# Chapter X

## Exercise 07 : ft\_putnbr

|   |             |
|---|-------------|
|  | Exercise 07 |
| ft_putnbr   |             |
| Turn-in directory : <i>ex07/</i>  |             |
| Files to turn in : <b>ft_putnbr.c</b>   |             |
| Allowed functions : <b>write</b>  |             |


- Create a function that displays the number entered as a parameter. The function has to be able to display all possible values within an `int` type variable.
- Here's how it should be prototyped :

```
void ft_putnbr(int nb);
```

- For example:
  - `ft_putnbr(42)` displays "42".

# Chapter XI

## Exercise 08 : ft\_print\_combn

|   |             |
|---|-------------|
|  | Exercise 08 |
| ft_print_combn  |             |
| Turn-in directory : <i>ex08/</i>  |             |
| Files to turn in : <b>ft_print_combn.c</b>  |             |
| Allowed functions : <b>write</b>  |             |

- Create a function that displays all different combinations of **n** numbers by ascending order.
- **n** will be so that :  $0 < n < 10$ .
- If **n** = 2, here's the expected output :

```
$>./a.out | cat -e
01, 02, 03, ..., 09, 12, ..., 79, 89$>
```

- Here's how it should be prototyped :

```
void ft_print_combn(int n);
```

# Chapter XII

## Submission and peer-evaluation

Turn in your assignment in your `Git` repository as usual. Only the work inside your repository will be evaluated during the defense. Don't hesitate to double check the names of your files to ensure they are correct.



You need to return only the files requested by the subject of this project.