



## BANKNG DASHBOARD

LOAN DEPOSIT

DEPOSIT ANALYSIS

SUMMARY

JOINING YEAR

2008

2014

2019

2020

2021

GENDER

Female

Male



TOTAL CLIENTS



1488

TOTAL LOAN



2.19bn

TOTAL DEPOSIT



1.87bn

CHECKING ACCOUNTS



474.91M

SAVINGS



353.04M

BUSINESS LENDING



1.29bn

[HOME](#)[LOAN ANALYSIS](#)[DEPOSIT ANALYSIS](#)[SUMMARY](#)

2009

2015

2019

2020

2021

## Banking Relationship

Commercial

Institutional

Private Bank

Retail

## Gender

Female

Male

## Institution Advisor

All



## Total Loan

354.85M

## Bank Loan

142.20...

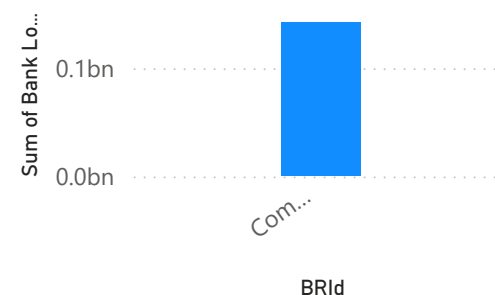
## Business Lending

211.82...

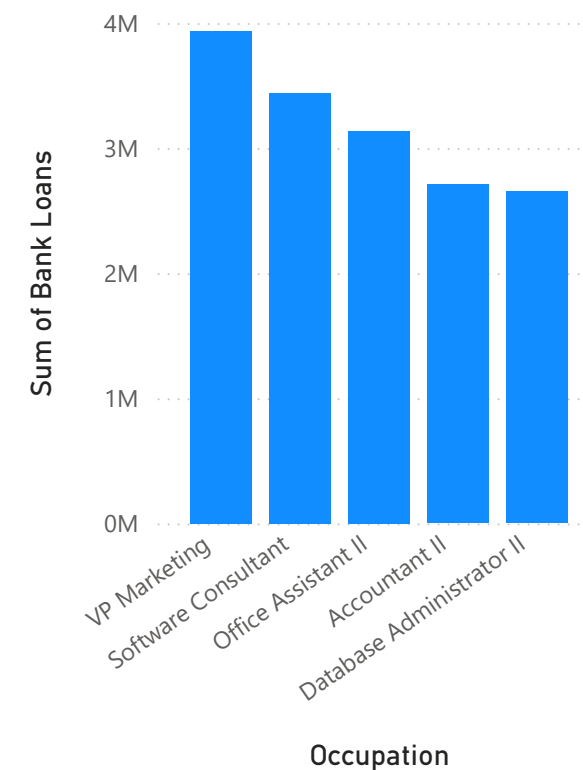
## CC Balance

826.67K

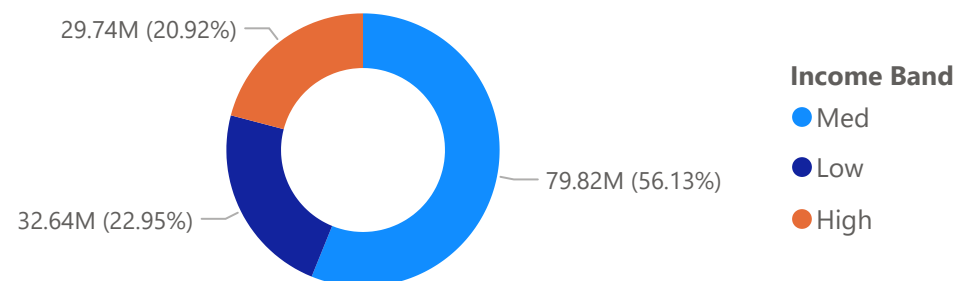
## Bank Loan by BR



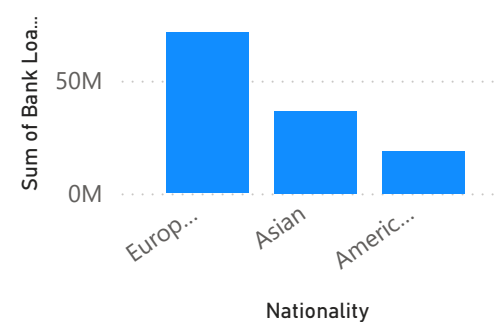
## Bank Loan by Occupation



## Bank Loan by Income Band



## Bank Loan by Nationality



[HOME](#)[LOAN ANALYSIS](#)[DEPOSIT ANALYSIS](#)[SUMMARY](#)

2009

2015

2019

2020

2021

## Banking Relationship

Commercial

Institutional

Private Bank

Retail

## Gender

Female

Male

## Institution Advisor

All



## Total Deposit

321.42M

## Bank Deposit

174.65M

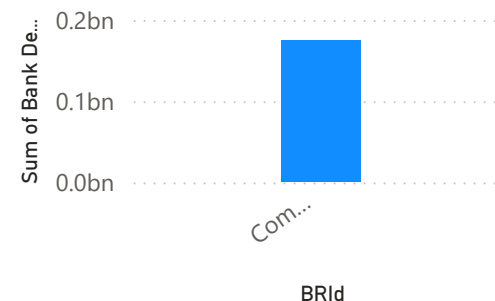
## Saving Account Number

54.29M

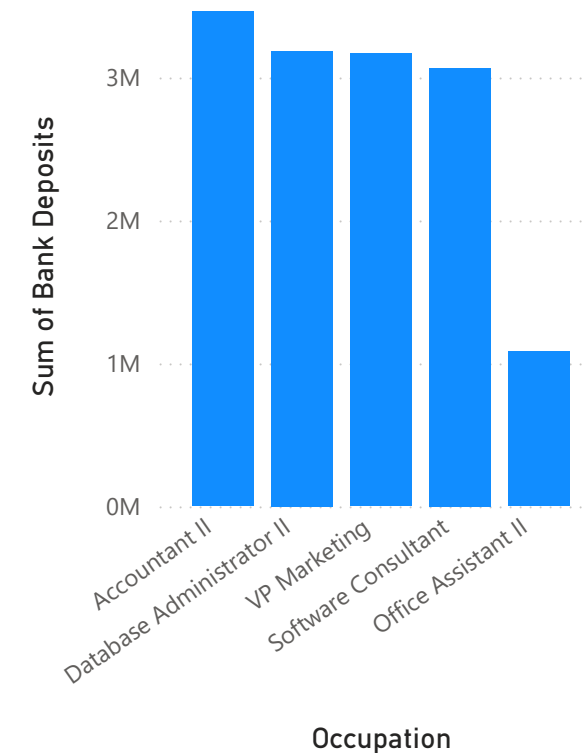
## Checking Account Amount

85.12M

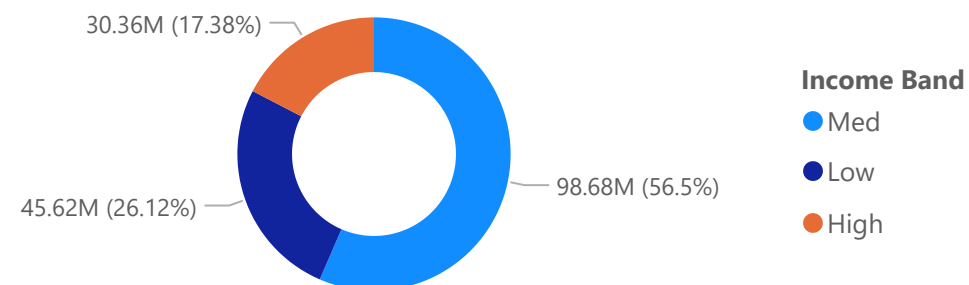
## Bank Deposit by BR



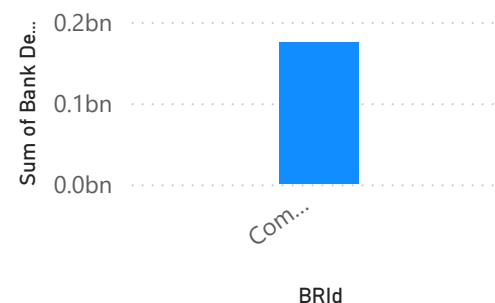
## Bank Deposit by Occupation



## Bank Deposit by Income Band



## Bank Deposit by Nationality



[HOME](#)[LOAN ANALYSIS](#)[DEPOSIT ANALYSIS](#)[SUMMARY](#)

2013

2018

2019

2020

2021

TOTAL REVENUE

215.11M

NET PROFIT

214.61M

COST-TO-INCOME RATIO

23.5%

NPA%

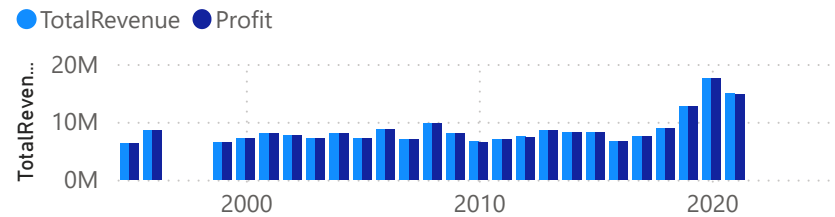
3.9%

CUSTOMER GROWTH

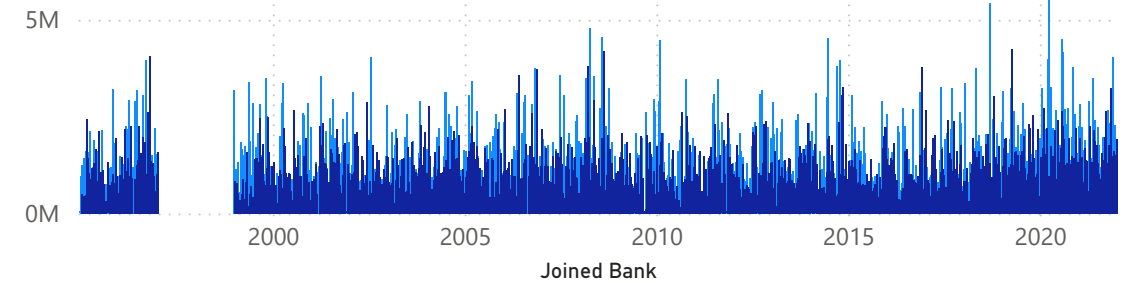
180%

## TOTAL REVENUE &amp; PROFIT

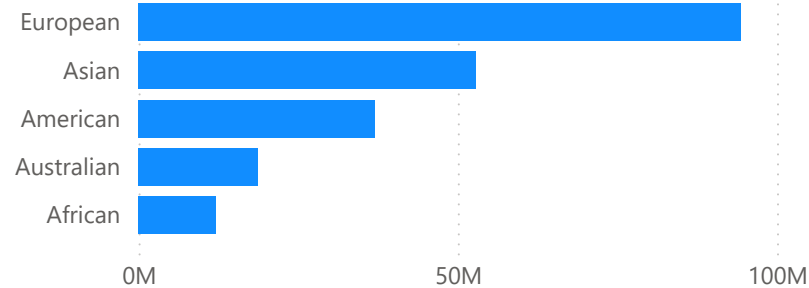
TotalRevenue and Profit by Year of joining



## LOANS vs DEPOSITS



## REGIONAL PERFORMANCE



## CUSTOMER GROWTH

CustomerGrowth% and CustomersThisPeriod by YearMonth

