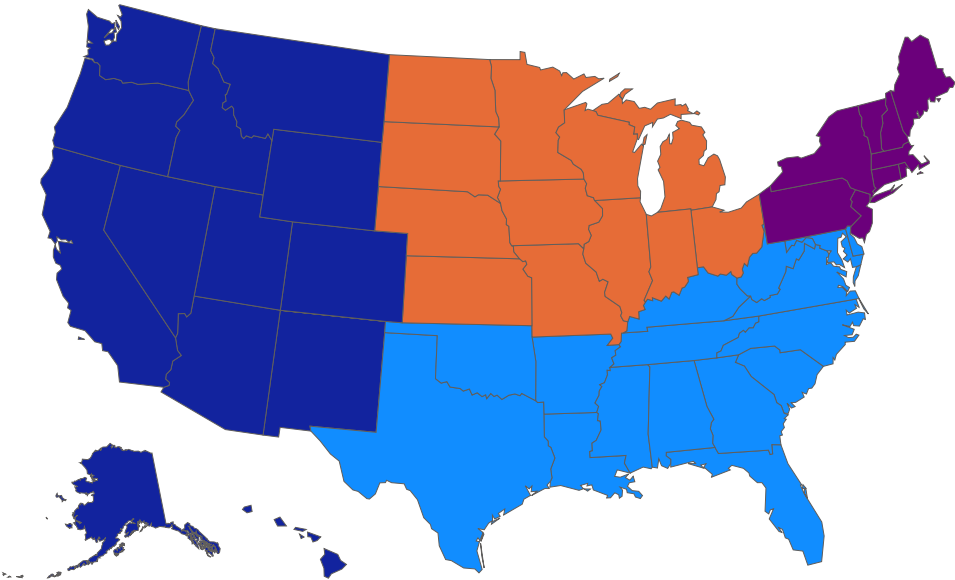


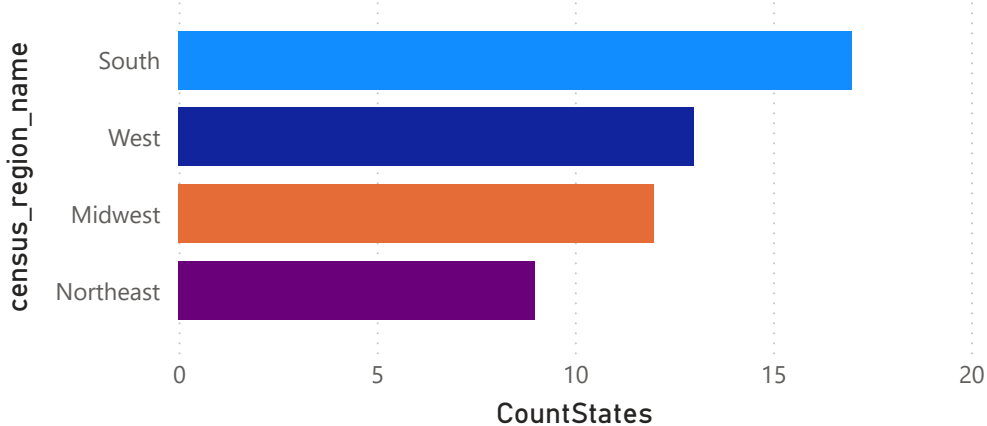
CountStates by name and census_region_name

census_region_name ● Midwest ● Northeast ● South ● West



CountStates by census_region_name and census_region_name

census_region_na... ● South ● West ● Midwest ● Northeast



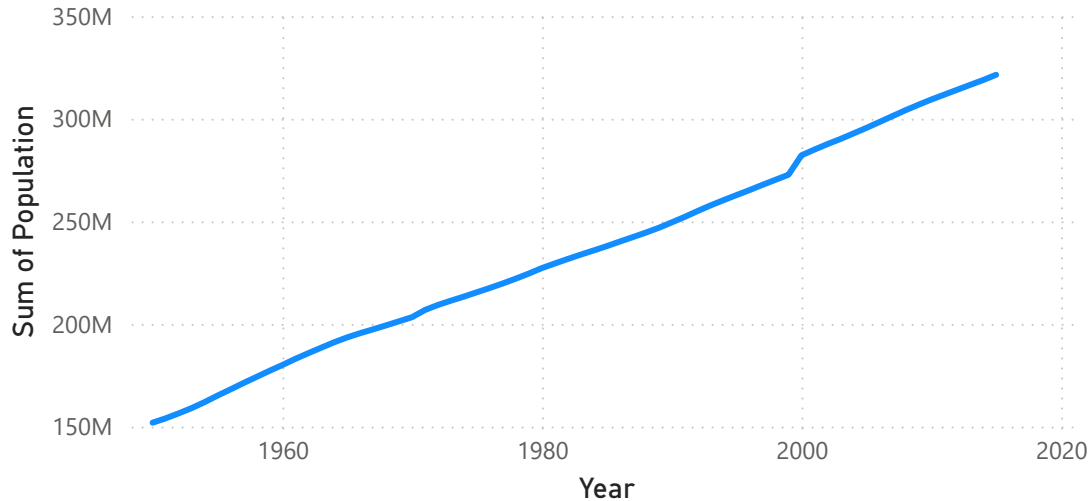
US States

census_region_name	census_division_name	name	abbreviation	2015 Pop
Midwest	East North Central	Illinois	IL	
Midwest	East North Central	Indiana	IN	
Midwest	East North Central	Michigan	MI	
Midwest	East North Central	Ohio	OH	
Midwest	East North Central	Wisconsin	WI	
Midwest	West North Central	Iowa	IA	
Midwest	West North Central	Kansas	KS	
Midwest	West North Central	Minnesota	MN	
Midwest	West North Central	Missouri	MO	
Midwest	West North Central	Nebraska	NE	
Midwest	West North Central	North Dakota	ND	
Midwest	West North Central	South Dakota	SD	
Northeast	Mid-Atlantic	New Jersey	NJ	
Northeast	Mid-Atlantic	New York	NY	
Northeast	Mid-Atlantic	Pennsylvania	PA	
Northeast	New England	Connecticut	CT	
Northeast	New England	Maine	ME	
Northeast	New England	Massachusetts	MA	
Northeast	New England	New Hampshire	NH	
Northeast	New England	Rhode Island	RI	
Northeast	New England	Vermont	VT	
South	East South Central	Alabama	AL	
South	East South Central	Kentucky	KY	

Total

32

-Year1950-2015



Year

1986

1994



Population1986To1994

name	abbreviation	Begin Population	End Population	Growth rate
Alaska	AK	544268	600624	10.35%
Alabama	AL	3991569	4232965	6.05%
Arkansas	AR	2331984	2450605	5.09%
Arizona	AZ	3308262	4147561	25.37%
California	CA	27102237	31317179	15.55%
Colorado	CO	3237450	3653910	12.86%
Connecticut	CT	3223740	3268346	1.38%
Washington DC	DC	638269	564982	-11.48%
Delaware	DE	627559	708416	12.88%
Florida	FL	11667505	13961798	19.66%
Georgia	GA	6084666	7045900	15.80%
Hawaii	HI	1051762	1173903	11.61%
Iowa	IA	2791970	2829422	1.34%
Idaho	ID	990224	1135459	14.67%
Illinois	IL	11387257	11804986	3.67%
Indiana	IN	5454108	5745626	5.34%
Kansas	KS	2432619	2569118	5.61%
Kentucky	KY	3687809	3823215	3.67%
Louisiana	LA	4406919	4306500	-2.28%
Massachusetts	MA	5902678	6031352	2.18%
Maryland	MD	4486957	4985411	11.11%
Maine	ME	1170126	1237687	5.77%
Michigan	MI	9127775	9584481	5.00%
Minnesota	MN	4205212	4566028	8.58%
Missouri	MO	5023068	5281206	5.14%
Mississippi	MS	2593597	2663450	2.69%
Montana	MT	813739	854923	5.06%
North Carolina	NC	6321578	7060959	11.70%
Total		240132883	260327021	8.41%