

Overview of Sales Report 2014-2017

Record Count
337
↑ 17.0%

Total Sales
103.7K
↑ 9.6%

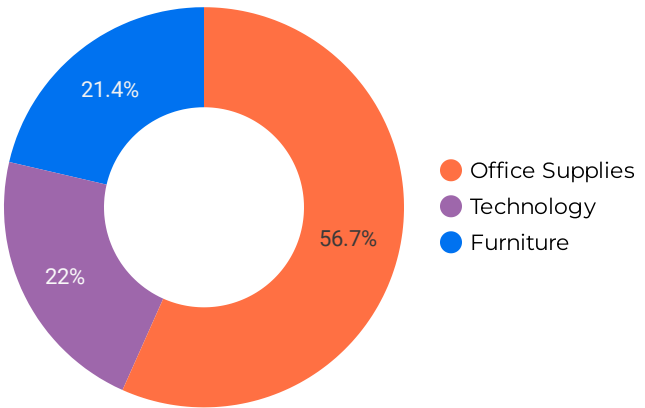
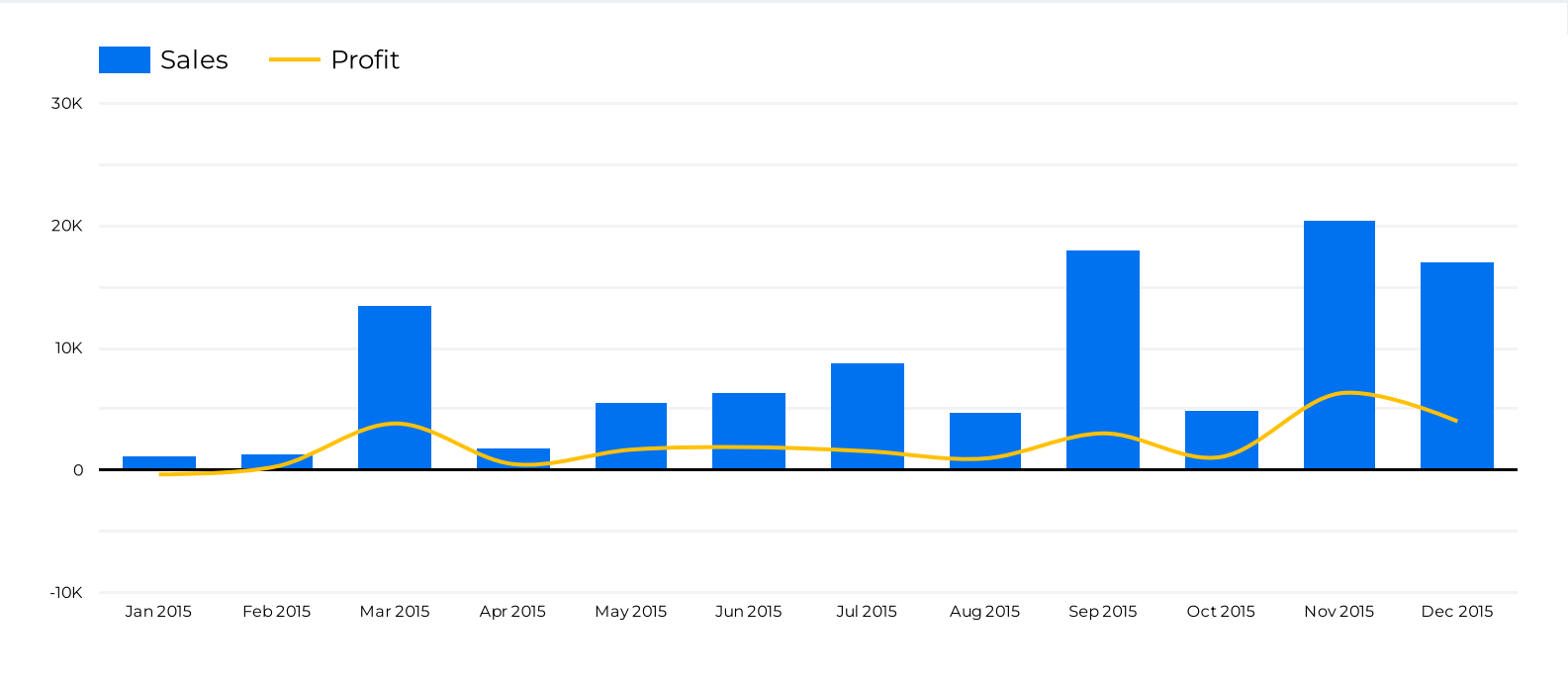
Total Profit
24.6K
↑ 20.9%

%Profit
23.7%
↑ 10.3%

Total Quantity
1,241
↑ 13.1%

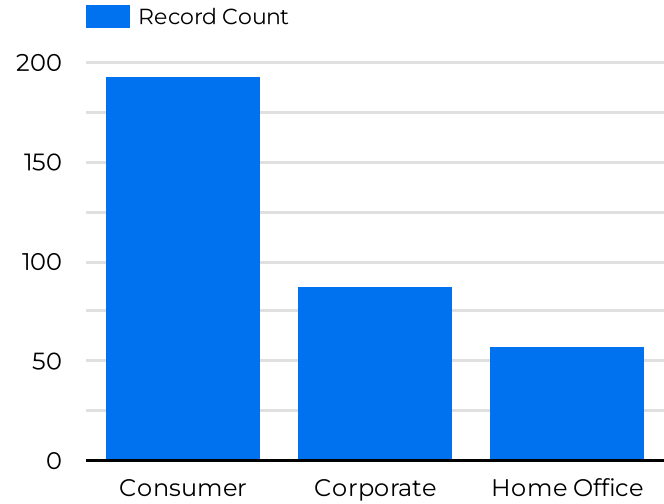
Jan 1, 2015 - Dec 31, 2015

State: Washington, New York (2)



	Customer N...	Posta...	State	City	Record Count ▾	AVG Sales	AVG Profit
1.	Peter Fuller	10035	New York	New York ...	10	767.82	54.33
2.	Naresj Patel	10024	New York	New York ...	10	338.56	80.01
3.	Tamara Mann...	13021	New York	Auburn	6	32.21	7.46
4.	Mark Packer	10035	New York	New York ...	5	333.8	42.18
5.	Tamara Willin...	98105	Washin...	Seattle	5	842.13	119.62
6.	Keith Dawkins	10024	New York	New York ...	5	1,170.1	501.82
7.	Dave Hallsten	10035	New York	New York ...	5	289.13	91.31
8.	Andy Gerbode	10011	New York	New York ...	5	130.95	-16.14
9.	Valerie Domin...	10011	New York	New York ...	5	444.01	168.39

1 - 100 / 172 < >



Overview of Sales Report 2014-2017

Segment ▼

