

iSAMS Parent Portal Activation and Access Guide.

iSAMS 家长门户激活与登录访问指南

Tenby International School's Parent Portal - Access link

国际学校家长用户登录链接

<https://tenbyipoh.parents.isamshosting.cloud>

Sekolah Tenby's Parent Portal - Access link

<https://tenbyipohnat.parents.isamshosting.cloud/>



Please make sure to activate your account login from either a computer or your mobile device's web browser.
请确保您从计算机或移动设备的网络浏览器中激活您的账户。

Please open the welcome email from the iSAMS Parent Portal and follow the activation steps.

(Note: The email was registered with school admission).

Check your email inbox or spam/junk folder if you don't find it. Thank you.

Please note down the portal access code and portal access password for activation.

You may access the portal website from the [Tenby International Schools](#) link in the email or the QR code above.

请打开来自 iSAMS 家长用户的欢迎邮件，并按照激活步骤操作。(注意：该电子邮件是在学校入学时注册的)。如果没发现，请检查您的电子邮件收件箱或垃圾邮件/垃圾文件夹。

请记住 portal access code 与 portal access password 以方便激活时输入。

您能点击 [Tenby International Schools](#) 的链接或扫描以上的二维码转接到家长用户网站进行登录与激活。

Welcome to our iSAMS Parent Portal

Dear Mrs Jamaludin,

We're proud to announce our Parent Portal is live! You'll be able to login and access school information and details of your daughter Xing Yi's progress and performance, including downloadable school reports. What's more, with our mobile app, you'll be able to receive school info and notifications on the go.

Create your account

To set up your Parent Portal account, please complete the following steps:

1. In your desktop or mobile web browser, head to [Tenby International Schools](#).
2. Select **Create an account** in the top right corner.
3. Enter your unique credentials:
 - **Portal access code: 66862573**
 - **Portal access password: UACJZQFJPP**
4. Enter your details, using the email address we have on file for you.
5. You'll be sent an automatic email to confirm your account.
6. Click the link in your email, and log in to the portal.

We recommend saving the Parent Portal as a **favourite** or **bookmark** in your browser, so it's easy to find whenever you need it.

Get started with the App

1. Head to your App/Play Store on your mobile device.
2. Search for and download the **iSAMS iParent App**.
3. When asked for a **School Code**, enter **MYIPHI**.
4. Log in using your Parent Portal credentials.

If this is your first time logging in, please

select 'Create an account'.

If you have already activated your account, you are welcome to sign in using your registered email and password. Thank you.

如果这是您第一次登录，请选择

'Create an account'。

如果您已经激活了您的账户，欢迎使用您注册的电子邮件和密码登录。谢谢。



PARENT PORTAL

Please enter your login credentials:

Username / Email

|

Password

☐ Remember me

Sign In

[Forgotten your details?](#)

Create an account

Please enter the portal access code and portal access password. Then, proceed to the next step.

请填写 portal access code 和 portal access password。然后，继续下一步。



PARENT PORTAL

Create your parent portal account:

Back

Next

Kindly fill in the information required. You might need to enter your login password twice for confirmation.

Ensure that the password meets the specified requirements. Then, proceed to the next step. Register

请填写所需的信息。

称呼

名字，姓名

电子邮件地址

登录密码，再次确认登录密码。

您需要两次输入登录密码以确认。

与确保密码符合指定的要求。然后，继续进行下一步。Register



[Sign-in instead](#)

PARENT PORTAL

Please enter your details carefully:

<input type="text" value="Title"/>	
<input type="text" value="Forename"/>	<input type="text" value="Surname"/>
<input type="text" value="Email address"/>	
<input type="text" value="Password"/>	<input type="text" value="Confirm Password"/>

Your password must contain 3 of: an English uppercase character (A-Z); an English lowercase character (a-z); a numeric character (0-9); or a non-alphanumeric character (!, \$, %, #).

Back

Register

You will receive an email confirming your account activation in your inbox.

Please verify your email address by clicking on the link.

您将在您的电子邮箱中收到一个确认账户激活的邮件。

请点击提供的链接验证您的电子邮箱地址

Ipoh International School no-reply@tenby.edu.my via sendgrid.net

to me ▾

Parent Portal - Account Activation

Verify E-Mail Address

In order to activate your account the e-mail address you gave must be verified. Please click on the link below to verify your e-mail address or copy it into your web browser's address bar. The link will expire in 7 days.

Username:

E-Mail Address:

Verify E-Mail Address: <https://tenbyipoh.isamshosting.cloud/auth/parentportalregistration/activate?guid=203e8e6c-4abe-4813-bc87-00b914bafc95>

Tenby Schools Ipoh

This is an automated e-mail [E/M #iSAMS_PARENTPORTALMANAGER_ACCOUNTACTIVATION] and is sent by default from Ipoh International School [no-reply@tenby.edu.my].

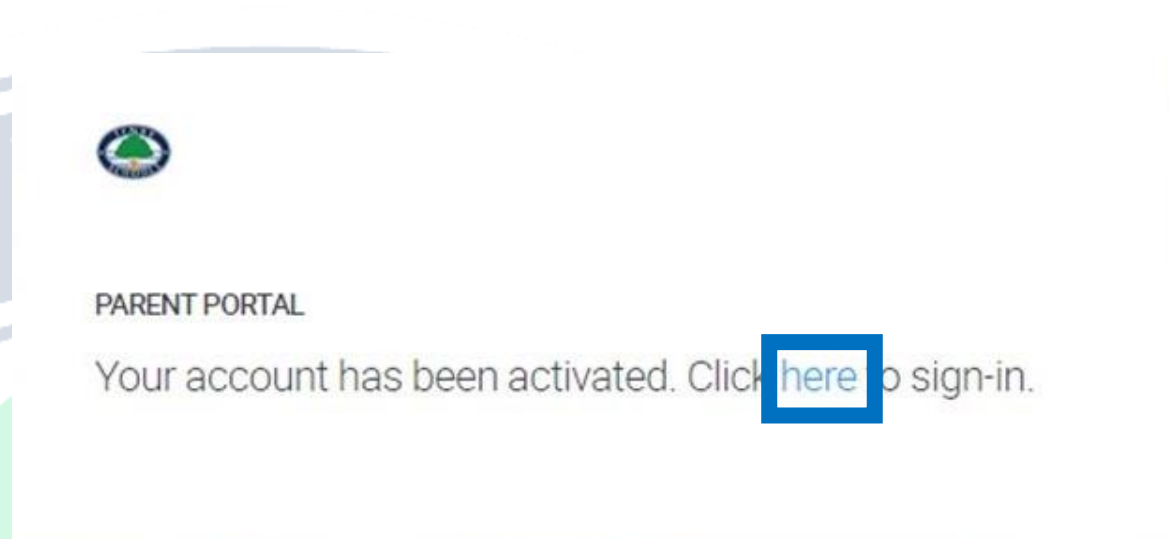
If you reply to this e-mail please verify that this or any other address used by the sender is the one to which you wish to reply.

Congratulations!

You have successfully activated your account. Clicking "[here](#)" will take you to the sign-in page. Thank you.

恭喜!

您已成功激活您的账户。点击"[here](#)"将带您到登录页面。谢谢。



Please log in with your registered email address and password.

If you've forgotten your login password, please select "[Forgotten your details?](#)" and follow the instructions to reset your password. Thank you.

请使用您注册的电子邮件地址和密码登录。

如果您忘记了登录密码，请选择 "[Forgotten your details?](#)" 并按照说明重置密码。谢谢。

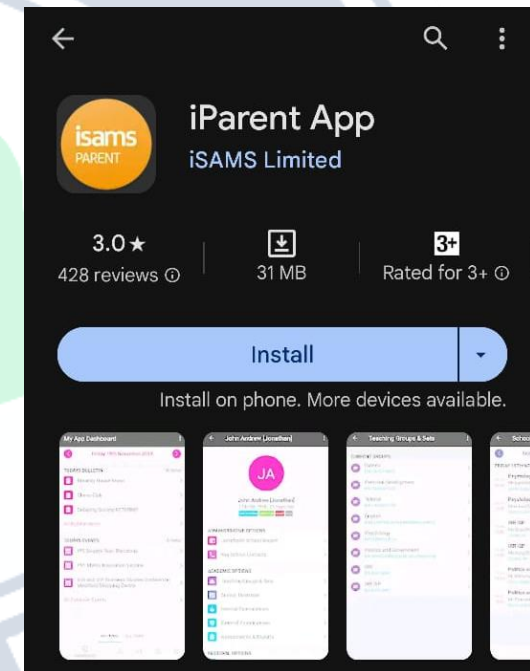
A screenshot of the Parent Portal login page. At the top is the Tenby Schools Ipoh logo. To the right of the logo is a link that says "Create an account". Below the logo, the text "PARENT PORTAL" is displayed. The main heading is "Please enter your login credentials:". There are two input fields: "Username / Email" and "Password". Below these fields is a checkbox labeled "Remember me". To the right of the checkbox is a blue button labeled "Sign In". At the bottom right of the login form is a link that says "[Forgotten your details?](#)". The login form area is highlighted with a yellow rectangular box, and the "Forgotten your details?" link is highlighted with a blue rectangular box.

iSAMS iParent App Installation and Login for (iOS and Android)

iSAMS iParent 应用程序的安装与登录 (iOS 和 Android)

Install the iParent App from Apple Appstore or Google Play Store.

从苹果应用商店或 Google Play 商店安装 iParent 应用程序。



Kindly input the school code associated with your child's school.

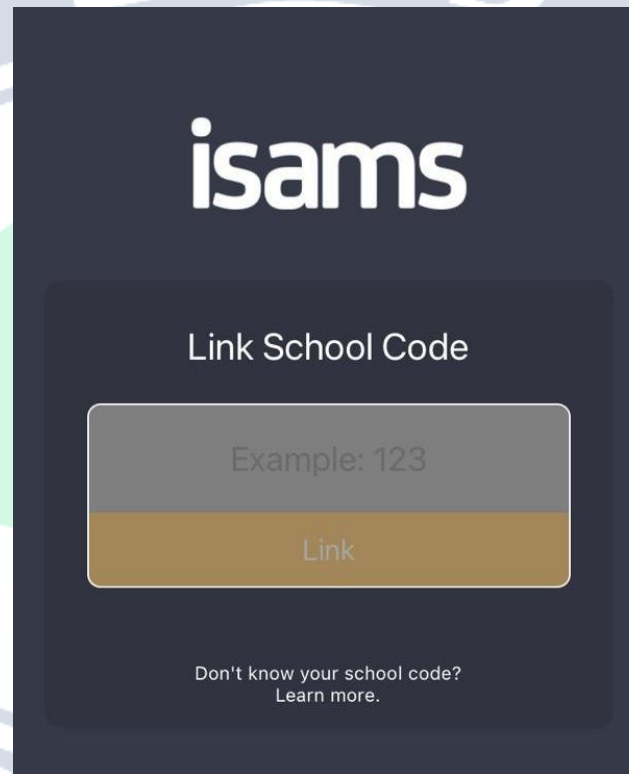
请填写与您孩子所在学校对应的 school code.

Tenby International School

School code = MYIPHI

Sekolah Tenby

School code = MYIPHN



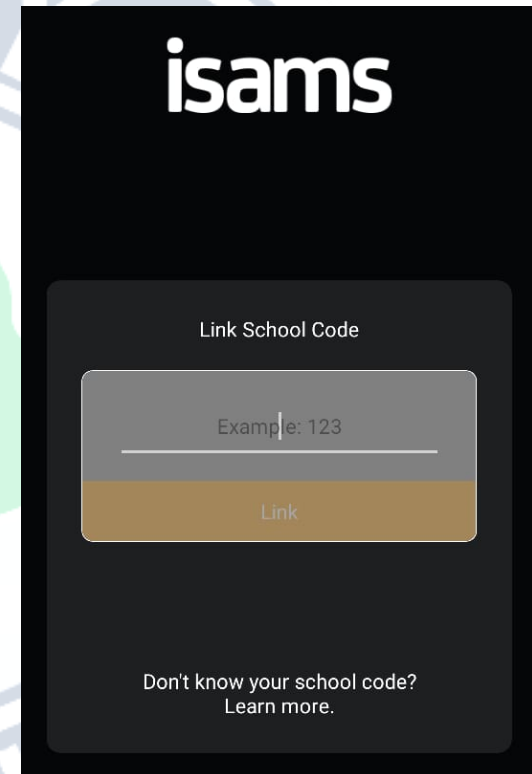
isams

Link School Code

Example: 123

Link

Don't know your school code?
[Learn more.](#)



isams

Link School Code

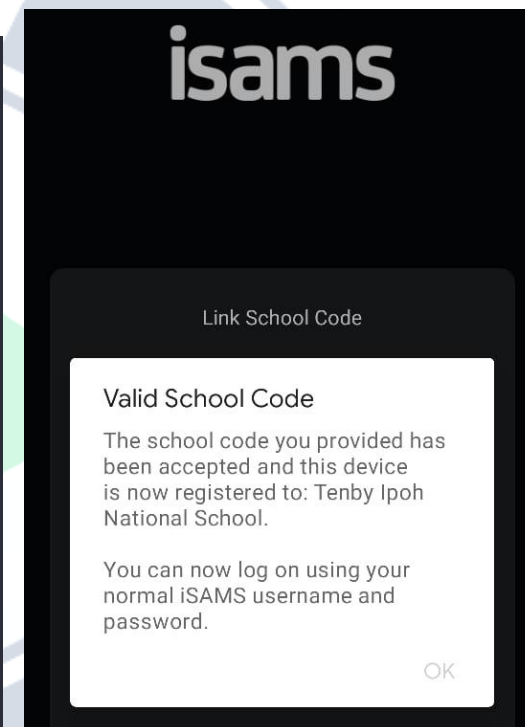
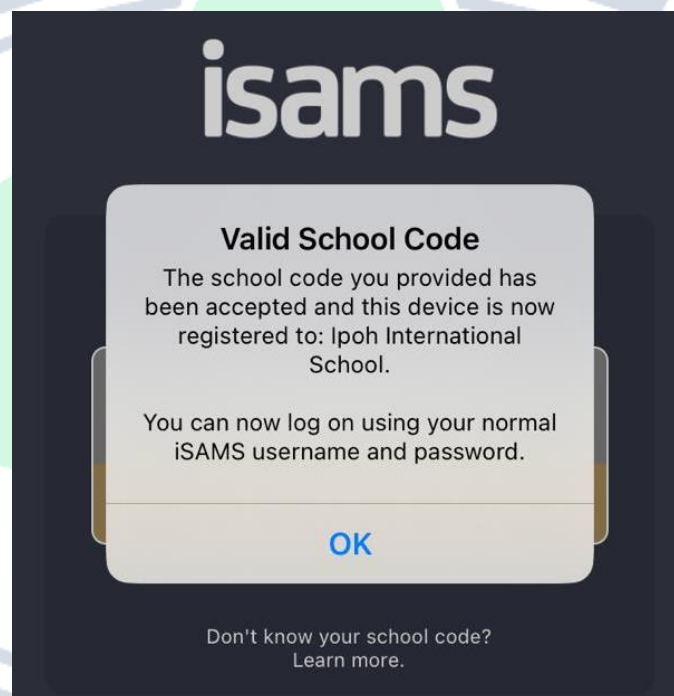
Example: 123

Link

Don't know your school code?
[Learn more.](#)

This screen indicates that you have successfully linked a valid school code. Tap 'OK' to proceed to the login page. Thank you.

这显示您已经关联了一个有效的学校代码。然后点击“OK”继续到登录页面。谢谢。



Please log in with your registered email address and password.

If you've forgotten your login password, please select "[Forgotten your details?](#)" and follow the instructions to reset your password. Thank you.

请使用您注册的电子邮件地址和密码登录。

如果您忘记了登录密码，请选择 "[Forgotten your details?](#)" 并按照说明重置密码。谢谢。

Cancel oh.isamshosting.cloud

isams

IPOH INTERNATIONAL SCHOOL

Please enter your login credentials:

Sign In

[Forgotten your details?](#)

mshosting.cloud

isams

TENBY IPOH NATIONAL SCHOOL

Please enter your login credentials:

Sign In

[Forgotten your details?](#)



If you have any questions welcome to reach us by telephone 05-5252628, ext 130 (IT department) or email to us iphhelpdesk@tenby.edu.my . Thank you.

如果您有任何问题，欢迎通过电话联系我们，电话号码为 05-5252628,分机号 130（IT 部门），或发送电子邮件至 iphhelpdesk@tenby.edu.my 与我们联系。谢谢。