



NEXT GEN EMPLOYABILITY PROGRAM

| Creating a future-ready workforce

Team Members

Student Name : Chandana gerigi
ID :721021104005

College Name

Nehru institute of technology
Coimbatore

Project Title

Notes Sharing Web Application using Django Framework

Abstract | Problem Statement | Project Overview | Proposed Solution |
Technology Used | Modelling & Results | Conclusion



Abstract

In today's digital era, the demand for efficient and easily accessible educational resources is greater than ever. In response to this demand, a collaborative note sharing web application has been developed to facilitate the sharing of academic materials among students

. The application is designed to offer a robust platform for users to upload, download, and share notes in various formats. It utilizes Django, a high-level Python web framework that encourages rapid development and pragmatic design, to ensure scalability, ease of maintenance, and a clear separation of concerns through its Model-View-Template (MVT) architecture.

Key features of the application include user authentication, file management, search functionality for ease of access to specific materials, and a categorization system for organizing notes by subject, topic, or course. Preliminary testing has shown that the application has a user-friendly interface and has been well-received by the target audience, suggesting that it could significantly enhance the learning experience by promoting collaborative study and resource sharing.

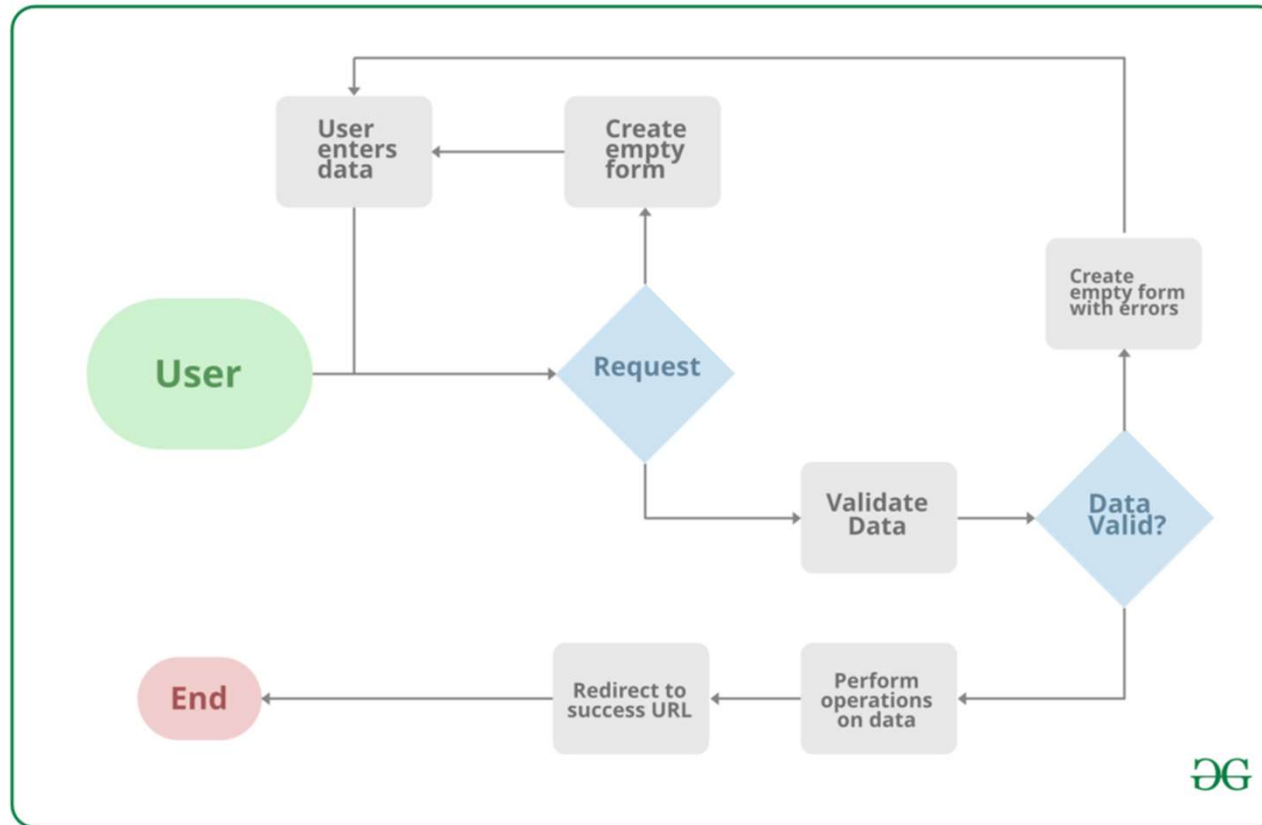
Future work will focus on incorporating advanced features such as collaborative editing, integration with cloud storage services, and implementing machine learning algorithms to recommend personalized content to users based on their interests and study habits.

Problem Statement

One of the major issues that this project aims to solve is the lack of a platform that is intuitive, efficient, and collaborative, specifically designed for students and educators to share and manage academic notes and resources. Even though there are various online platforms available, there remains a significant gap in services that cater specifically to academic collaboration.

As a result, many students have to resort to fragmented and less secure means of sharing study materials. This project is focused on using the Django framework to develop a user-friendly, secure, and scalable web application. This application will not only facilitate the easy sharing and organization of notes but also enhance the overall learning experience through collaborative features and a community-driven approach.

Project Overview



Proposed Solution

The proposed solution is to develop a comprehensive, secure, and user-friendly Notes Sharing Web Application tailored for students, educators, and academic institutions. This application will leverage the Django framework for its robustness, security features, and scalability. Below are the key components of the proposed solution:

1. System Architecture

- **Backend Development:** Utilize Django for server-side logic, database management, user authentication, and session management, ensuring a secure and efficient backend structure.
- **Frontend Integration:** Employ HTML, CSS, and JavaScript, alongside Django's template system, to create an intuitive and responsive user interface that enhances user experience.
- **Database Design:** Design a relational database schema that efficiently stores user data, notes, categories, and interactions to facilitate quick retrieval and secure storage of information.

2. Core Features

- **User Authentication and Authorization:** Implement Django's built-in authentication system to manage user accounts, secure login/logout processes, and ensure user data privacy.
- **Notes Management:** Enable users to upload, download, and manage notes in various formats (PDF, DOCX, PPT, etc.), with features for creating, editing, and deleting notes.
- **Collaboration Tools:** Incorporate features for users to comment on notes, rate them, and engage in discussions, fostering a collaborative learning environment.

Source : GPT 4

3. Security and Privacy

- Implement Django's security best practices to protect against common vulnerabilities such as SQL injection, Cross-Site Scripting (XSS), and Cross-Site Request Forgery (CSRF).
- Ensure data privacy by adhering to regulations such as GDPR for the handling of personal information.

4. Scalability and Performance

- Design the application with scalability in mind, allowing for easy adaptation to increased user numbers and data volume without performance degradation.
- Utilize Django's caching framework to enhance application performance and reduce server load.

5. User Experience (UX) Design

- Follow a user-centered design approach to create an accessible and engaging platform, ensuring that the UI/UX caters to the needs and preferences of the target audience.
- Implement responsive design principles to ensure the application is accessible across various devices and screen sizes.

6. Testing and Quality Assurance

- Conduct thorough testing, including unit tests, integration tests, and user acceptance testing (UAT), to ensure the application is reliable, secure, and user-friendly.
- Utilize Django's testing framework to automate test cases and ensure code integrity.

Technology Used

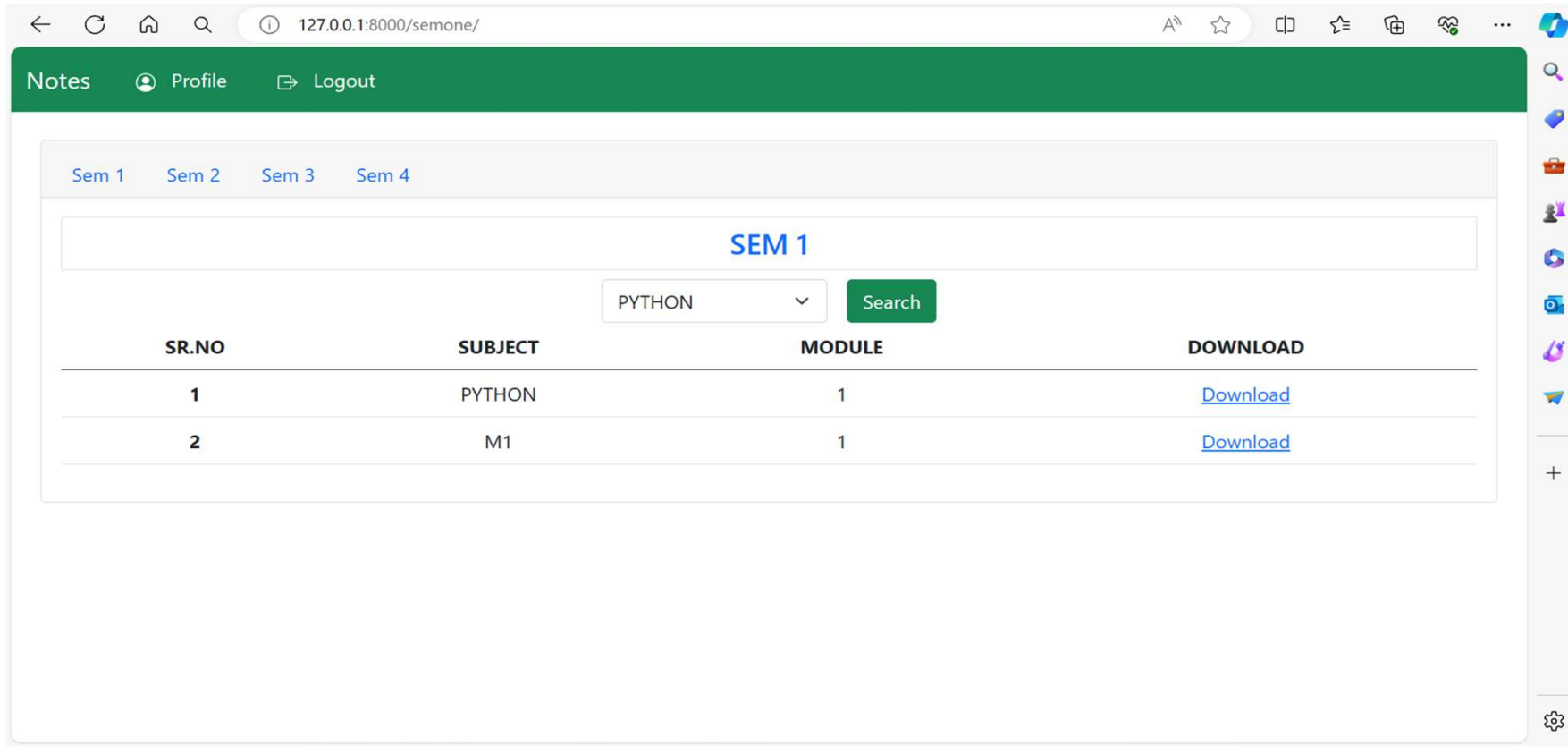
Front-end



Back-end



Modelling & Results

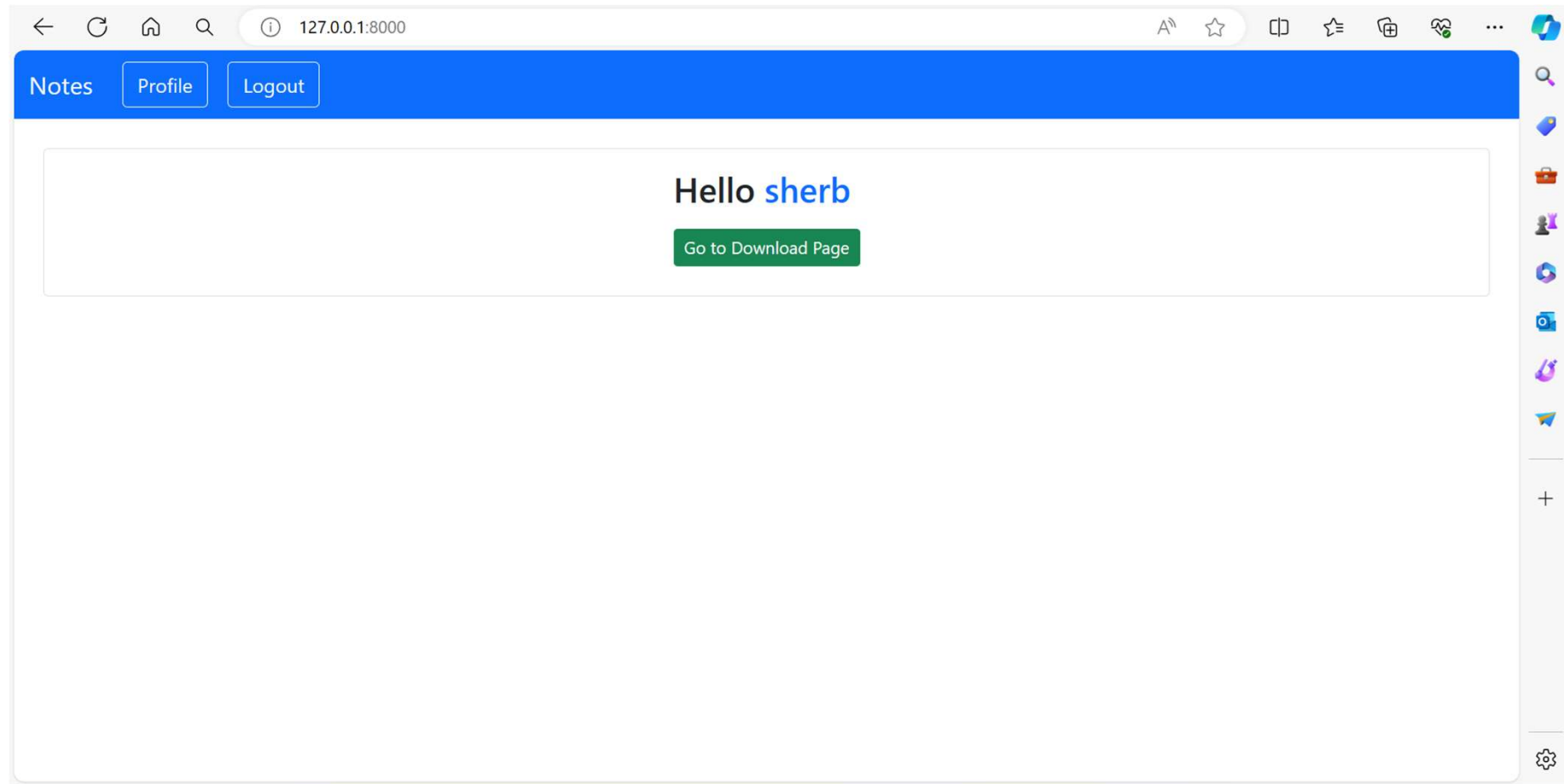


The screenshot shows a web application interface for "SEM 1" results. The browser address bar displays "127.0.0.1:8000/semone/". The application has a green header bar with "Notes", "Profile", and "Logout" links. Below the header, there are tabs for "Sem 1", "Sem 2", "Sem 3", and "Sem 4", with "Sem 1" selected. The main content area features a search bar with "PYTHON" entered and a "Search" button. Below the search bar is a table with four columns: "SR.NO", "SUBJECT", "MODULE", and "DOWNLOAD". The table contains two rows of data. The first row shows "1" for SR.NO, "PYTHON" for SUBJECT, "1" for MODULE, and a "Download" link. The second row shows "2" for SR.NO, "M1" for SUBJECT, "1" for MODULE, and a "Download" link. A vertical sidebar on the right contains various icons for navigation and settings.

SR.NO	SUBJECT	MODULE	DOWNLOAD
1	PYTHON	1	Download
2	M1	1	Download

Source :

Homepage



User-Profile

Notes

Profile

Logout

Username

sherb

First Name

Last Name

Email Name

sherbinsyles31@gmail.com

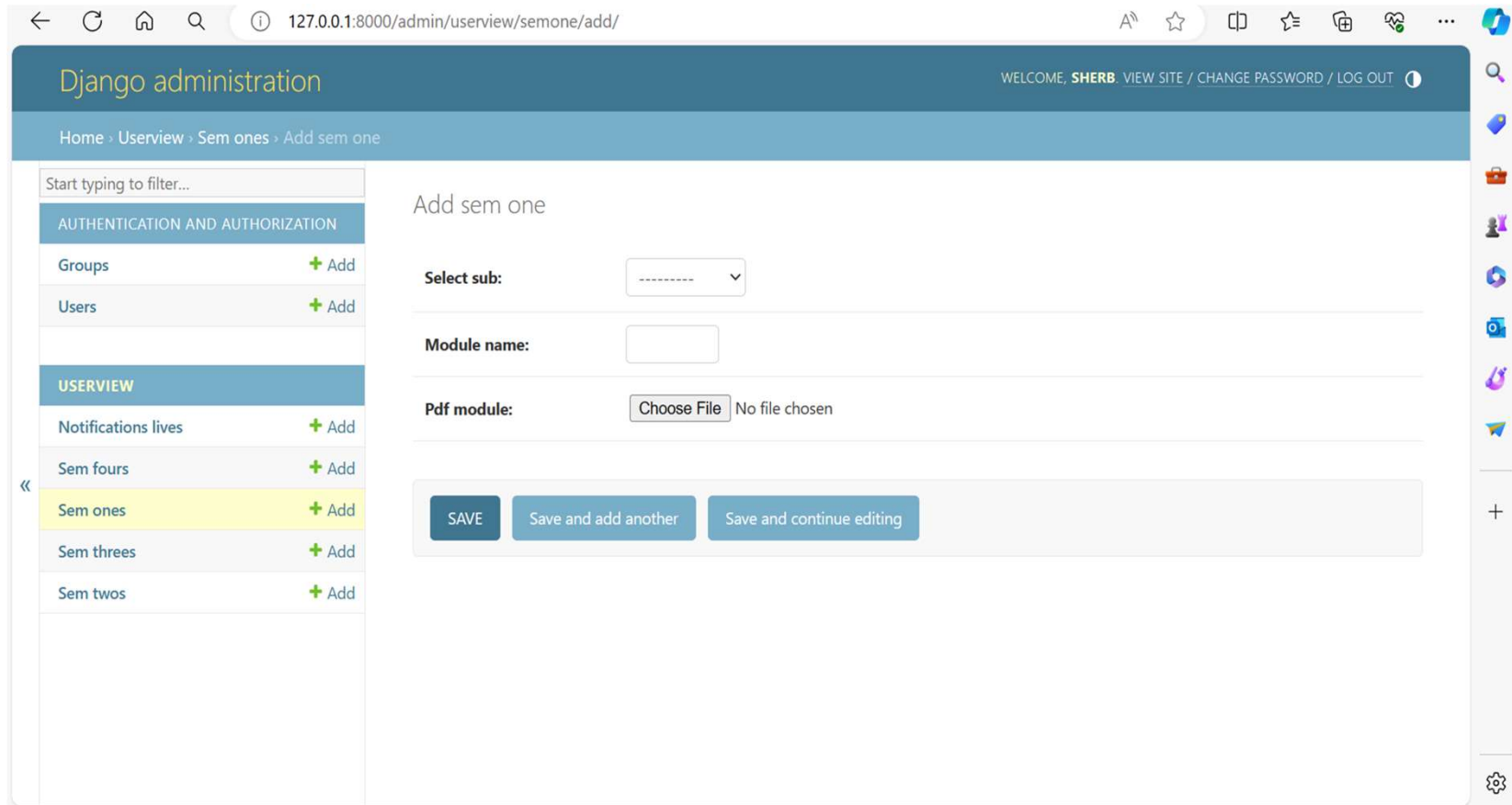
Update



Delete Account



Admin-Page



The screenshot shows the Django administration interface for adding a sem one. The browser address bar displays the URL `127.0.0.1:8000/admin/userview/semone/add/`. The page title is "Django administration". The user is logged in as "SHERB" and can view the site, change their password, or log out. The breadcrumb trail indicates the current location: Home > Userview > Sem ones > Add sem one.

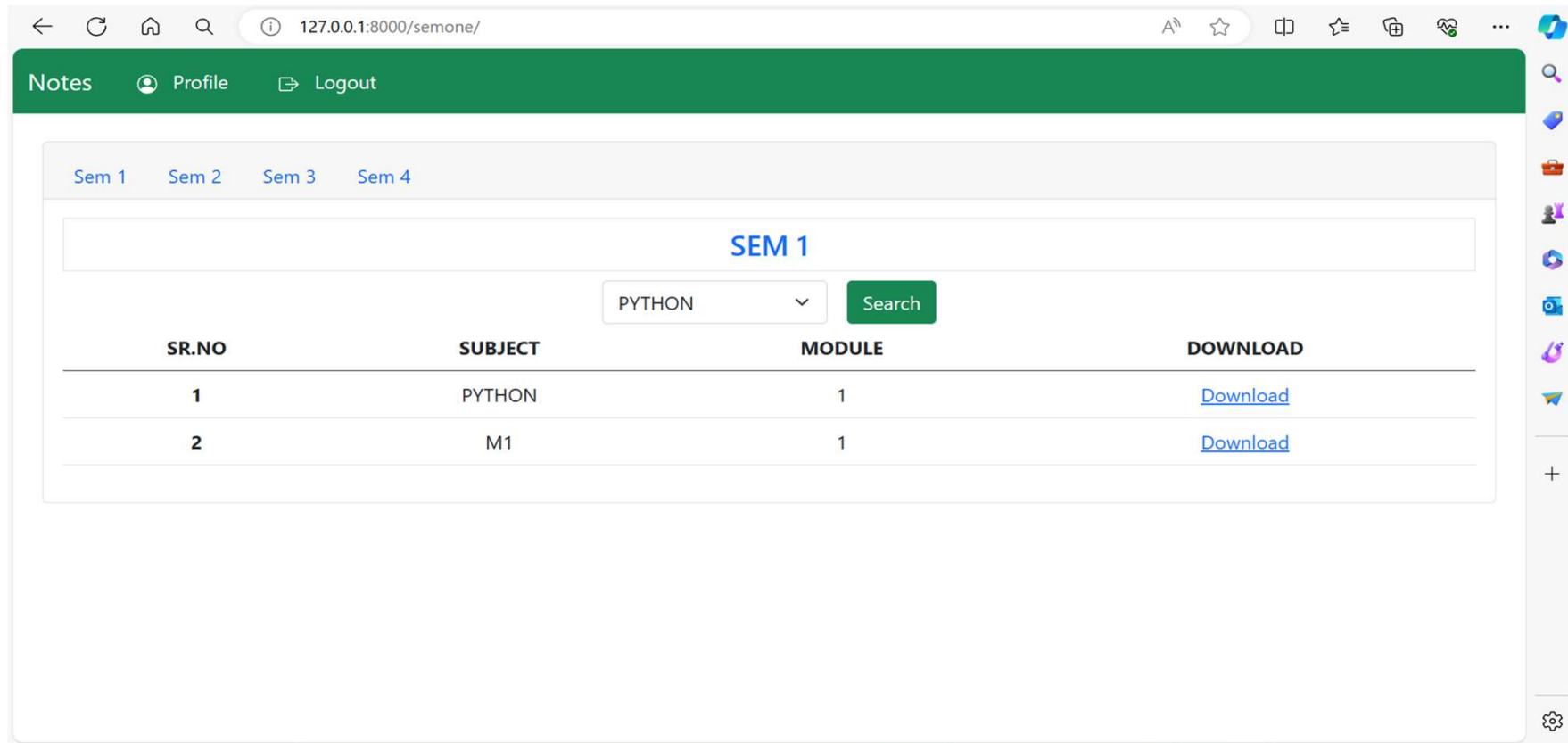
The left sidebar contains a list of models. Under "AUTHENTICATION AND AUTHORIZATION", there are "Groups" and "Users". Under "USERVIEW", there are "Notifications lives", "Sem fours", "Sem ones" (highlighted), "Sem threes", and "Sem twos". Each model has an "Add" button.

The main content area is titled "Add sem one". It contains the following form fields:

- Select sub:** A dropdown menu with a single option.
- Module name:** A text input field.
- Pdf module:** A file upload field with a "Choose File" button and the text "No file chosen".

At the bottom of the form, there are three buttons: "SAVE", "Save and add another", and "Save and continue editing".

Departments-Page



127.0.0.1:8000/semone/

Notes Profile Logout

Sem 1 Sem 2 Sem 3 Sem 4

SEM 1

PYTHON Search

SR.NO	SUBJECT	MODULE	DOWNLOAD
1	PYTHON	1	Download
2	M1	1	Download

Future Enhancements:

The following are some proposed features for an educational application:

1. Integration of Artificial Intelligence and Machine Learning

- Content Recommendation System: The application will use machine learning algorithms to analyze user preferences, behavior, and interactions with the content. This will enable the app to provide **personalized** note recommendations to the users.

2. Enhanced Collaboration Features

- Real-Time Collaboration: The application will introduce real-time editing and commenting features. This will allow multiple users to work on the same document simultaneously, similar to Google Docs.
- Study Groups: The application will enable users to create and join study groups within it. This will foster a more organized and collaborative learning environment.

3. Integration with External Platforms

- Cloud Storage Services: The app will offer integration with cloud storage platforms (e.g., Google Drive, Dropbox). This will allow users to easily upload and backup their notes.

Conclusion

In conclusion, note sharing applications serve as versatile tools that facilitate collaboration, knowledge exchange, and organization across various domains. Whether utilized for educational purposes, professional endeavors, or personal organization, these platforms offer a centralized hub for users to create, share, and collaborate on notes. By promoting efficient communication, enhancing productivity, and fostering learning and growth, note sharing applications play a crucial role in empowering individuals, teams, and communities to connect, collaborate, and succeed in today's digital age. As technology continues to evolve, the significance and impact of note sharing applications are expected to grow, providing invaluable support for collaboration and knowledge sharing in diverse contexts.

Thank You!
