

Revenue

1688M

↑ 0.2%

RevPar

7,337

↑ 0.2%

DSRN

2528

↑ 0.2%

Occupancy %

57.8%

↑ 0.0%

ADR

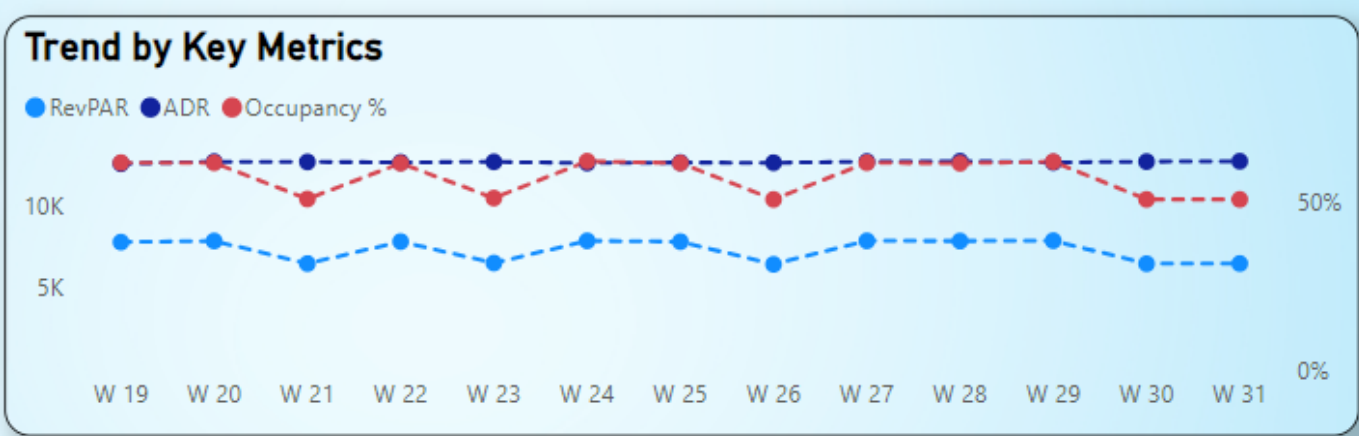
12.70K

↑ 0.2%

Realisation %

70.1%

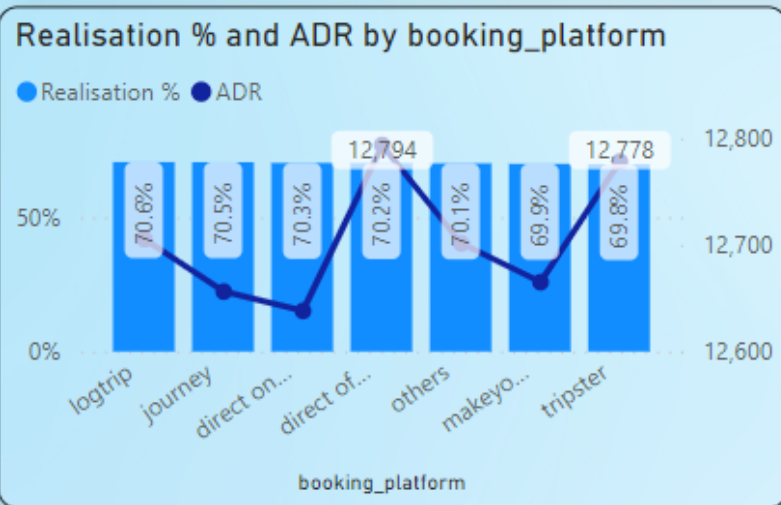
↓ -0.0%



➔

NEXT PAGE

day type	RevPAR	Occupancy %	ADR	Realisation %
Weekday	7,083	55.8%	12,682	69.9%
Weekend	7,972	62.6%	12,725	70.6%
Total	7,337	57.8%	12,696	70.1%



property_id	property_name	city	Revenue	RevPAR	Occupancy %	ADR	DSRN	DBRN	DURN	Realisation %	Cancellation %	Average Rating
19558	Atliq Grands	Bangalore	54M	5,527	44.3%	12,468	107	47	33	70.1%	24.5%	2.37
19559	Atliq Exotica	Bangalore	59M	6,851	53.7%	12,751	95	51	36	70.8%	24.5%	3.04
19560	Atliq City	Bangalore	81M	8,965	65.5%	13,680	99	65	45	69.0%	26.5%	4.28
19561	Atliq Blu	Bangalore	72M	6,774	53.2%	12,722	117	62	43	69.8%	24.6%	3.08
19562	Atliq Bay	Bangalore	81M	9,312	65.7%	14,183	96	63	44	70.5%	24.3%	4.28
19563	Atliq Palace	Bangalore	68M	6,768	53.4%	12,670	110	59	41	69.5%	25.4%	3.02
16558	Atliq Grands	Delhi	36M	7,525	65.8%	11,436	52	34	24	70.0%	25.1%	4.25
16560	Atliq City	Delhi	54M	6,281	53.6%	11,714	95	51	36	71.2%	24.0%	3.01
16561	Atliq Blu	Delhi	57M	8,612	65.7%	13,115	73	48	33	69.9%	25.6%	4.28
16562	Atliq Bay	Delhi	56M	6,254	53.4%	11,712	98	52	36	69.3%	25.2%	3.07
16563	Atliq Palace	Delhi	88M	8,269	66.3%	12,480	117	78	54	70.0%	25.2%	4.27
18558	Atliq Grands	Hyderabad	46M	5,514	53.4%	10,331	91	49	34	69.7%	25.1%	3.06
18559	Atliq Exotica	Hyderabad	47M	4,061	44.6%	9,111	128	57	40	70.6%	24.3%	2.33
18560	Atliq City	Hyderabad	60M	6,068	66.1%	9,185	109	72	51	70.9%	24.1%	4.26
18561	Atliq Blu	Hyderabad	55M	5,679	65.5%	8,676	107	70	49	70.4%	24.3%	4.25
18562	Atliq Bay	Hyderabad	68M	6,216	65.8%	9,446	121	80	56	70.2%	24.7%	4.31
18563	Atliq Palace	Hyderabad	44M	5,014	52.9%	9,480	97	51	36	69.6%	26.0%	3.07
16559	Atliq Exotica	Mumbai	117M	10,629	65.9%	16,141	121	80	56	70.4%	24.6%	4.32
17558	Atliq Grands	Mumbai	74M	7,953	53.6%	14,839	102	55	38	69.9%	25.7%	3.05
17559	Atliq Exotica	Mumbai	83M	10,107	66.1%	15,202	101	67	47	70.8%	24.0%	4.28
Total			1688M	7,337	57.8%	12,696	2528	1461	1025	70.1%	24.8%	3.62

1.69bn

Revenue

57.8%

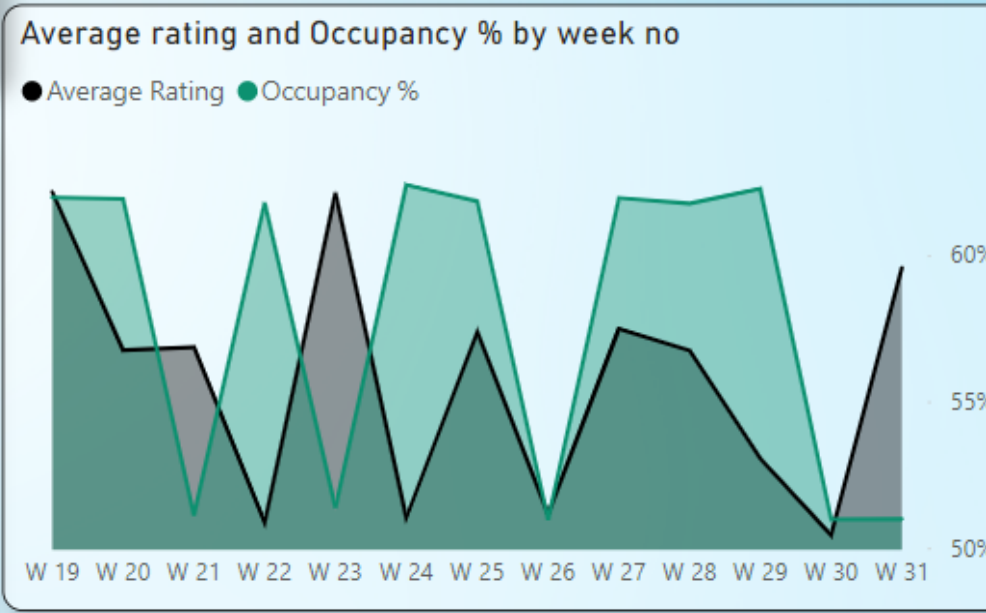
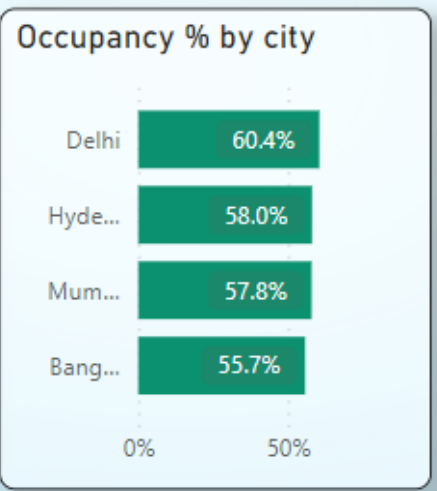
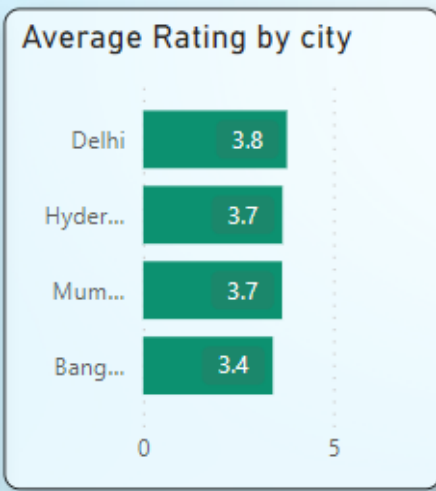
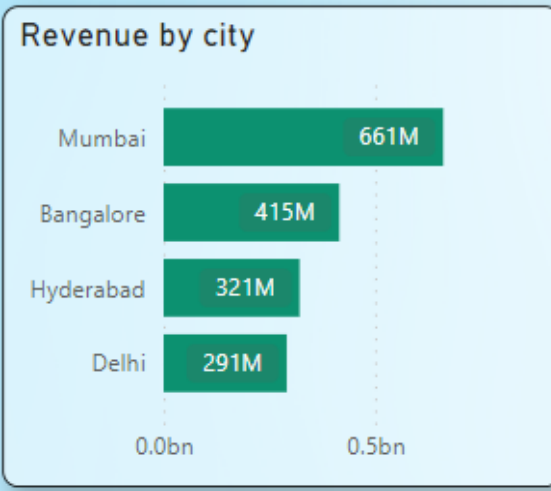
Occupancy %

3.62

Average Rating

24.84%

Cancellation %



property_name	Revenue	Average Rating	Occupancy %	Total Bookings	Cancellation %	Total cancelled bookings	Total Capacity
Atliq Exotica	316M	3.62	57.2%	23162	24.4%	5649	40495
Atliq Palace	300M	3.75	59.9%	23329	25.2%	5873	38948
Atliq City	282M	3.69	59.4%	23032	25.0%	5749	38766
Atliq Bay	257M	3.71	58.3%	21132	24.8%	5245	36218
Atliq Blu	258M	3.96	61.9%	21525	24.7%	5309	34762
Atliq Grands	209M	3.10	52.5%	16825	25.1%	4223	32032
Atliq	65M	2.30	44.6%	3934	24.8%	976	8827
Total	1688M	3.62	57.8%	132939	24.8%	33024	230048

