

FILTER PANEL

Outlet Location Type

All

Outlet Size

All

Item Type

All

\$1.20M

TOTAL SALES



\$141

AVG SALES



8523

NO. OF ITEMS

ITEM

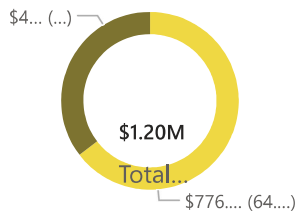
3.9

AVG RATING

5

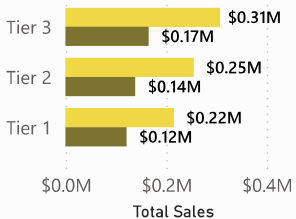
Fat Content

Low Fat Regular

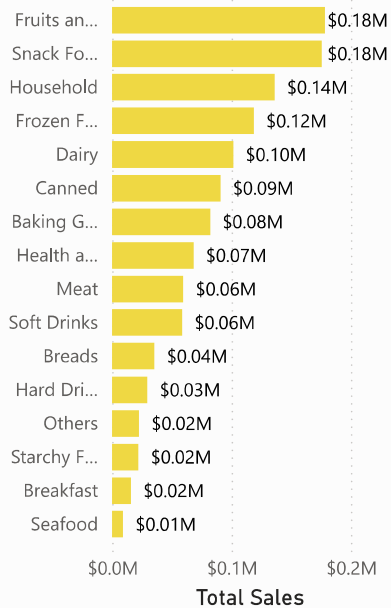


FAT BY OUTLET

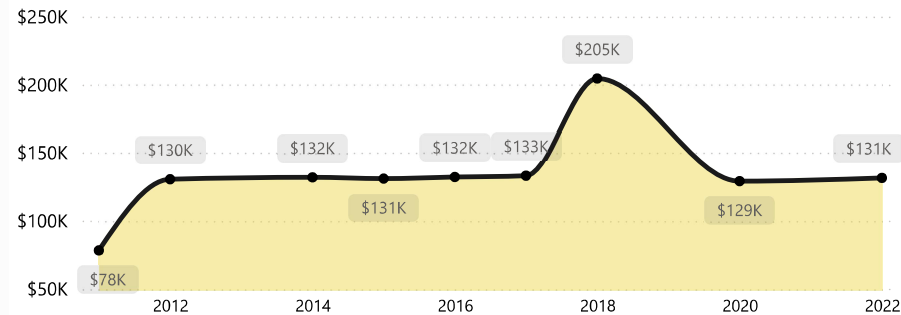
Low Fat Regular



ITEM TYPE

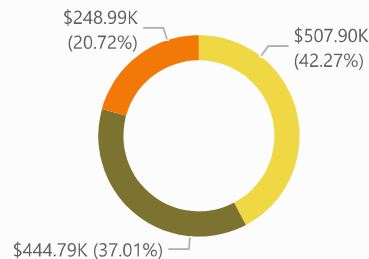


OUTLET ESTABLISHMENT

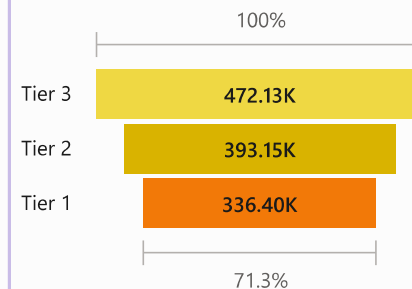


OUTLET SIZE

Medium Small High



OUTLET LOCATION



OUTLET TYPE

| Outlet Type | Total Sales | No. of Items | Avg Sales | Avg Rating | Item Visibility |
|-------------------|-------------|--------------|-----------|------------|-----------------|
| Supermarket Type3 | \$130.71K | 935 | \$140 | 4 | 0.06 |
| Grocery Store | \$151.94K | 1083 | \$140 | 4 | 0.10 |
| Supermarket Type1 | \$787.55K | 5577 | \$141 | 4 | 0.06 |
| Supermarket Type2 | \$131.48K | 928 | \$142 | 4 | 0.06 |