

# Heart Health Dashboard



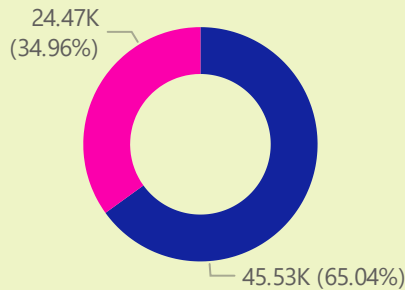
53

Average Age

Age_Group	0	1	Total
21-40	1434	450	1884
41-60	29372	25964	55336
60+	4215	8565	12780
Total	35021	34979	70000

Count of id

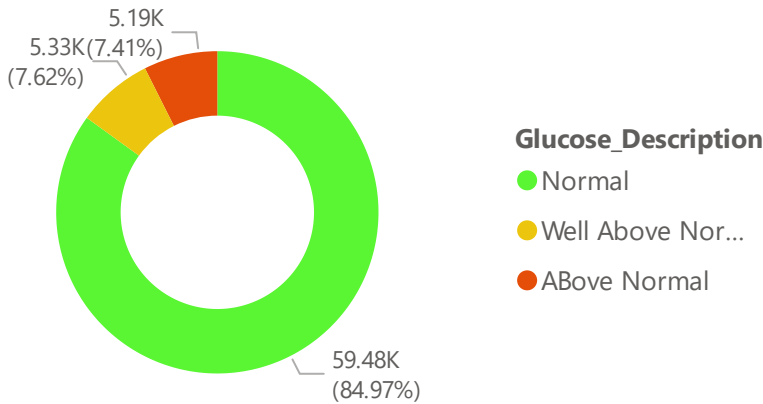
by Gender\_Description



Gender\_Description

Male  
Female

Count of id by Glucose\_Description

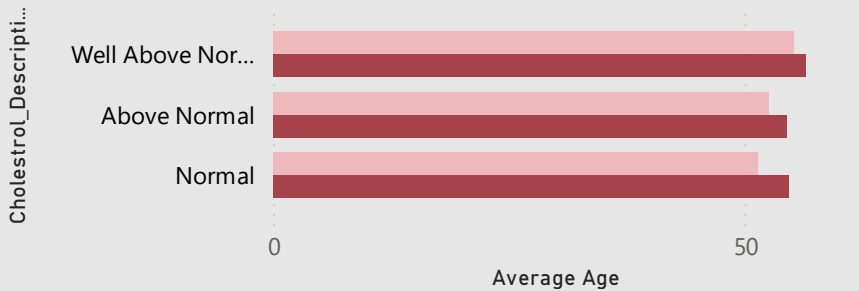


Glucose\_Description

Normal  
Well Above Nor...  
ABove Normal

Average Age by Cholestrol\_Description and cardio

cardio 0 1



Sortings

21-40  
41-60  
60+

Cardiovascular Disease Rate by Smoking and Alcohol Intake Across Age Groups

Smoke\_Alco Non-Smoker & Dri... Non-Smoker & ... Smoker & Dri... Smoker & ...

