

ECOMMERCE SALES DASHBOARD

Segment

Consumer

Corporate

Home Office

YTD Sales

\$768.22K

▼ -1.80%

TREND YOY S



YTD Profit

\$79.44K

▼ -16....

Profit T... YOY



YTD Quantity

#7.0 k

▼ -10.09%

Quantit.YOY Qty



YTD Profit Margin

10.34%

▼ -14.97%

Profit YOY Pr

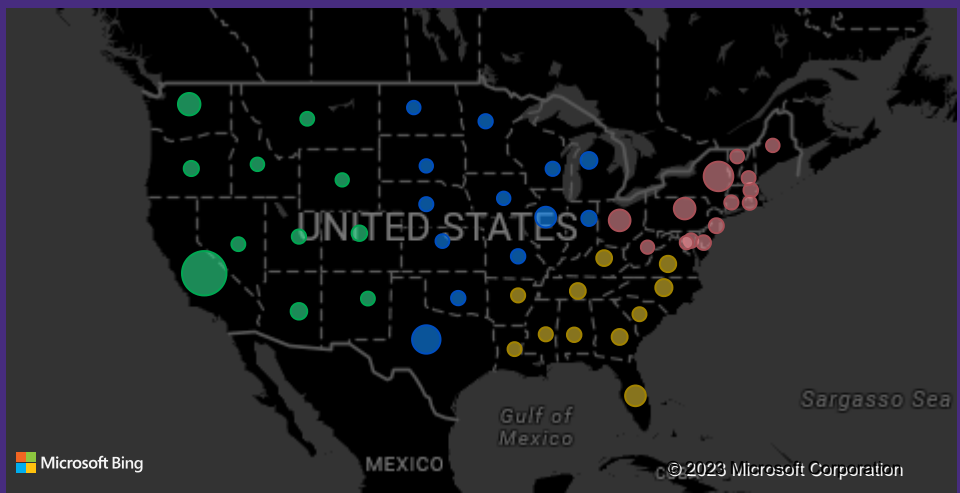


Sales by category


category_name	YTD sales	PYTD SALES	YOY SALES	TREND
Furniture	\$0.77M	0.78M	-1.80%	▼
Office Supplies	\$2.09M	2.09M	-0.08%	▼
Technology	\$0.64M	0.64M	-1.13%	▼

Sales by State

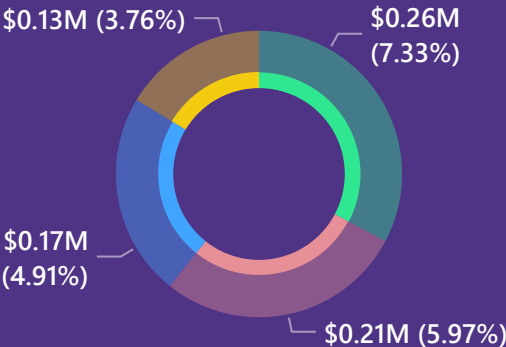
customer_region ● Central ● East ● South ● West



Top 5 Products byYTD Sale



YTD sales by Region



Bottom 5 Products byYTD Sale



YTD sales by Region

