

Sales Dashboard

Beverage Brand

Coca-Cola

Dasani Water

Diet Coke

Fanta

Powerade

Sprite

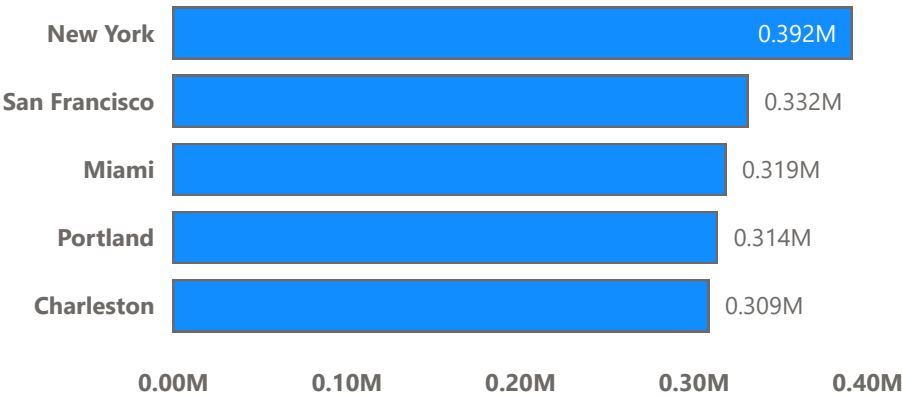
8.22M

Sum of Total Sales

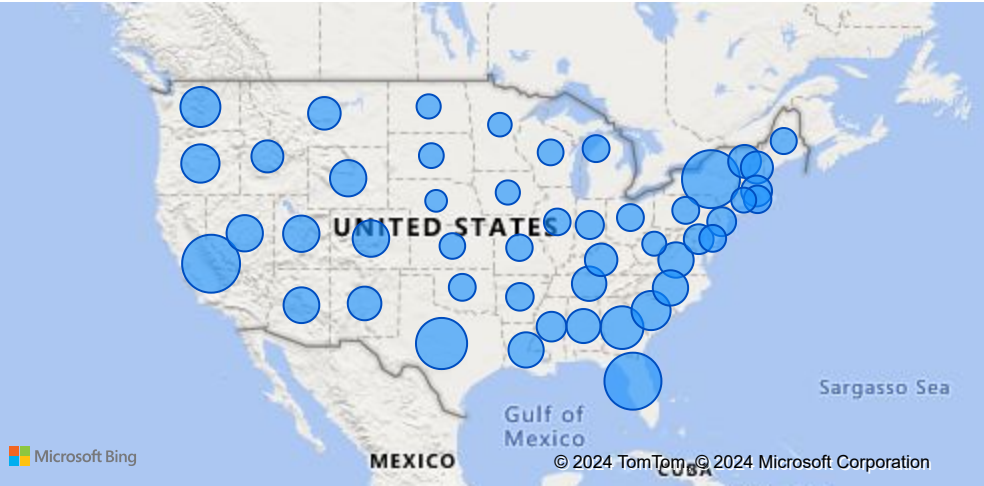
3.04M

Sum of Operating Profit

Total Sales by City



Total Sales by State



0.48

Average of Price per Unit

Beverage Brand	Operating Profit	Operating Margin	Total Sales
Coca-Cola	767,510	244	1,923,053
Dasani Water	618,630	239	1,639,063
Diet Coke	473,806	216	1,391,088
Fanta	355,685	228	969,888
Powerade	416,421	225	1,133,675
Sprite	409,090	219	1,158,400
Total	3,041,142	1,372	8,215,165

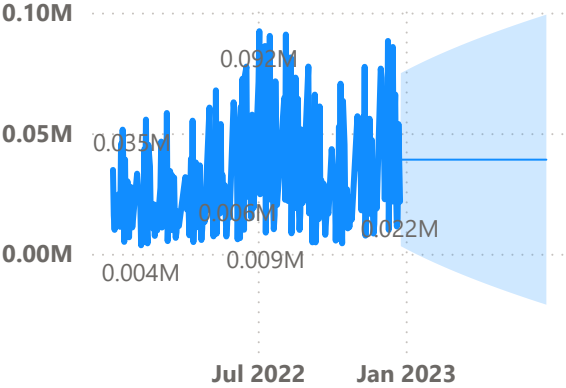
Ask Any Question



Ask a question about your data



Sales Forecast for Six months



Profit

Year 2022

Quarter Qtr 1

Month

