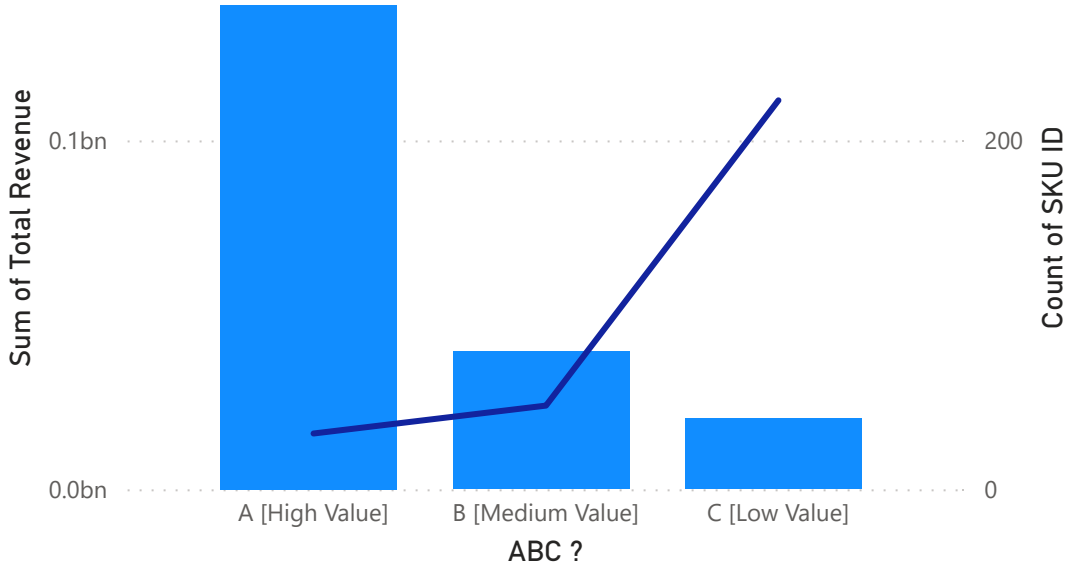


Auto recovery contains some recovered files that haven't been opened.

View recovered files

Sum of Total Revenue



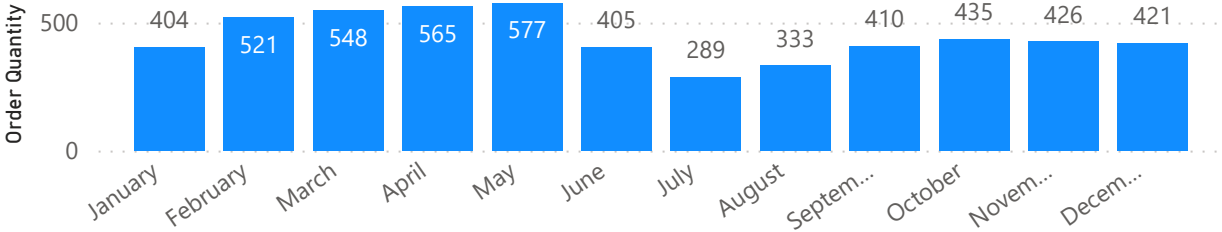
303

Count of SKU ID

77.33M

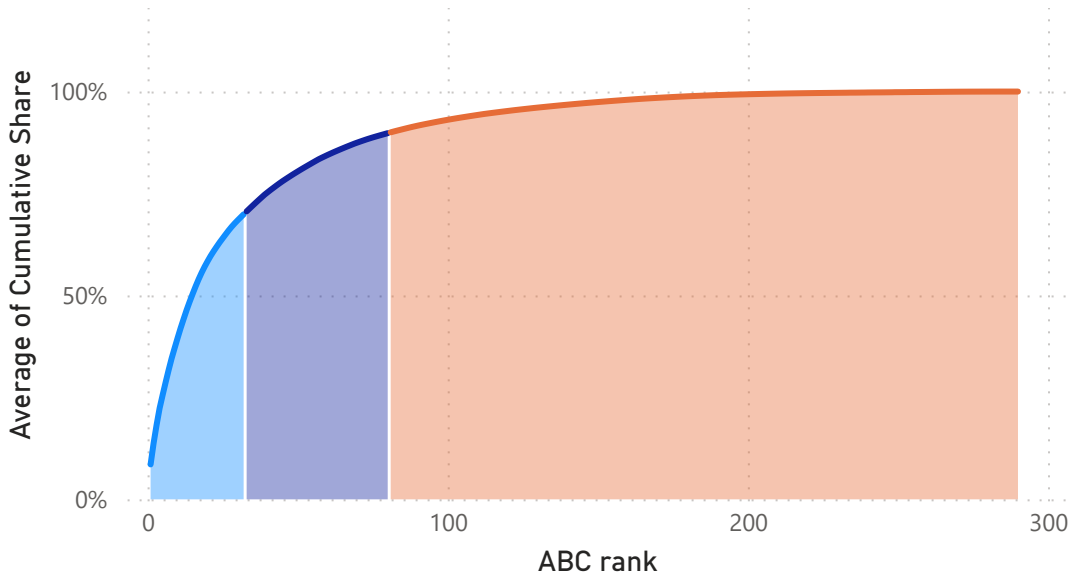
Sum of Value in WH

Order Quantity by Month



Average of Cumulative Share by ABC rank and ABC ?

ABC ? A [High Value] B [Medium Value] C [Low Value]



SKU ID	Current Stock Quantity	Unit Price	Average Lead Time (days)	Maximum Lead Time (days)
1009AA	7,210.00	28.76	30	48
1077CA	46,516.00	22.98	45	70
1083AA	48,210.00	29.02	45	68
1116CA	33,398.00	32.80	90	140
1126CA	39,270.00	32.80	45	62
1130AA	13,622.00	17.27	90	139
1145BA	1,816.00	85.30	45	60
1161AA	197.00	136.59	90	142
1163CA	2,161.00	94.66	90	136
1193BA	2,957.00	815.00	90	138
1196AA	1,253.00	30.00	90	128
1206CA	700.00	220.00	45	60