

HR ANALYSTICS Dashboard

Attrition Count
237

Employee Count
1,470

Attrition Rate
0.16

Active Employees
1,233

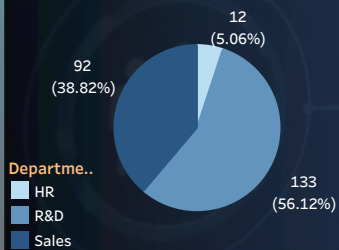
Avg. Age
37

Attrition by Gender

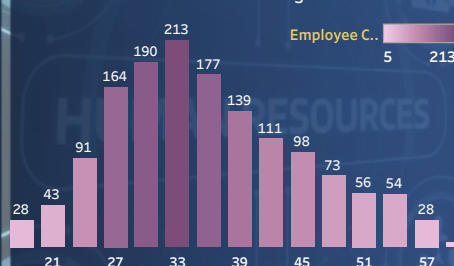
Female **87**

Male **150**

Department Wise Attrition



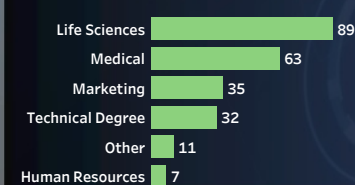
No of Employee by Age Group



Job Satisfaction Rating

Job Role	Job Satisfaction				Gi
	1	2	3	4	
Healthcare ..	26	19	43	43	
Human Res..	10	16	13	13	
Laboratory ..	56	48	75	80	
Manager	21	21	27	33	
Manufactur..	26	32	49	38	
Research Di..	15	16	27	22	
Research Sc..	54	53	90	95	
Sales Execu..	69	54	91	112	

Education Field Wise Attrition



Attrition Rate by Gender for different Age Group

