

PIZZA SALES REPORT

Jan 15 - Dec 15

pizza_category

All

order_date

01-01-2015

31-12-2015

Home

Best/Worst Sellers

BUSIEST DAYS & TIMES

DAYS

Orders are **highest on** weekends ,**Friday / Saturday** evenings.

MONTHLY

There are **maximum orders** from Months of **July and January**.

SALES PERFORMANCE

CATEGORY

Classic Category contributes to **maximum sales & total orders**.

PIZZA

Large size pizza contributes to **maximum sales**.

817....

Total Revenue



38.31

Avg Order Values

49574

Total Pizzas Sold

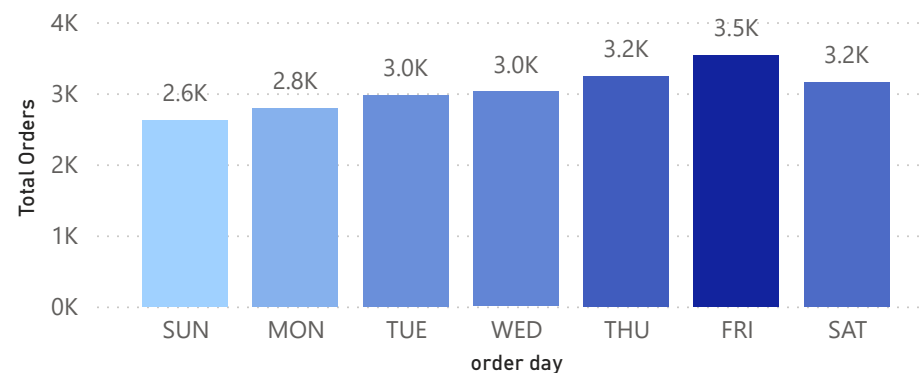
21350

total_orders

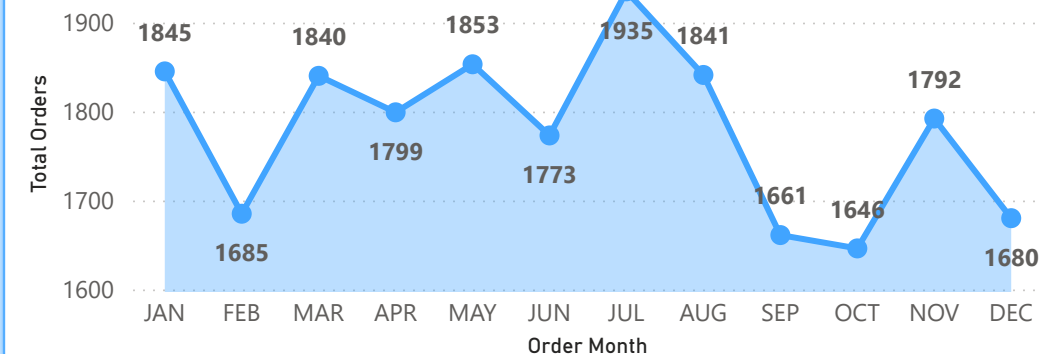
2.32

average_pizzas_per_order

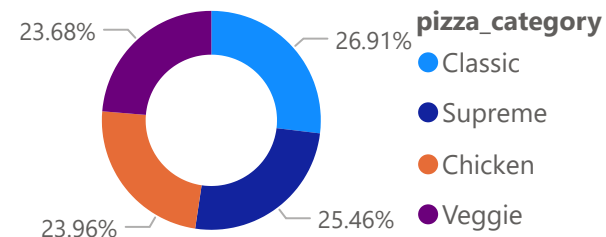
Daily Trend For Total Orders



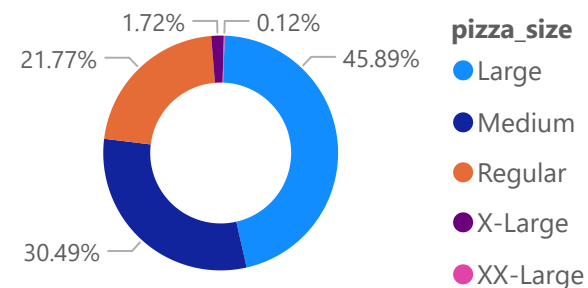
Total Orders by Order Month



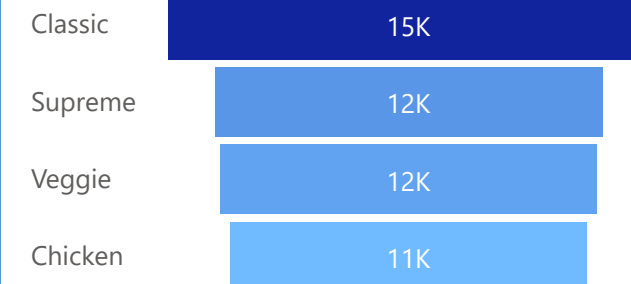
% of Sales By by pizza_category



% of Sales By by pizza_size



Total Pizzas Sold by pizza_category



PIZZA SALES REPORT

Jan 15 - Dec 15

pizza_category

All

order_date

01-01-2015

31-12-2015

Home

Best/Worst Sellers

BUSIEST DAYS &

DAYS

Orders are **highest on**
weekends ,**Friday / Saturday**
evenings.

MONTHLY

There are **maximum orders**
from Months of **July and**
January.

SALES PERFORMANCE

CATEGORY

Classic Category contributes to
maximum sales & total orders.

PIZZA

Large size pizza contributes to
maximum sales.

817....

Total Revenue



38.31

Avg Order Values

49574

Total Pizzas Sold

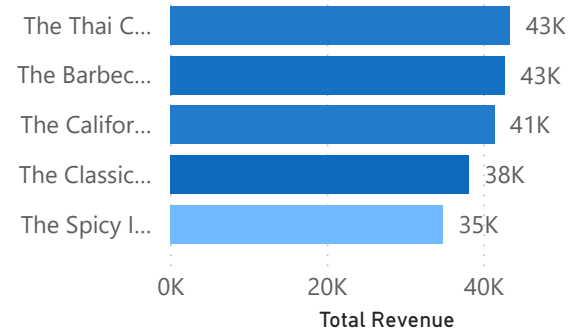
21350

total_orders

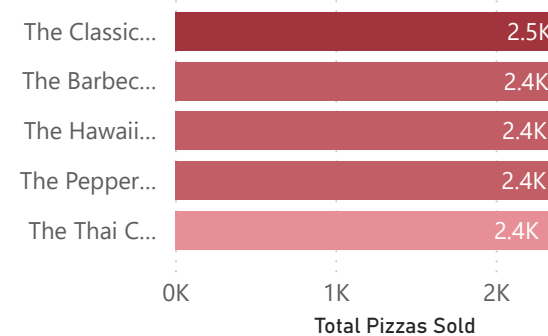
2.32

average_pizzas_per_order

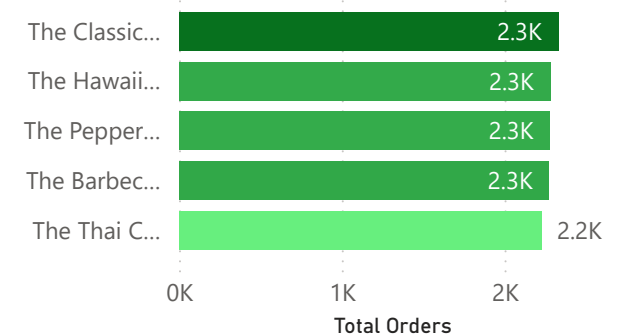
Top 5 pizzas by revenue



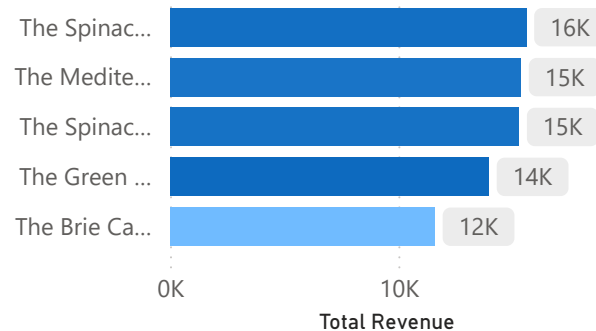
Top 5 pizzas by quantity



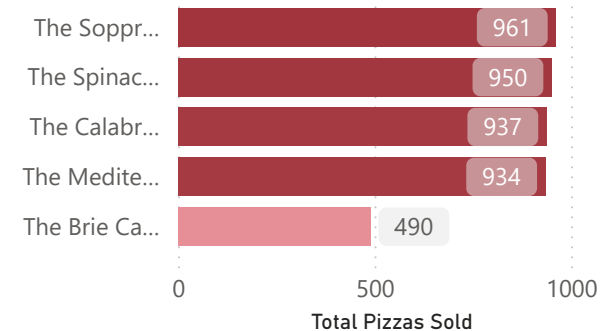
Top 5 pizzas by total orders



Bottom 5 pizzas by revenue



Bottom 5 pizzas by quantity



Bottom 5 pizzas by total orders

