

# Healthcare Appointment

No show  
Predictions

Key influencers

Top segments

When is AppointmentID more likely to be

High

?

We found 4 segments and ranked them by Average of Appo...

5.77M

Segment 1

Average of App...  
Population count

5.77M  
6116

5.77M

Segment 2

Average of App...  
Population count

5.77M  
7657

5.73M

Segment 3

Average of App...  
Population count

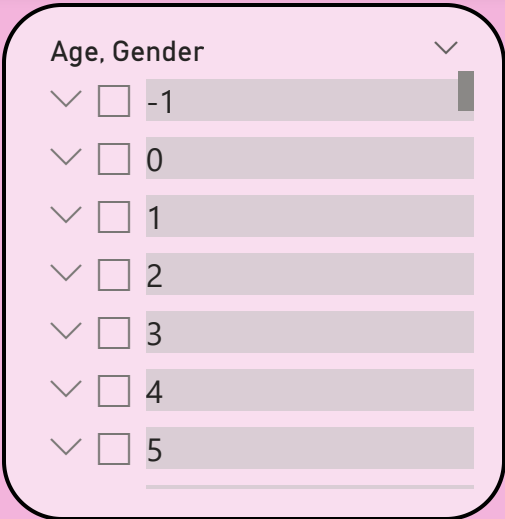
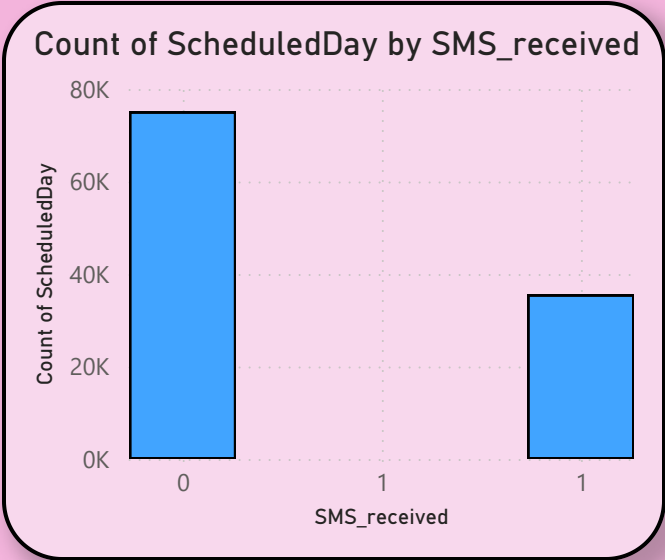
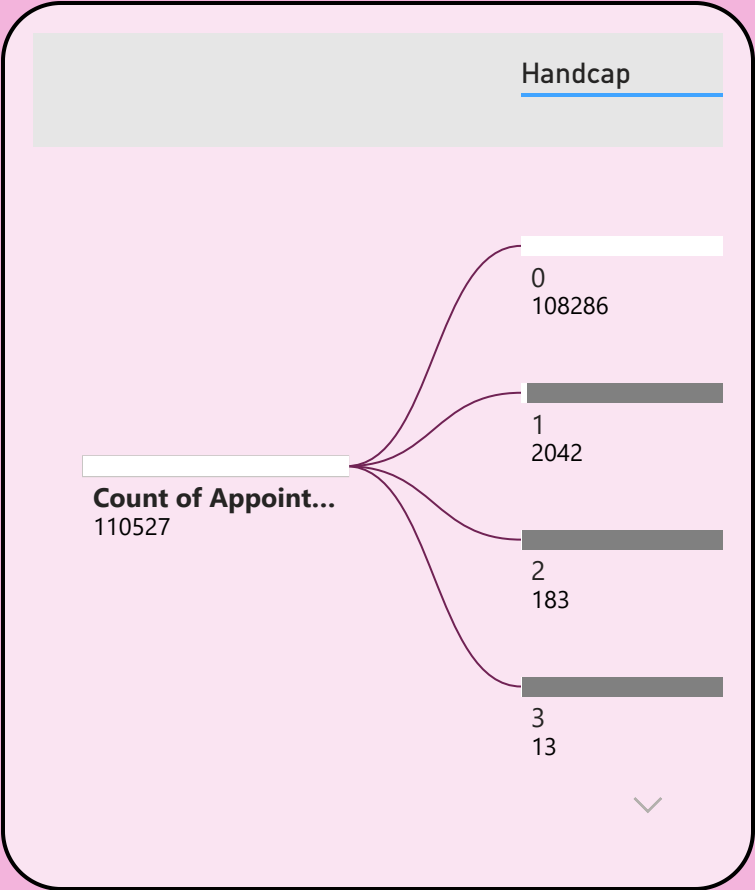
5.73M  
6838

5.69M

Segment 4

Average of App...  
Population count

5.69M  
44606

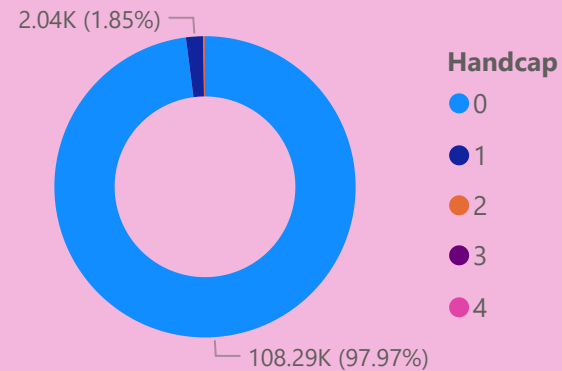


# No Show Predictions

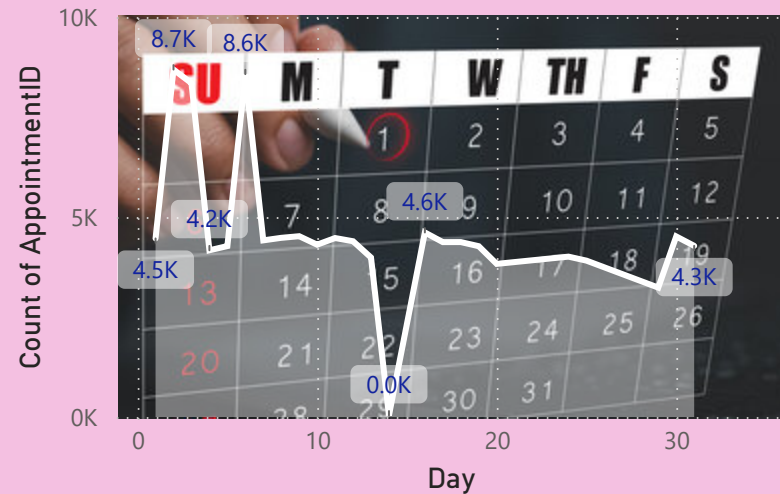
## Neighbourhood

- ☐ AEROPORTO
- ☐ ANDORINHAS
- ☐ ANTÔNIO HONÓRIO
- ☐ ARIIVALDO FAVALESSA

## Count of AppointmentID by Handcap



## Count of AppointmentID by Day



## Sum of Alcoholism by Year and PatientId

2016				
	72411...	22377...	18894...	
	3666...	9...	9...	1...
	4674...	4...		
	3111...	1...		
	4949...	1...		

## Count of Neighbourhood by Gender and Age

