

## Description

The "Tea Time Cafeteria" mobile application is designed to provide users with a convenient and effective food ordering platform from a cafeteria. The UI design for the app was well thought out, planned, and developed in Figma, considering user experience and the look and feel of the final application. It started by performing extensive research on the needs of the user and how the apps presented by competitors are faring. This was followed by wireframing to outline the basic structure and flow of the app, to make sure that all integral constituents are accounted for.

It displays a launching screen with a logo, designed using Adobe Photoshop, that determines the tone of experience. Then come the onboarding screens, which walk the new user through the features and benefits of the app. The design for the registration and login screens is uncomplicated, therefore letting any kind of user create an account or log in with ease. When a user logs in, he or she will also be able to see an account page where personal information is kept, like his or her history of orders, together with options to edit the account details.

The home screen of the app comprises a navigation bar, a promotional banner, and buttons for categories of brunch items, cakes, cold drinks, and hot drinks. The menu page is designed with a searchable list of food items, which include an image, name, price. The food item detail screen includes detailed information about every food item, such as descriptions and prices, along with quantity selectors. The cart page summarizes the items selected, their total price, and the option to check out. The delivery/pickup choosing page allows a user to choose between delivery or pickup. The delivery address filling page allows a user to enter his address for delivery. A user can review his order, enter payment information, and place his order on the checkout page.

Overall, the Tea Time Cafeteria application is designed for consistency, as there is a flow of one cohesive color scheme and typography. Adding to its visual appeal, it comes with high-quality icons and imagery. The layout is easy to use and intuitive. It also took accessibility into consideration through high-contrast colors, readable fonts, and interactive elements that are easily tappable.

The Tea Time Cafeteria mobile application UI design focuses on putting the user at the core and delivering hassle-free food ordering experiences. Further integration with loyalty programs, recommendation features, and real-time order status tracking can be added for increased engagement and satisfaction of users.

## Screenshots

### Launching Screen

The launching screen of the "TeaTime Cafeteria" mobile application is designed to create an inviting first impression for users. At the center of the screen, the app features a prominently displayed logo, which has been meticulously crafted using Adobe Photoshop. The logo is the visual centerpiece, embodying the brand identity of TeaTime Cafeteria and setting a welcoming tone for the app.



## Onboarding Screens

The onboarding process of the "TeaTime Cafeteria" mobile application is designed to introduce new users to the key features and benefits of the app through a total of three main onboarding screens. The focus of each one will be on another particular feature of the service that makes it

### QUALITY FOOD

2:30



The very first onboarding screen sets the tone for the great quality of food the end-user is to have with TeaTime Cafeteria. It shows appealing pictures of the cafe's signature dishes with the headline "Quality Food." Further description on the bottom explains the cafe's regard for quality through the cooking of meals prepared from fresh, high-quality ingredients, ticking many types of taste buds. This screen tells users that they can put their trust in great culinary experiences with every order.



### QUALITY FOOD

food quality is the quality characteristics of food that is acceptable to consumers. we provide best quality food in town.

BACK



NEXT



## FAST DELIVERY

we provide the fastest  
delivery system. we will  
reach food in your home  
within 30 minutes.

[BACK](#)[NEXT](#)

### FAST DELIVERY

The second onboarding screen would be about the delivery service quality in terms of speed and efficiency. Titled "Fast Delivery," this screen features graphics that depict fast and reliable delivery. The description goes ahead to assure the customer that TeaTime Cafeteria values their time and sees to it that the meal is delivered on time so that it still remains fresh and has all the taste. This screen would therefore instill confidence that the application can deliver fast and reliable services.

## 24/7 SERVICE

2:30



The third onboarding screen details when TeaTime Cafeteria is available daily. On this screen, with the headline "24/7 Service," it showcases images reflecting the capability of the café to be able to service clients anytime during the day and even at night. The description underneath resonates with the convenience of ordering good food any time one feels hungry, ensuring that the user knows they can count on the app for their culinary needs at any time of the day.



## 24/7 SERVICE

24/7 hour delivery service  
that can eat your food  
anytime when u get  
hungry.

GET STARTED



Every onboard screen has a familiar look to it, in terms of color and typography, which carries through with the identity that is created for TeaTime Cafeteria. Collectively, these screens provide a compelling introduction to the core features of the application, thus setting the stage for a good user experience.

## Login Page

The login page of the "TeaTime Cafeteria" mobile application is simply designed and easy to understand. The clearly visible first part of the page shows the TeaTime Cafeteria logo, while other parts of the page provide input fields for the user's email and password. An "obvious" "Login" button enables an easy access, whereas a "Forgot Password?" link is also given whereby account restoring is a piece of cake. Below is a link based at the very bottom that goes to the registration page for new users, which helps in keeping up a clear and easy login process since the layout is consistent with the warm welcome styles.

2:30

WELCOME BACK !  
Please Login To Continue Using The App.

TEATIME CAFETERIA  
SRI LANKA

Food Delivery

TEATIME CAFETERIA  
SRI LANKA


email or user name

Password

[Forgot Password ?](#)




Login

or login with  
email




Don't have an account? [Sign Up!](#)


## Sign Up Page

2:30   

**SING UP !**  
Please Register With Email And Sign Up  
To Continue Using The App.



**TEATIME CAFETERIA  
SRI LANKA**

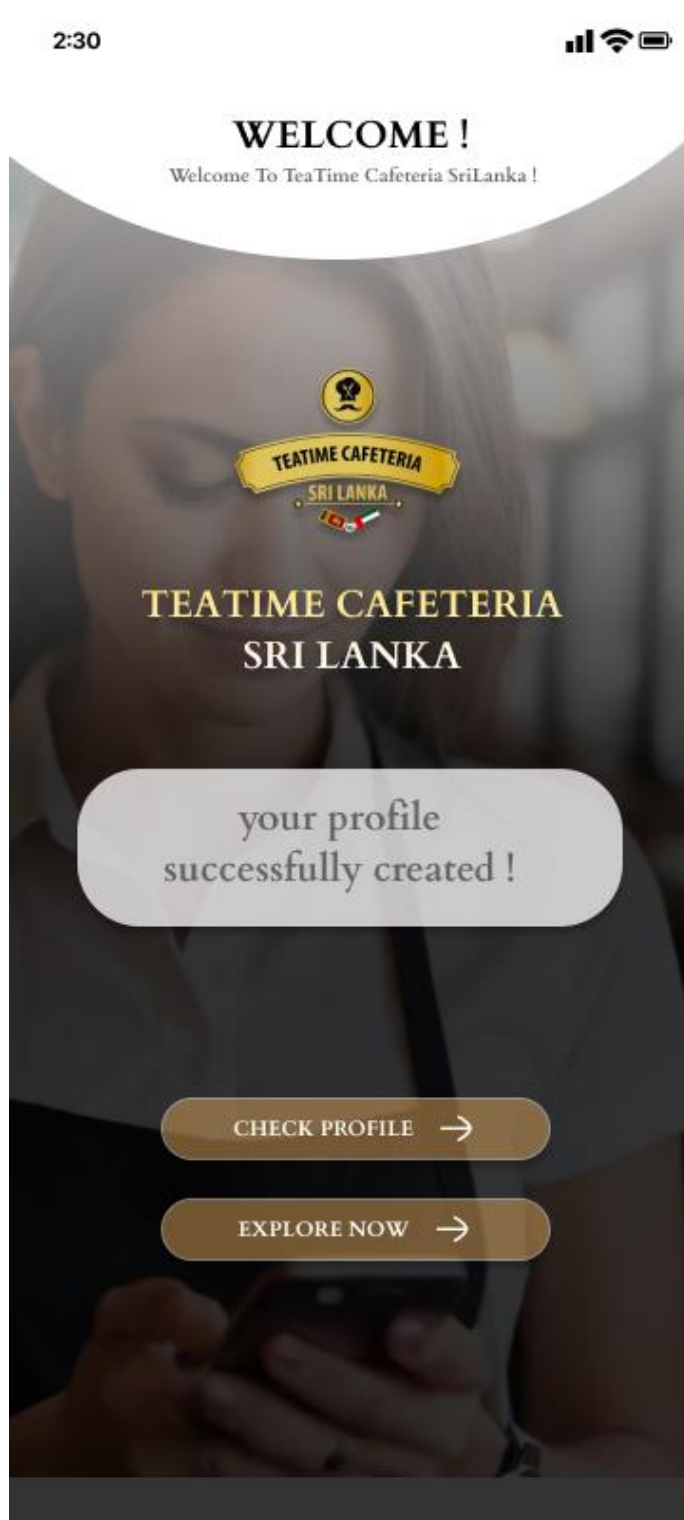
or login with email 

You already have an account? [Login !](#)

Sign-up page of the mobile application "TeaTime Cafeteria" is simple and clean. At the very top, it will indicate the brand identity through the logo "TeaTime Cafeteria". Below, there will be indication to input users' full name, email, and password with well-labeled input fields. Most importantly, a clearly visible "Sign Up" button at the



## Successful Registration Page

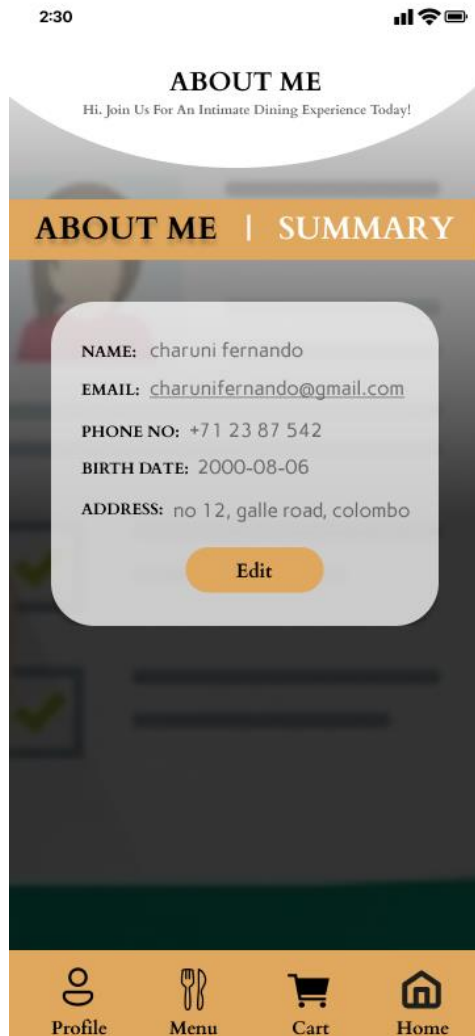


On successful registration, users shall be redirected to a signup success notification page. The page contains a warm-toned confirmation message, for example, "Sign Up Successful!" and a short welcome message. Then, an easily recognizable "Continue" button will route the user to the main app interface, making the transition from signup to usage very smooth.



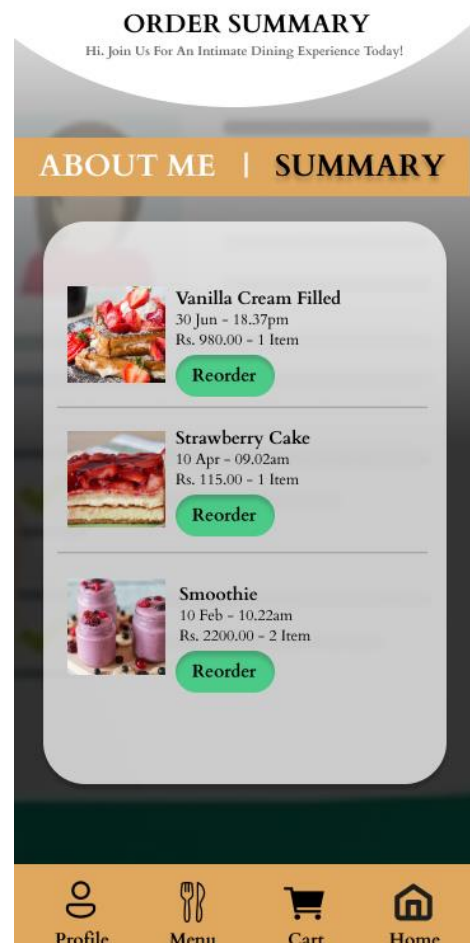
## User Profile Page

The user profile section of the "TeaTime Cafeteria" mobile application includes two major pages: the "About Me" page and the "Summary" page. Another page is the "Profile Edit" page, which enables updates related to the users.



### About Me Page

The "About Me" page obviously has personal information organized. At the top, followed by the full name, email address, and contact number. Below these details is a small bio section where a user can add a touch of personality with a self-description or the things they like. This page is designed to give users a personalized experience and an easy reference to their basic information.






### Summary Page

The "Summary" page displays all the user's activities within the application. This includes the list of their recent orders, such as the date, items purchased, total amount, and order status

## Profile Edit Page



The "Profile Edit" page is where information concerning their profiles can be edited by the user. This includes the ability to update a profile picture, full name, email address, contact number, and editing of the bio. Every field is appropriately labeled and editable, with a "Update" button at the bottom to confirm any update. This page design is user-friendly, hence guaranteeing that making changes to personal information is not a problem.

2:30




# WELCOME CHARUNI !

Hi, Join Us For An Intimate Dining Experience Today!



## EDIT YOUR PROFILE DETAILS!

Charuni| 

charunifernandz@gmail.com

+71 23 87 542

2000-08-06

★★★★★★★★

★★★★★★★★

Update

## Home Page

2:30



# TeaTime Cafeteria SriLanka



Start New Order



At the very top of the home screen, the "TeaTime Cafeteria" mobile app has a large "Start New Order" button to begin with. Scrolling down a bit further, high-quality images are used to show popular menu items and promotions. At the bottom, there's a navigation bar with icons for Profile, Menu, Cart, and Home to let users navigate to those sections with a simple tap.



Profile



Menu

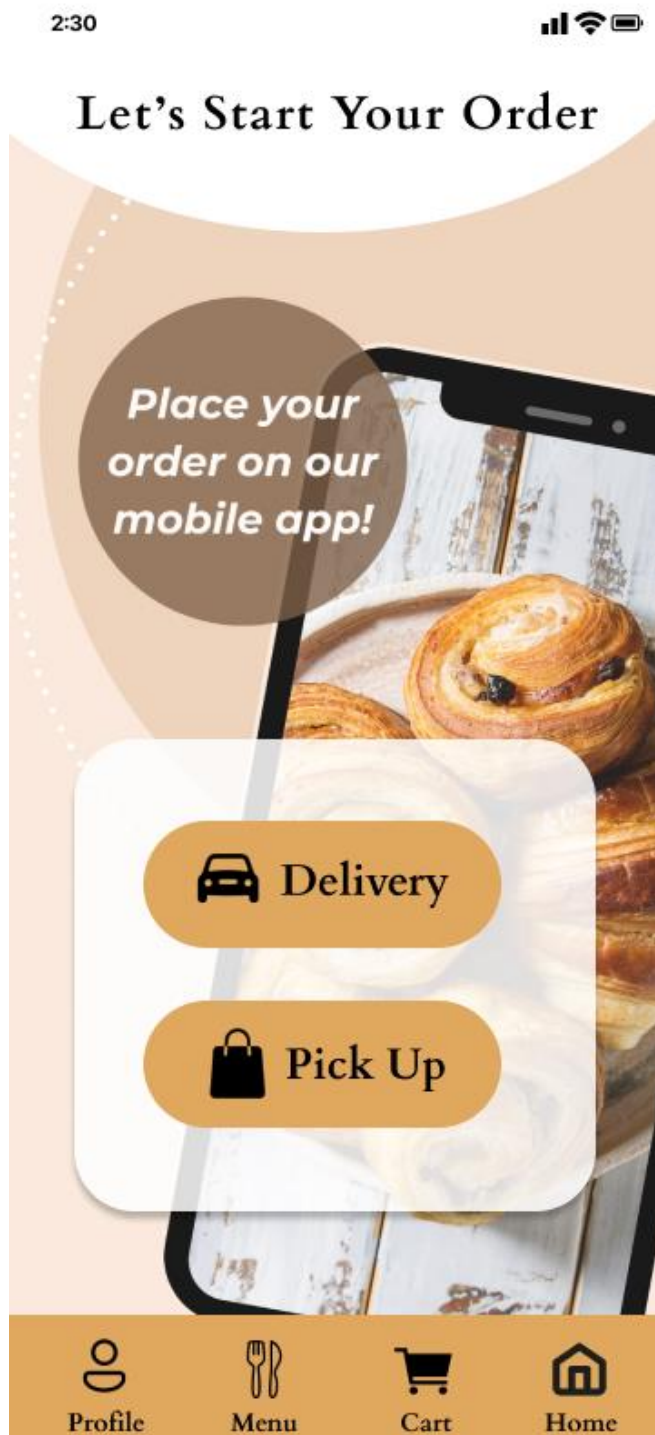


Cart



Home

## Order Home Page



The order home page of the "TeaTime Cafeteria" mobile application is designed to streamline the ordering process by offering two clear options for users: "Delivery" and "Pick Me." Upon selecting the "Delivery" button, users are seamlessly navigated to the delivery details filled page, where they can enter their address and contact information to facilitate the delivery of their order. Alternatively, if users select the "Pick Me" button, they are directed to the pick me location selected page, allowing them to choose a convenient pickup location. This intuitive setup ensures that users can easily choose their preferred method of receiving their order, enhancing the overall user experience.

2:30



## Delivery Details

Full Name \*

Phone Number \*

### Address

Address line 1

Address line 2

Address line 3

### Delivery Instructions

Tell the driver where to leave your order, let the driver know of any access codes that's needed, best entrances.

Continue

2:30



## Choose A Location for Pick-Up



Search for address, city, or zip code

### Nearby Locations

#### Nugegoda Branch

Location #321

5mi - 123, Nugegoda, SriLanka

Date

#### Ratmalana Branch

Location #322

10mi - 123, Ratmalana, SriLanka

Date

#### Malabe Branch

Location #323

15mi - 123, Malabe, SriLanka

Date

2:30



## Enter Pick-Up Details

Alexandria - Richmond Highway

How Will You Be Picking Up?



In Store Pick-Up ☐



Curbside Pick-Up ☐

2:30



2:30



## Enter Pick-Up Details

Alexandria - Richmond Highway

Continue

How Will You Be Picking Up?



In Store Pick-Up ☒



Curbside Pick-Up ☐

Continue

## Enter Pick-Up Details

Alexandria - Richmond Highway

How Will You Be Picking Up?



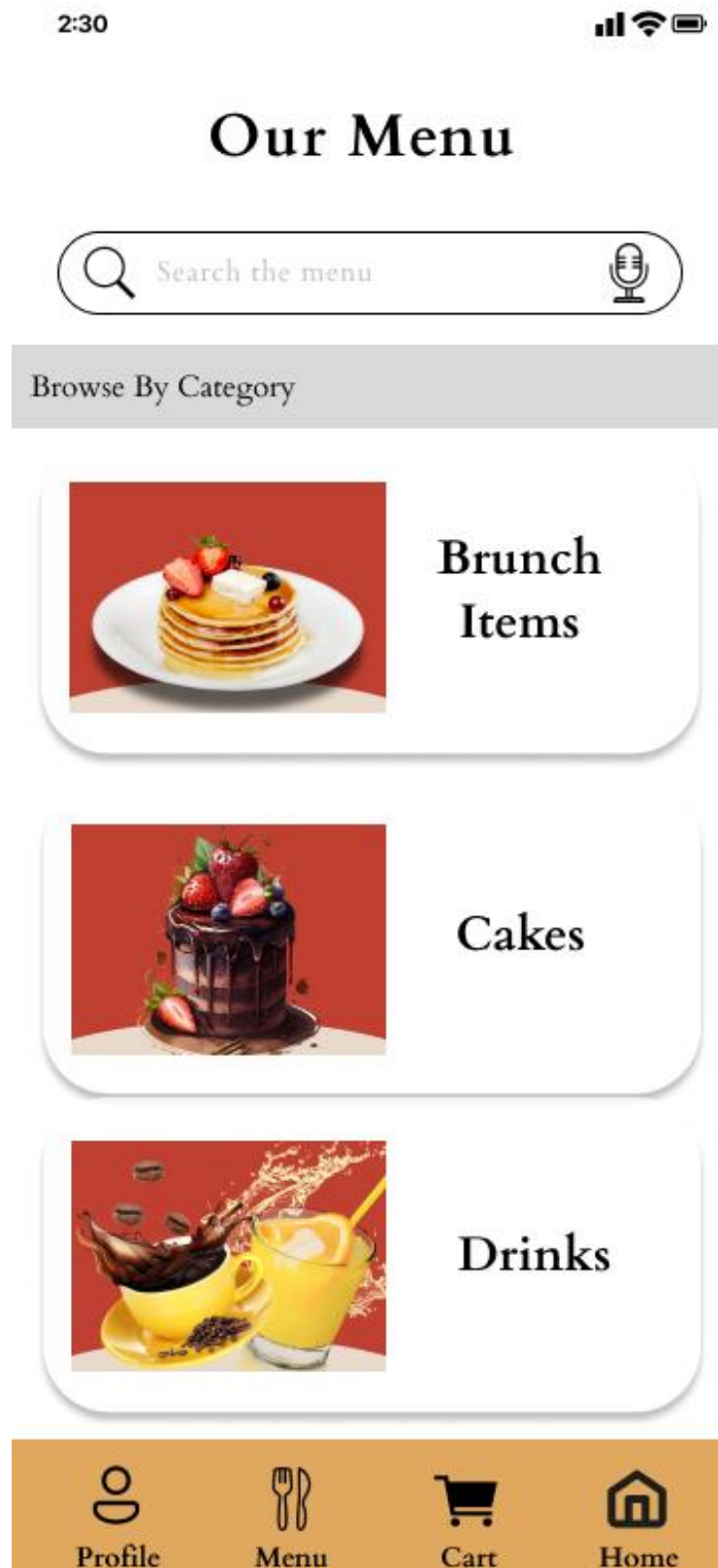
In Store Pick-Up ☐



Curbside Pick-Up ☒

Continue

## Menu



The menu page of the "TeaTime Cafeteria" mobile application is designed in a user-friendly way so that all users may have a great time when browsing. The menu consists of well-defined items on brunch, cakes, cold drinks, and hot drinks, each represented by good quality images and labels. Users will be easily able to scroll through these categories in search of their favorite items. Each menu item is accompanied by a view of the food, its name, and its price; then there is an "Add to Cart" button whereby the user can select items and very easily add them to his cart. Basically, this ensures that users locate and select from the wide spectrum of food quite easily. The menu page shall be central to the user experience and offer a comprehensive, full view of food and beverage options in order to encourage exploration and ordering.



## Brunch Items

The brunch items section of the "TeaTime Cafeteria" mobile application features three enticing options, each presented with a high-quality image, name, and price. Selecting an item takes users to a detailed display page, where they can view comprehensive information about the dish, including ingredients, portion size, and customization options. An "Add to Cart" button facilitates easy selection. When ready to purchase, users proceed to the checkout page, which summarizes their order and allows for final adjustments, ensuring a smooth and efficient transaction process.



2:30



## Classic French Toast



 Add To Cart

 Add More

 Add To Cart

 Add To Cart



 Checkout

2:30



TeaTime Cafeteria SriLanka



### Your cart



#### Classic French Toast

Rs.950.00

Quantity: 1

[Remove](#)

Item Total	Rs.950.00
Sales Tax	Rs.100.00
Delivery Fee	Rs.400.00
Total	Rs.1450.00

**Checkout**

2:30



## Vanilla Cream Filled



 Add To Cart

 Add More

 Add To Cart

 Add To Cart

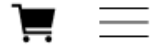


 Checkout

2:30



TeaTime Cafeteria SriLanka



### Your cart



#### Vanilla Cream Filled

Rs.1500.00

Quantity: 1

[Remove](#)

Item Total	Rs.1500.00
Sales Tax	Rs.100.00
Delivery Fee	Rs.400.00
<b>Total</b>	<b>Rs.2000.00</b>

**Checkout**

2:30



## Stuffed French Toast



 Add To Cart

 Add More

 Add To Cart

 Add To Cart



 Checkout

2:30



TeaTime Cafeteria SriLanka



### Your cart



#### Stuffed French Toast

Rs.1250.00

Quantity: 1

[Remove](#)

Item Total	Rs.1250.00
Sales Tax	Rs.100.00
Delivery Fee	Rs.400.00
<b>Total</b>	<b>Rs.1750.00</b>

**Checkout**

## Cakes

The cakes items section of the "TeaTime Cafeteria" mobile application features a delectable selection, each presented with a high-quality image, name, and price. Selecting a cake item takes users to a detailed display page, where they can view comprehensive information about the cake, including ingredients, portion size, and customization options. An "Add to Cart" button facilitates easy selection. When ready to purchase, users proceed to the checkout page, which summarizes their order and allows for final adjustments, ensuring a smooth and efficient transaction process.





2:30



# Chocolate Cake



 Add To Cart

 Add More

 Add To Cart

 Add To Cart



 Checkout

2:30



TeaTime Cafeteria SriLanka



## Your cart



### Chocolate Cake

Rs.580.00

Quantity: 1

[Remove](#)

Item Total	Rs.580.00
Sales Tax	Rs.100.00
Delivery Fee	Rs.400.00
<b>Total</b>	<b>Rs.1080.00</b>

**Checkout**

2:30



## Strawberry Cake



 Add To Cart

 Add More

 Add To Cart

 Add To Cart



 Checkout

2:30



TeaTime Cafeteria SriLanka



### Your cart



#### Strawberry Cake

Rs.690.00

Quantity: 1

[Remove](#)

Item Total	Rs.580.00
Sales Tax	Rs.100.00
Delivery Fee	Rs.400.00
<b>Total</b>	<b>Rs.1190.00</b>

**Checkout**



2:30



## Cheese Cake



 Add To Cart

 Add More

 Add To Cart

 Add To Cart

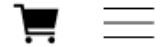


 Checkout

2:30



TeaTime Cafeteria SriLanka



### Your cart



#### Cheese Cake

Rs.1100.00

Quantity: 1

[Remove](#)

Item Total Rs.1100.00

Sales Tax Rs.100.00

Delivery Fee Rs.400.00

Total Rs.1600.00

**Checkout**

## Drinks

The drinks section of the "TeaTime Cafeteria" mobile application provides users with two main options: Cold Drinks and Hot Drinks. Each option is presented as a clickable link on the drinks page. Selecting "**Cold Drinks**" directs users to a page showcasing a variety of chilled beverages, complete with high-quality images, names, and prices. Similarly, selecting "**Hot Drinks**" takes users to a page featuring an array of warm beverages, also presented with images, names, and prices. Both pages follow a consistent design, offering detailed descriptions and an "Add to Cart" button for easy selection, ensuring a seamless browsing and ordering experience.



2:30



## Cold Drinks



### Iced Coffe

Served with your choice of coffee flavors

Rs.720.00



### Smoothie

Served with your choice of smoothie flavours

Rs.950.00



### Espresso Tonic

Served with your choice of espresso

Rs.890.00



Profile



Menu



Cart



Home

2:30



## Hot Drinks



### Cappuccino

Served with your choice of flavours

Rs.980.00



### Black Coffe

Served with your choice of flavours

Rs.820.00



### Mocha

Served with your choice of flavours

Rs.750.00



Profile



Menu



Cart



Home

2:30



## Iced Coffe



 Add To Cart

 Add More

 Add To Cart

 Add To Cart

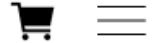


 Checkout

2:30



TeaTime Cafeteria SriLanka



### Your cart



#### Iced Coffe

Rs.720.00

Quantity: 1

[Remove](#)

Item Total	Rs.720.00
Sales Tax	Rs.100.00
Delivery Fee	Rs.400.00
<b>Total</b>	<b>Rs.1220.00</b>

**Checkout**

2:30



# Smoothie



 Add To Cart

 Add More

 Add To Cart

 Add To Cart



 Checkout

2:30



TeaTime Cafeteria SriLanka



## Your cart



### Smoothie

Rs.950.00

Quantity: 1

[Remove](#)

Item Total	Rs.950.00
Sales Tax	Rs.100.00
Delivery Fee	Rs.400.00
Total	Rs.1450.00

Checkout

2:30



## Espresso Tonic



 Add To Cart

 Add More

 Add To Cart

 Add To Cart

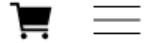


 Checkout

2:30



TeaTime Cafeteria SriLanka



### Your cart



#### Espresso Tonic

Rs.8900

Quantity: 1

[Remove](#)

Item Total	Rs.890.00
Sales Tax	Rs.100.00
Delivery Fee	Rs.400.00
Total	Rs.1390.00

**Checkout**

2:30



# Cappuccino



 Add To Cart

 Add More

 Add To Cart

 Add To Cart

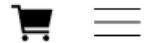


 Checkout

2:30



TeaTime Cafeteria SriLanka



## Your cart



### Cappuccino

Rs.980.00

Quantity: 1

[Remove](#)

Item Total	Rs.980.00
Sales Tax	Rs.100.00
Delivery Fee	Rs.400.00
<b>Total</b>	<b>Rs.1480.00</b>

**Checkout**



2:30



## Black Coffe



 Add To Cart

 Add More

 Add To Cart

 Add To Cart

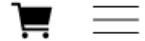


 Checkout

2:30



TeaTime Cafeteria SriLanka



### Your cart



#### Black Coffe

Rs.820.00

Quantity: 1

[Remove](#)

Item Total	Rs.820.00
Sales Tax	Rs.100.00
Delivery Fee	Rs.400.00
Total	Rs.1320.00

Checkout

2:30



# Mocha



 Add To Cart

 Add More

 Add To Cart

 Add To Cart

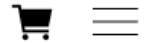


 Checkout

2:30



TeaTime Cafeteria SriLanka



## Your cart



Mocha

Rs.750.00

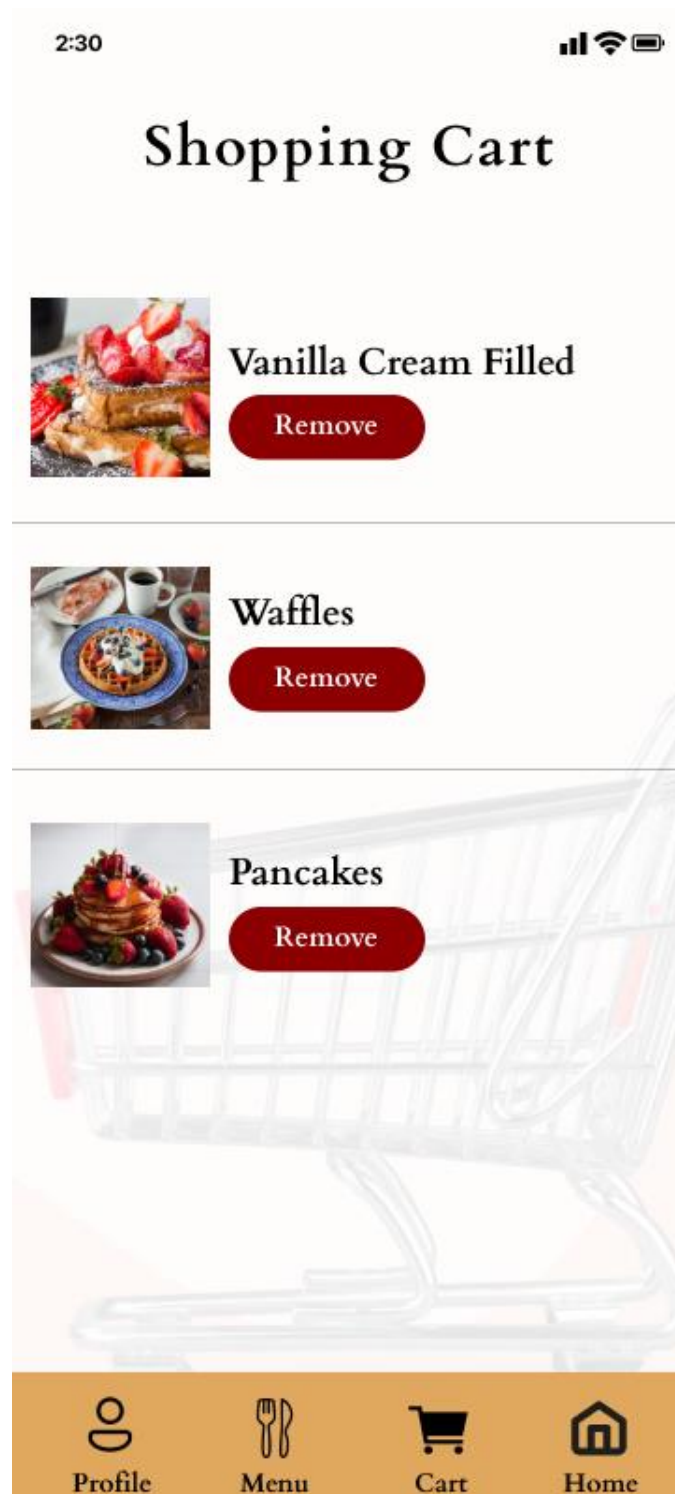
Quantity: 1

[Remove](#)

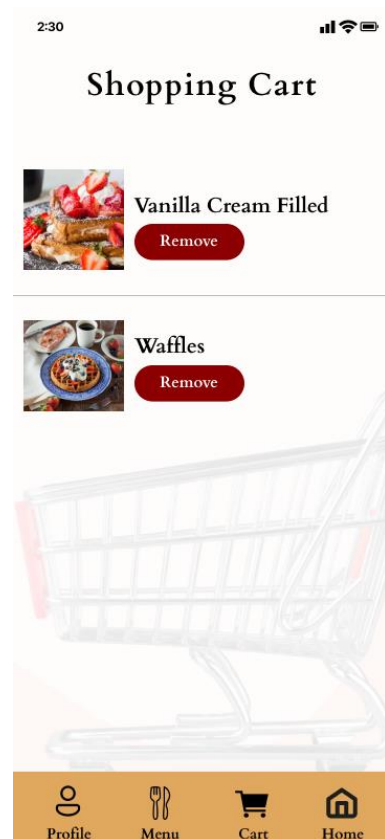
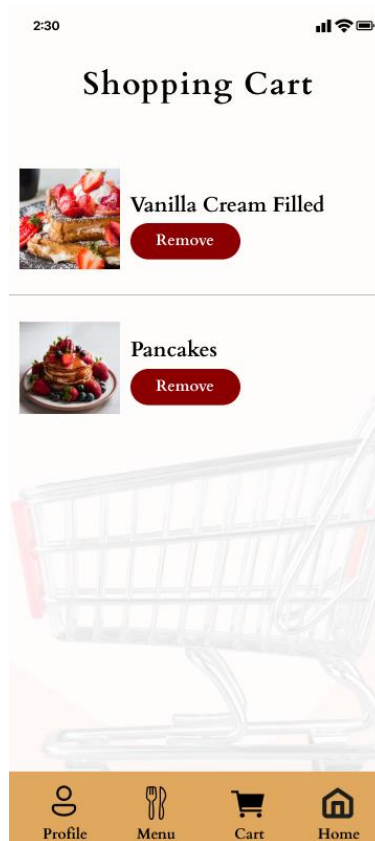
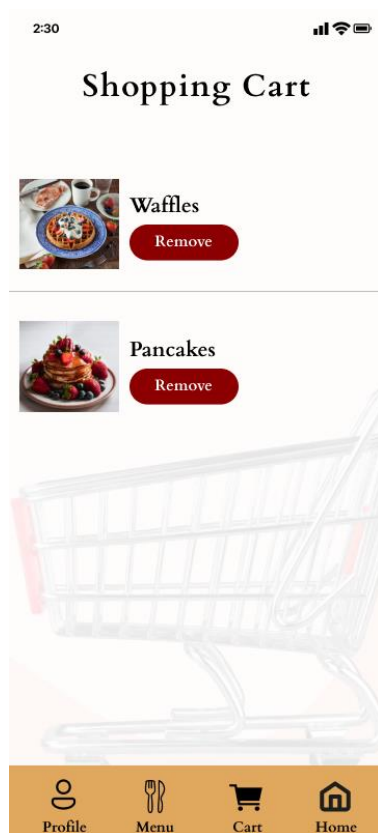
Item Total	Rs.750.00
Sales Tax	Rs.100.00
Delivery Fee	Rs.400.00
Total	Rs.1250.00

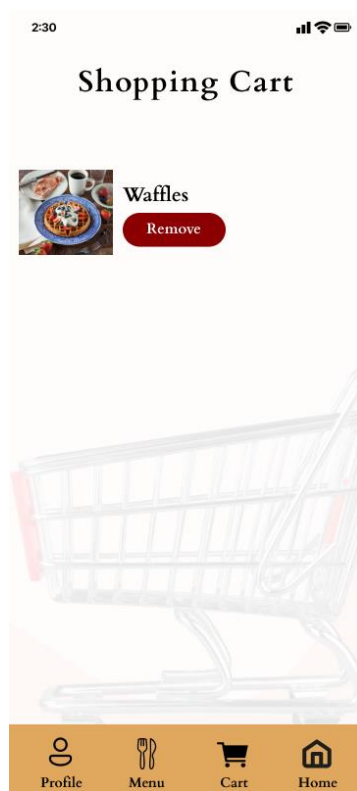
Checkout

## Shopping Cart



The "TeaTime Cafeteria" mobile application's shopping cart page lists all items a user has selected. For every item, it provides information on the name of the item, quantity, price, and thumbnail image. Users could easily update their quantity or delete it from the cart, with intuitive controls. This also indicates the total order cost, inclusive of applicable taxes or fees. Another major "Checkout" button allows the customer to proceed to the last steps in his purchase, ensuring that shopping is smooth and efficient.

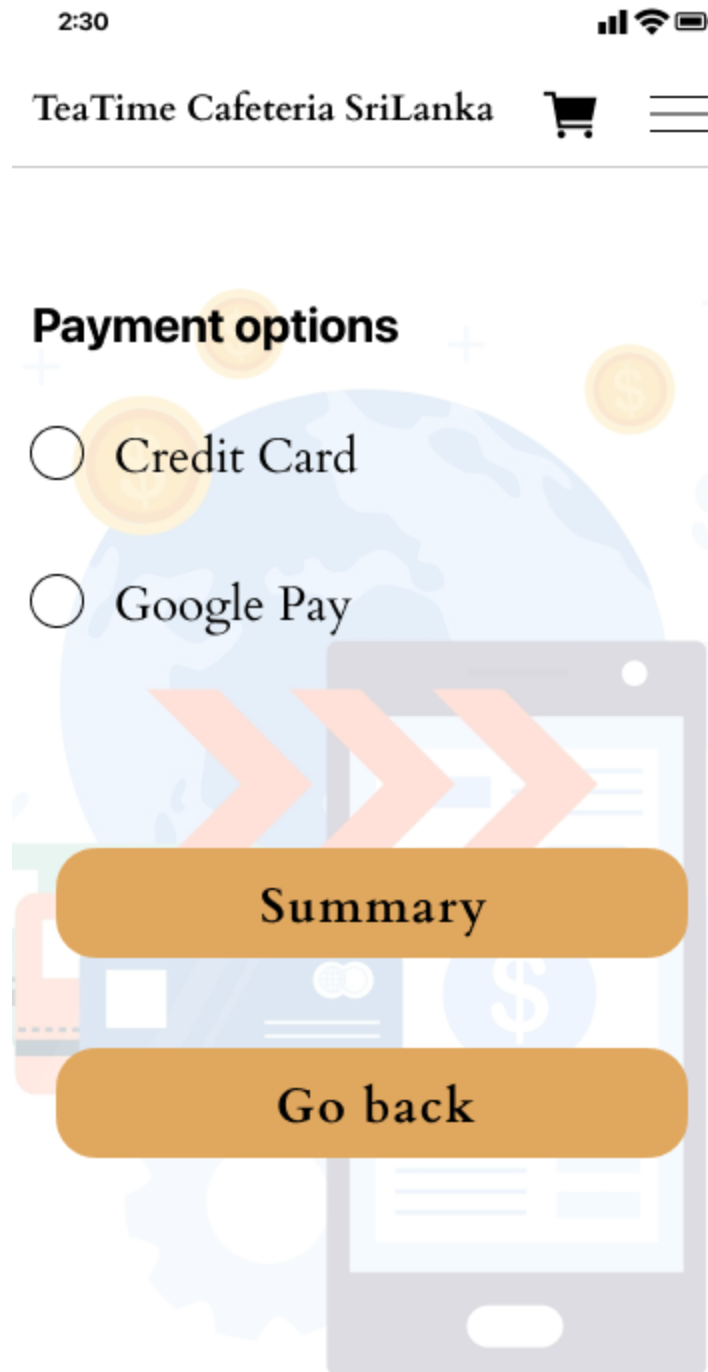




## Empty Shopping Cart Page



## Payment Option



The "TeaTime Cafeteria" mobile application payment options have spreads across three major parts: choice of a payment option, payment summary, and finally, payment confirmation. The frame of Payment Option Selection allows the user to select his preferred payment method from the ones available, such as by credit card, debit card, among others. After selecting a payment method, users will be directed to the frame with a payment summary, which provides details of the order, items, costs against each item, taxes, and the total amount due. On completion of the payment, the payment confirmation frame reassures the user of a transaction successfully executed with a 'Thank you. Your payment has been processed' confirmation message and the receipt details. Arrangements like this will guarantee a smooth, safe, and secure processing of payments.



2:30



TeaTime Cafeteria SriLanka



### Payment options

☒ Credit Card

☐ Google Pay

Summary

Go back

2:30



TeaTime Cafeteria SriLanka



### Payment options

☐ Credit Card

☒ Google Pay

Summary

Go back

2:30



TeaTime Cafeteria SriLanka



## Summary

### Delivery address

No 12A,  
Galle Road,  
Colombo 05

### Payment option

Credit Card - \*\*\*\* \*234

Pay

Go back

2:30



TeaTime Cafeteria SriLanka



### Confirmation

Thanks for your order!  
We're currently preparing it  
and you will receive a  
notification when it's on its  
way to you.

Continue shopping

When click the icon in the right side corner, this panel will be displayed.

