

Cucumber Report

Apr 23, 2023, 12:07:06 PM

Start : Apr 23, 11:49:04.943 AM

End : Apr 23, 12:07:05.984 PM

Duration : 18 m 1.041 s

Features

Scenarios

Steps

PASSED - 12

FAILED - 0

SKIPPED - 0

PASSED - 60

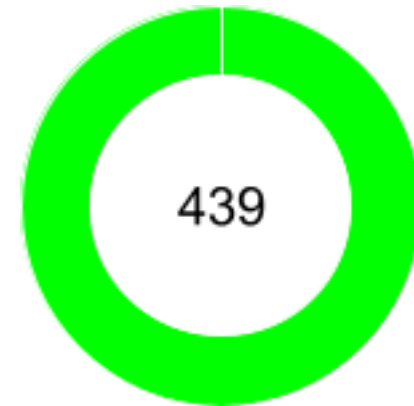
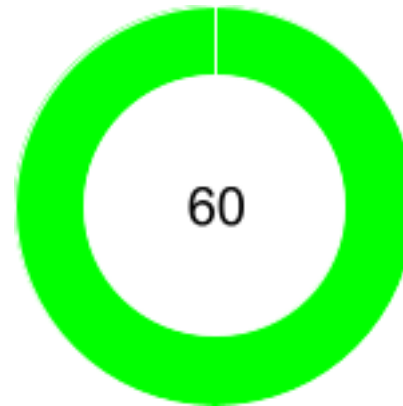
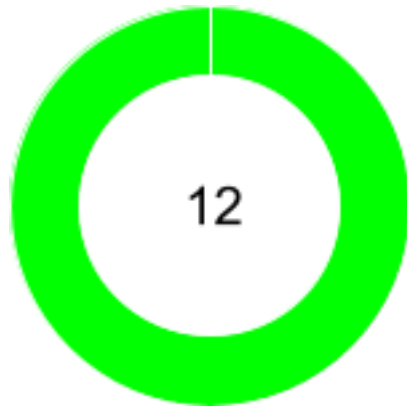
FAILED - 0

SKIPPED - 0

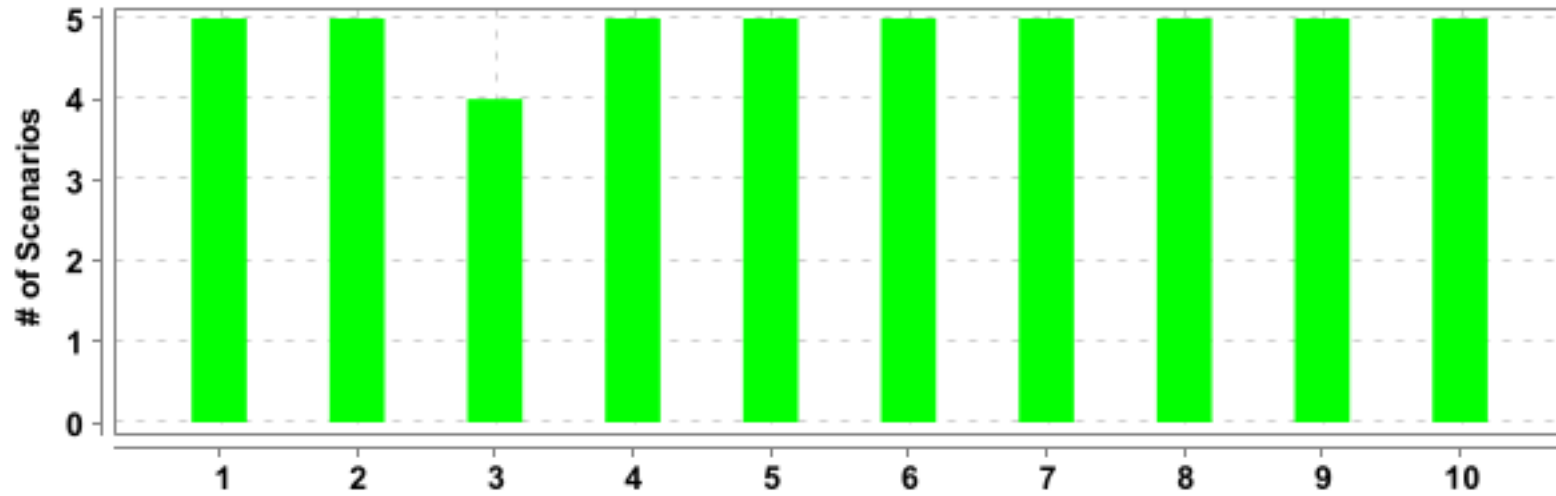
PASSED - 439

FAILED - 0

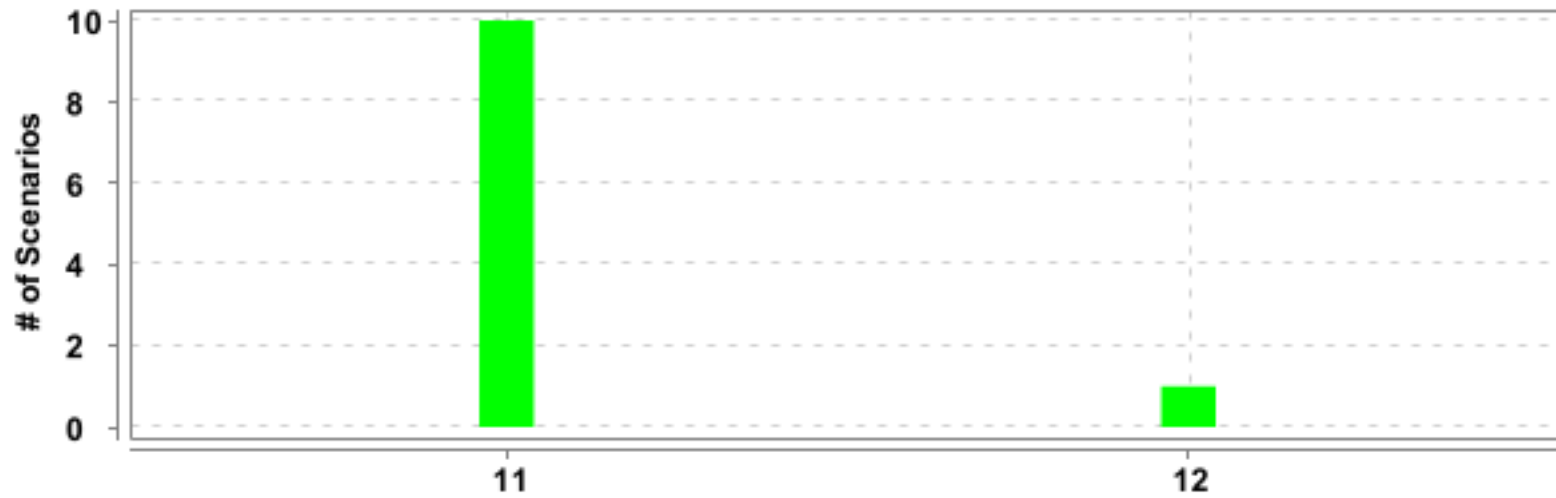
SKIPPED - 0



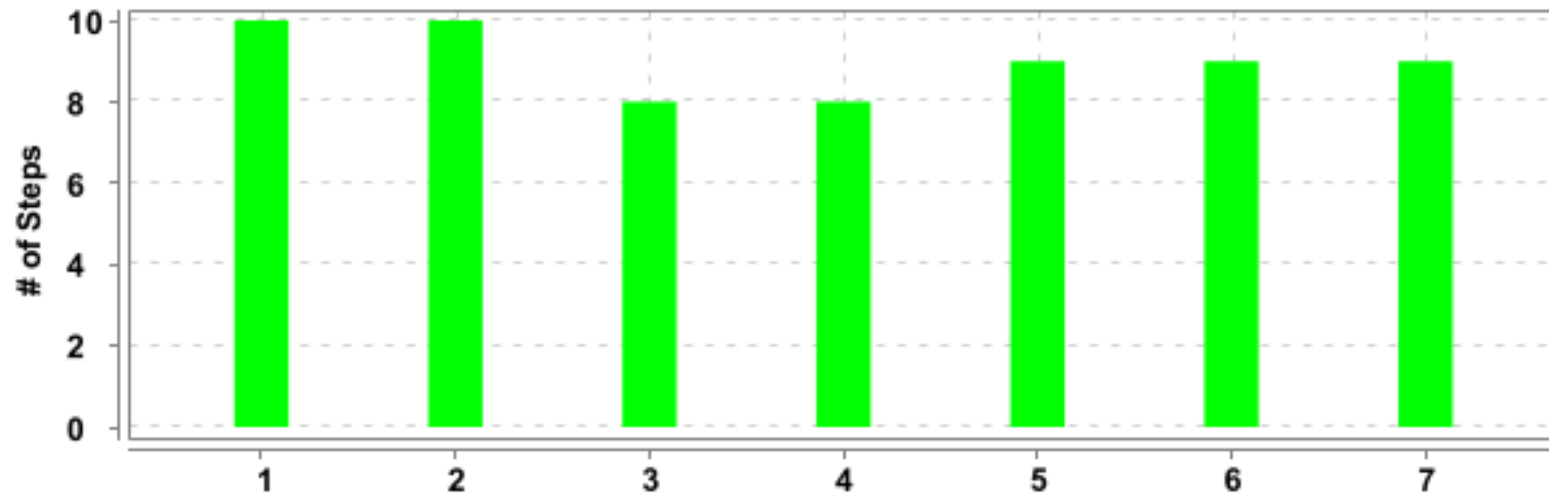
Feature		Scenario				Step			
Name	Duration	T	P	F	S	T	P	F	S
<u>Human Resources Setup</u>	1 m 30.004 s	5	5	0	0	45	45	0	0
<u>Add- Edit and Delete Functionality for Attestations under Human Resources</u>	1 m 27.907 s	5	5	0	0	44	44	0	0
<u>Document Types Functionality</u>	1 m 12.654 s	4	4	0	0	30	30	0	0
<u>Add-Edit-Delete Fields under Parameters under Setup Functionality</u>	1 m 29.164 s	5	5	0	0	35	35	0	0
<u>Human Resources Functionality</u>	1 m 44.898 s	5	5	0	0	38	38	0	0
<u>Cam7</u>	1 m 21.154 s	5	5	0	0	31	31	0	0
<u>School Locations Functionality</u>	1 m 20.925 s	5	5	0	0	34	34	0	0
<u>School Departments Functionality</u>	1 m 22.169 s	5	5	0	0	34	34	0	0
<u>Bank Account Setup</u>	1 m 48.808 s	5	5	0	0	35	35	0	0
<u>Grade Levels Setup</u>	1 m 21.958 s	5	5	0	0	35	35	0	0
<u>Discount Functionality</u>	3 m 7.935 s	10	10	0	0	75	75	0	0
<u>Login Functionality</u>	13.450 s	1	1	0	0	3	3	0	0



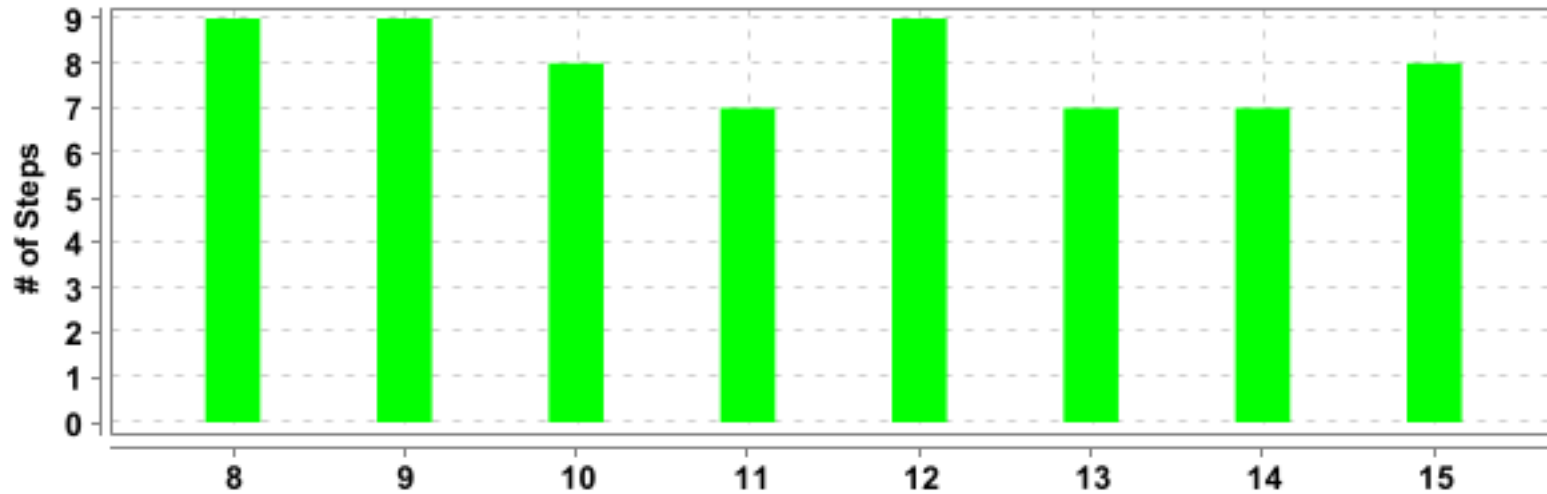
#	Feature Name	T	P	F	S	Duration
1	<u>Human Resources Setup</u>	5	5	0	0	1 m 30.004 s
2	<u>Add- Edit and Delete Functionality for Attestations under Human Resources</u>	5	5	0	0	1 m 27.907 s
3	<u>Document Types Functionality</u>	4	4	0	0	1 m 12.654 s
4	<u>Add-Edit-Delete Fields under Parameters under Setup Functionality</u>	5	5	0	0	1 m 29.164 s
5	<u>Human Resources Functionality</u>	5	5	0	0	1 m 44.898 s
6	<u>Cam7</u>	5	5	0	0	1 m 21.154 s
7	<u>School Locations Functionality</u>	5	5	0	0	1 m 20.925 s
8	<u>School Departments Functionality</u>	5	5	0	0	1 m 22.169 s
9	<u>Bank Account Setup</u>	5	5	0	0	1 m 48.808 s
10	<u>Grade Levels Setup</u>	5	5	0	0	1 m 21.958 s



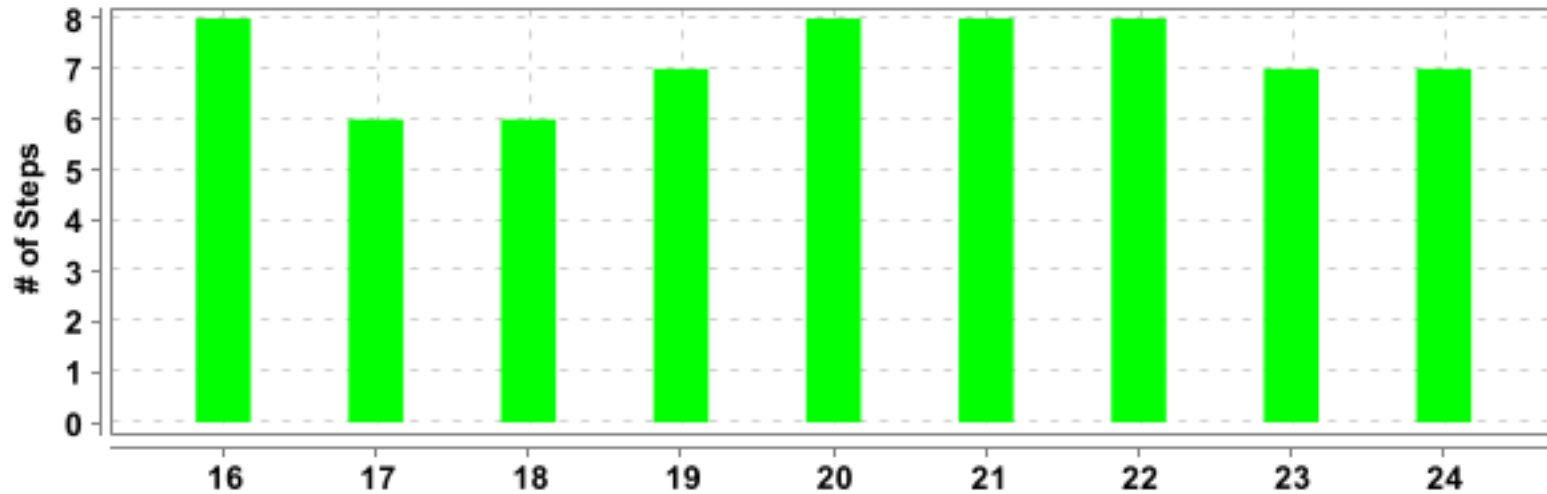
#	Feature Name	T	P	F	S	Duration
11	<u>Discount Functionality</u>	10	10	0	0	3 m 7.935 s
12	<u>Login Functionality</u>	1	1	0	0	13.450 s



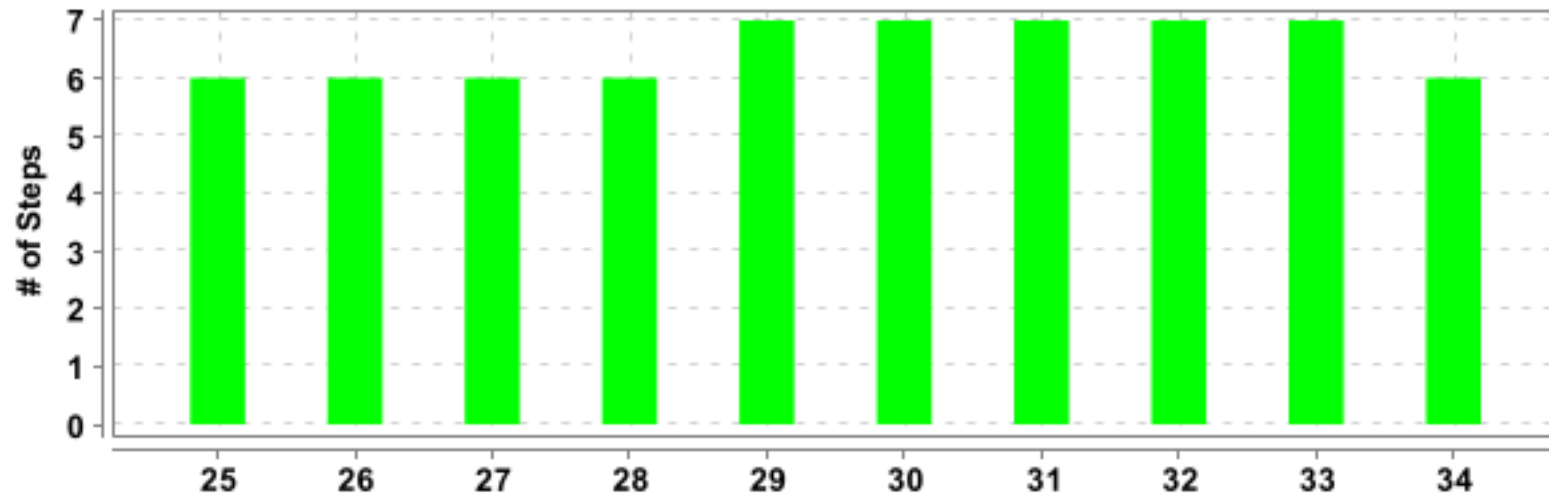
#	Feature Name	Scenario Name	T	P	F	S	Duration
1	<u>Human Resources Setup</u>	<u>Adding "Position Categories" (Positive test)</u>	10	10	0	0	19.610 s
2	<u>Human Resources Setup</u>	<u>Adding "Position Categories" (Negative Test)</u>	10	10	0	0	18.162 s
3	<u>Human Resources Setup</u>	<u>Editing "Position Categories" (Positive Test)</u>	8	8	0	0	17.532 s
4	<u>Human Resources Setup</u>	<u>Deleted "Position Categories" (Positive Test)</u>	8	8	0	0	18.024 s
5	<u>Human Resources Setup</u>	<u>Deleted "Position Categories" (Negative Test)</u>	9	9	0	0	16.658 s
6	<u>Add- Edit and Delete Functionality for Attestations under Human Resources</u>	<u>Adding an attestation under Human Resources menu(positive test)</u>	9	9	0	0	16.582 s
7	<u>Add- Edit and Delete Functionality for Attestations under Human Resources</u>	<u>trying to add the same attestation which was already added under Human Resources Menu(negative test)</u>	9	9	0	0	18.392 s



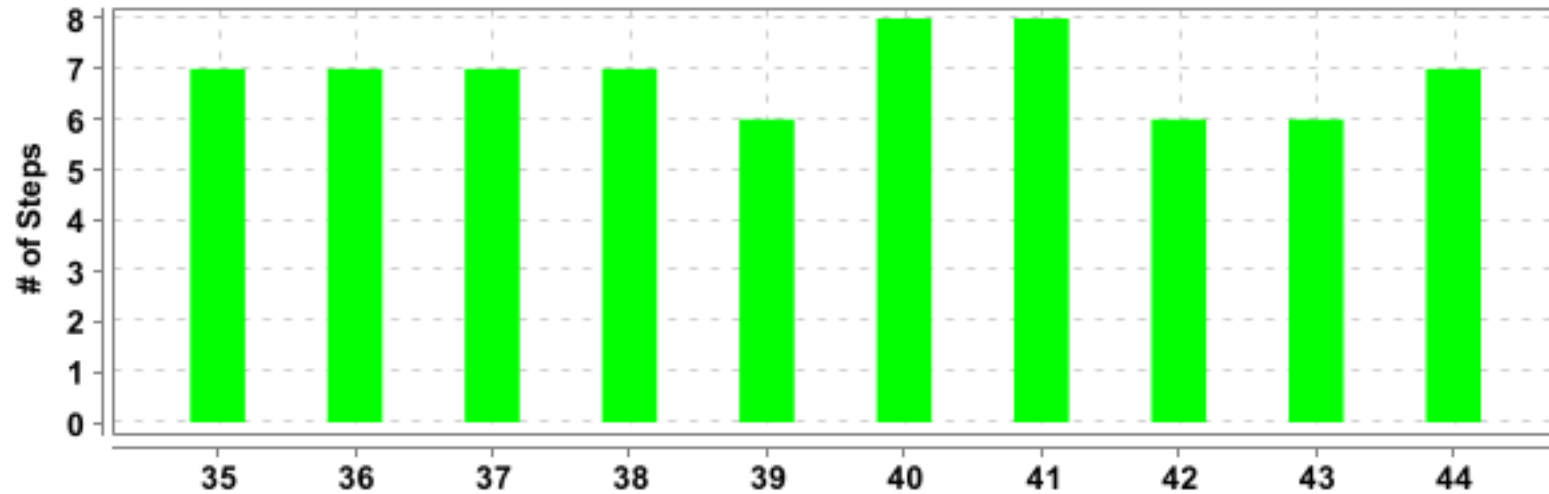
#	Feature Name	Scenario Name	T	P	F	S	Duration
8	<u>Add- Edit and Delete Functionality for Attestations under Human Resources</u>	<u>edit the name of the attestation already added in test case number CAM_03_TC_01</u>	9	9	0	0	18.567 s
9	<u>Add- Edit and Delete Functionality for Attestations under Human Resources</u>	<u>delete the name of the attestation edited in the third scenario of this feature(positive test)</u>	9	9	0	0	17.753 s
10	<u>Add- Edit and Delete Functionality for Attestations under Human Resources</u>	<u>trying the name of the already deleted attestation in previous scenario(negative test)</u>	8	8	0	0	16.605 s
11	<u>Document Types Functionality</u>	<u>Add Document Types</u>	7	7	0	0	17.510 s
12	<u>Document Types Functionality</u>	<u>Edit Document Type</u>	9	9	0	0	18.895 s
13	<u>Document Types Functionality</u>	<u>Delete Document Type (Positive Test)</u>	7	7	0	0	18.822 s
14	<u>Document Types Functionality</u>	<u>Delete Document Type (Negative Test)</u>	7	7	0	0	17.427 s
15	<u>Add-Edit-Delete Fields under Parameters under Setup Functionality</u>	<u>Add Fields (Positive)</u>	8	8	0	0	18.373 s



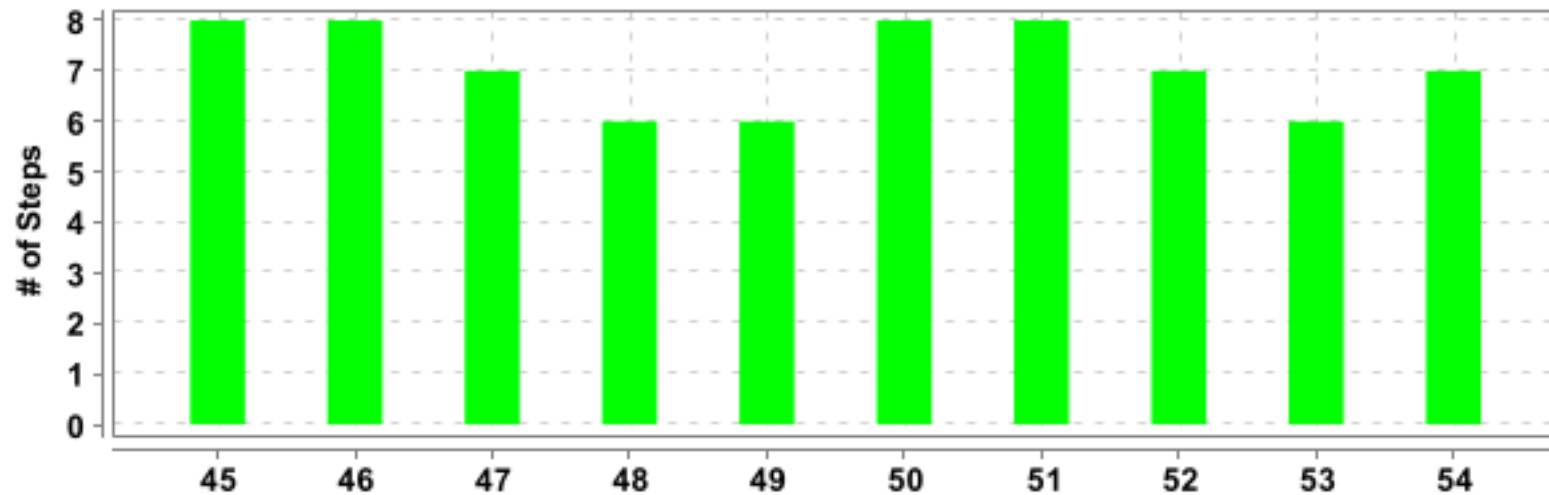
#	Feature Name	Scenario Name	T	P	F	S	Duration
16	<u>Add-Edit-Delete Fields under Parameters under Setup Functionality</u>	<u>Add Fields (Negative)</u>	8	8	0	0	18.420 s
17	<u>Add-Edit-Delete Fields under Parameters under Setup Functionality</u>	<u>Edit Fields (Positive)</u>	6	6	0	0	17.587 s
18	<u>Add-Edit-Delete Fields under Parameters under Setup Functionality</u>	<u>Delete Fields (Positive)</u>	6	6	0	0	17.934 s
19	<u>Add-Edit-Delete Fields under Parameters under Setup Functionality</u>	<u>Delete Fields (Negative)</u>	7	7	0	0	16.843 s
20	<u>Human Resources Functionality</u>	<u>Adding a new position (Positive)</u>	8	8	0	0	17.018 s
21	<u>Human Resources Functionality</u>	<u>Not being able to add a new position (Negative)</u>	8	8	0	0	16.956 s
22	<u>Human Resources Functionality</u>	<u>Editing Positions (Positive)</u>	8	8	0	0	17.424 s
23	<u>Human Resources Functionality</u>	<u>Deleting Positions (Positive)</u>	7	7	0	0	15.822 s
24	<u>Human Resources Functionality</u>	<u>Not being able to delete Positions (Negative)</u>	7	7	0	0	37.678 s



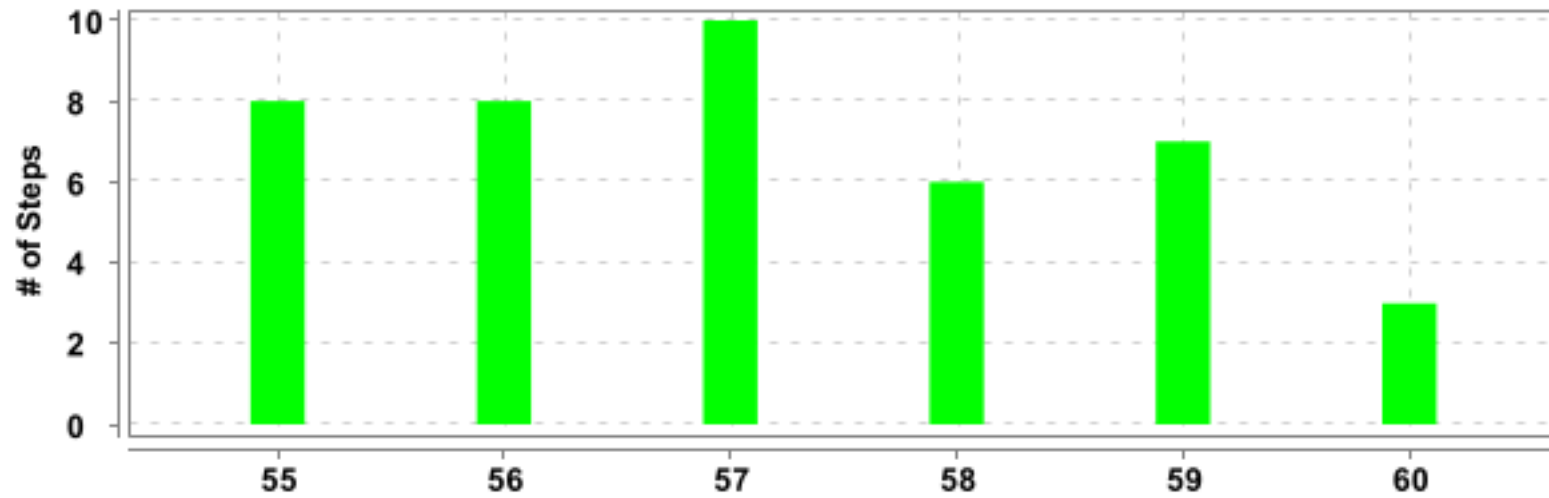
#	Feature Name	Scenario Name	T	P	F	S	Duration
25	<u>Cam7</u>	<u>Adding Subject Categories (Positive Test)</u>	6	6	0	0	16.058 s
26	<u>Cam7</u>	<u>Adding Subject Categories (Negative Test)</u>	6	6	0	0	15.779 s
27	<u>Cam7</u>	<u>Edit Subject Categories (Positive Test)</u>	6	6	0	0	17.419 s
28	<u>Cam7</u>	<u>Delete Subject Categories (Positive Test)</u>	6	6	0	0	16.412 s
29	<u>Cam7</u>	<u>Delete Subject Categories (Negative Test)</u>	7	7	0	0	15.486 s
30	<u>School Locations Functionality</u>	<u>Create School Location(pozitive)</u>	7	7	0	0	16.716 s
31	<u>School Locations Functionality</u>	<u>Create School Location(negative)</u>	7	7	0	0	16.777 s
32	<u>School Locations Functionality</u>	<u>Edit School Location</u>	7	7	0	0	16.695 s
33	<u>School Locations Functionality</u>	<u>Delete School Location(pozitive)</u>	7	7	0	0	16.113 s
34	<u>School Locations Functionality</u>	<u>Delete School Location(negative)</u>	6	6	0	0	14.624 s



#	Feature Name	Scenario Name	T	P	F	S	Duration
35	<u>School Departments Functionality</u>	<u>Create Departments (pozitive)</u>	7	7	0	0	17.156 s
36	<u>School Departments Functionality</u>	<u>Create Departments (negative)</u>	7	7	0	0	16.739 s
37	<u>School Departments Functionality</u>	<u>Edit Departments</u>	7	7	0	0	17.216 s
38	<u>School Departments Functionality</u>	<u>Delete to Departments (pozitive)</u>	7	7	0	0	16.611 s
39	<u>School Departments Functionality</u>	<u>Delete to Departments (negative)</u>	6	6	0	0	14.447 s
40	<u>Bank Account Setup</u>	<u>Add Bank Account (Positive)</u>	8	8	0	0	17.951 s
41	<u>Bank Account Setup</u>	<u>Add Bank Account (Negative)</u>	8	8	0	0	41.092 s
42	<u>Bank Account Setup</u>	<u>Delete Bank Account (Positive)</u>	6	6	0	0	16.707 s
43	<u>Bank Account Setup</u>	<u>Delete Bank Account (Negative)</u>	6	6	0	0	16.141 s
44	<u>Bank Account Setup</u>	<u>Edit BAnk Account</u>	7	7	0	0	16.901 s


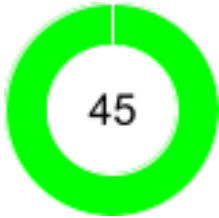


#	Feature Name	Scenario Name	T	P	F	S	Duration
45	<u>Grade Levels Setup</u>	<u>Add Grade Levels (Positive)</u>	8	8	0	0	17.182 s
46	<u>Grade Levels Setup</u>	<u>Add Grade Levels (Negative)</u>	8	8	0	0	16.750 s
47	<u>Grade Levels Setup</u>	<u>Edit Grade Levels</u>	7	7	0	0	17.257 s
48	<u>Grade Levels Setup</u>	<u>Delete Grade Levels(Positive)</u>	6	6	0	0	16.329 s
49	<u>Grade Levels Setup</u>	<u>Delete Grade Levels (Negative)</u>	6	6	0	0	14.440 s
50	<u>Discount Functionality</u>	<u>Discounts Add Feature (Positive Test)</u>	8	8	0	0	17.781 s
51	<u>Discount Functionality</u>	<u>Discounts Add Feature (Negative Test)</u>	8	8	0	0	17.098 s
52	<u>Discount Functionality</u>	<u>Discounts Edit Feature</u>	7	7	0	0	17.605 s
53	<u>Discount Functionality</u>	<u>Discounts Delete Feature (Positive Test)</u>	6	6	0	0	16.649 s
54	<u>Discount Functionality</u>	<u>Discounts Delete Feature (Negative Test)</u>	7	7	0	0	16.093 s

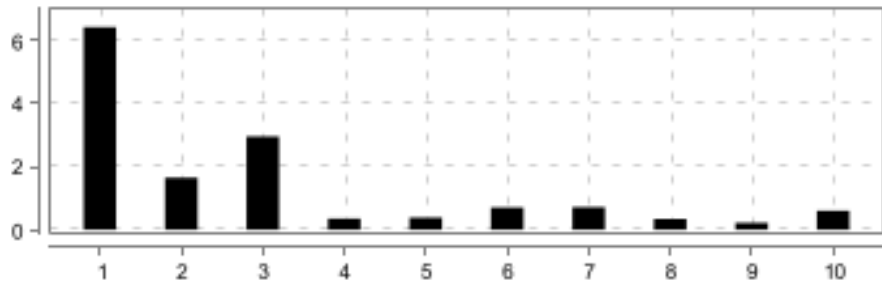
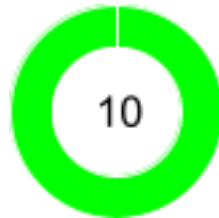


#	Feature Name	Scenario Name	T	P	F	S	Duration
55	<u>Discount Functionality</u>	<u>Nationalities Add Feature (Positive Test)</u>	8	8	0	0	16.248 s
56	<u>Discount Functionality</u>	<u>Nationalities Add Feature (Negative Test)</u>	8	8	0	0	16.205 s
57	<u>Discount Functionality</u>	<u>Nationalities Edit Feature</u>	10	10	0	0	16.707 s
58	<u>Discount Functionality</u>	<u>Nationalities Delete Feature (Positive Test)</u>	6	6	0	0	16.979 s
59	<u>Discount Functionality</u>	<u>Nationalities Delete Feature (Negative Test)</u>	7	7	0	0	36.570 s
60	<u>Login Functionality</u>	<u>Login Functionality</u>	3	3	0	0	13.450 s

Human Resources Setup

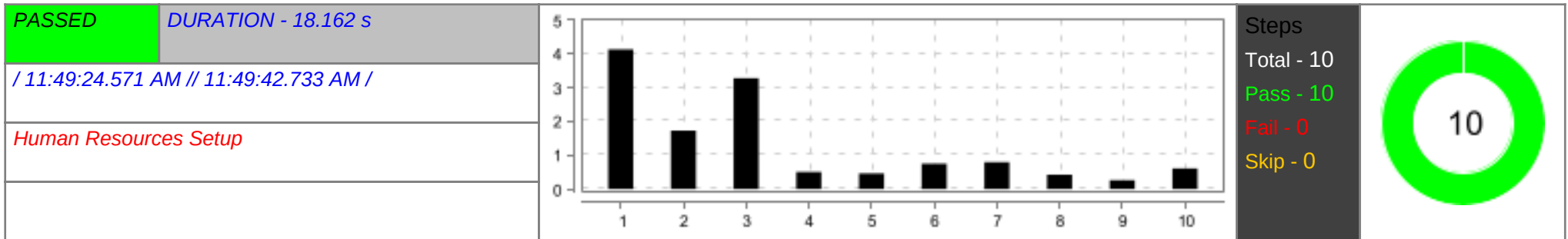
PASSED	<i>DURATION - 1 m 30.004 s</i>	Scenarios Total - 5 Pass - 5 Fail - 0 Skip - 0		Steps Total - 45 Pass - 45 Fail - 0 Skip - 0	
/ 11:49:04.943 AM // 11:50:34.947 AM /					

Adding "Position Categories" (Positive test)

PASSED	<i>DURATION - 19.610 s</i>		Steps Total - 10 Pass - 10 Fail - 0 Skip - 0	
/ 11:49:04.945 AM // 11:49:24.555 AM /				
<i>Human Resources Setup</i>				

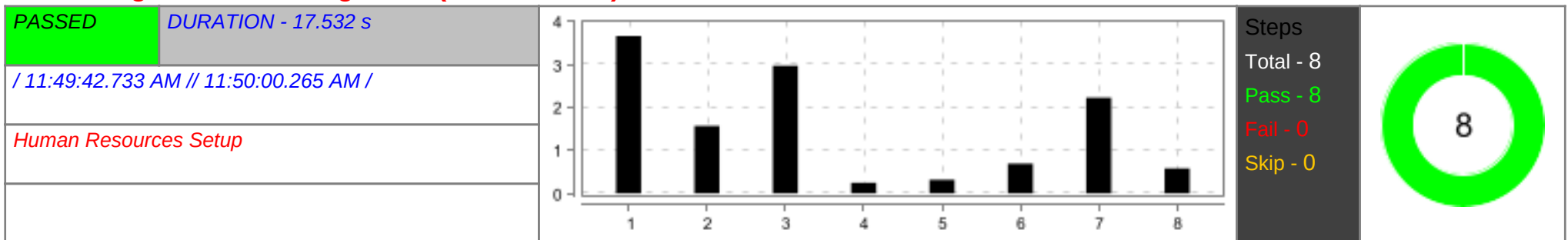
#	Step / Hook Details	Status	Duration
1	Given Navigate to Campus	PASSED	6.426 s
2	When Enter username and password and click button	PASSED	1.647 s
3	Then User should login successfully	PASSED	2.959 s
4	When User clicks on humanResources	PASSED	0.355 s
5	And Selects setup	PASSED	0.383 s
6	And Clicks on position categories	PASSED	0.706 s
7	And Clicks on add position categories	PASSED	0.722 s
8	And Enters position category	PASSED	0.349 s
9	And Clicks on save button	PASSED	0.223 s
10	Then Position Category successfully created message is displayed	PASSED	0.603 s

Adding "Position Categories" (Negative Test)



#	Step / Hook Details	Status	Duration
1	Given Navigate to Campus	PASSED	4.135 s
2	When Enter username and password and click button	PASSED	1.732 s
3	Then User should login successfully	PASSED	3.281 s
4	When User clicks on humanResources	PASSED	0.508 s
5	And Selects setup	PASSED	0.463 s
6	And Clicks on position categories	PASSED	0.747 s
7	And Clicks on add position categories	PASSED	0.798 s
8	And Enters position category	PASSED	0.421 s
9	And Clicks on save button	PASSED	0.257 s
10	Then The Position Category already exists message is displayed	PASSED	0.607 s

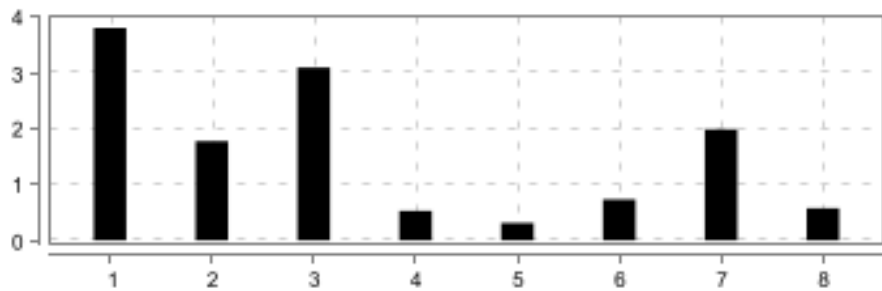

Editing "Position Categories" (Positive Test)



#	Step / Hook Details	Status	Duration
1	Given Navigate to Campus	PASSED	3.666 s
2	When Enter username and password and click button	PASSED	1.574 s
3	Then User should login successfully	PASSED	2.971 s

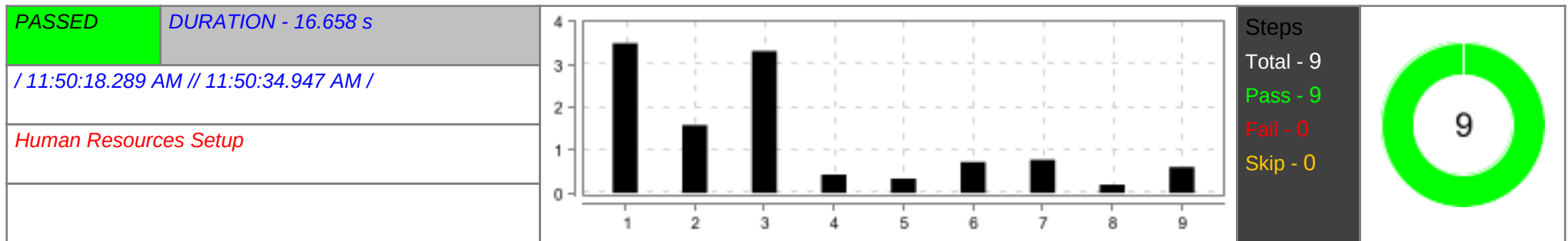
#	Step / Hook Details	Status	Duration
4	When User clicks on humanResources	PASSED	0.245 s
5	And Selects setup	PASSED	0.318 s
6	And Clicks on position categories	PASSED	0.690 s
7	And Edit the position category	PASSED	2.229 s
8	Then Position Category successfully updated message is displayed	PASSED	0.580 s

Deleted "Position Categories" (Positive Test)

PASSED		DURATION - 18.024 s			Steps Total - 8 Pass - 8 Fail - 0 Skip - 0		
/ 11:50:00.265 AM // 11:50:18.289 AM /							
Human Resources Setup							

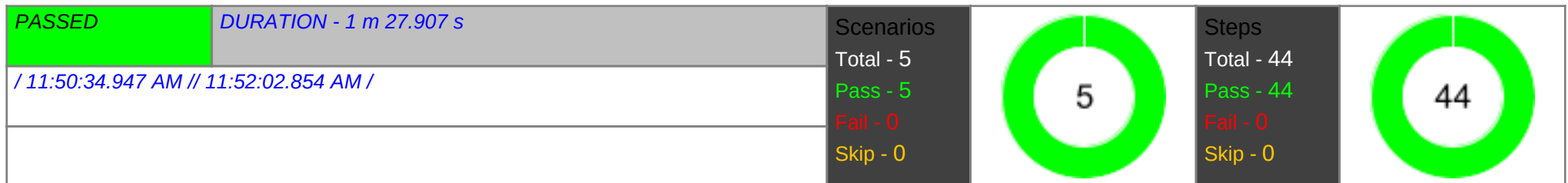
#	Step / Hook Details	Status	Duration
1	Given Navigate to Campus	PASSED	3.804 s
2	When Enter username and password and click button	PASSED	1.780 s
3	Then User should login successfully	PASSED	3.098 s
4	When User clicks on humanResources	PASSED	0.527 s
5	And Selects setup	PASSED	0.309 s
6	And Clicks on position categories	PASSED	0.731 s
7	And Delete the position category	PASSED	1.986 s
8	Then Position Category successfully deleted message is displayed	PASSED	0.575 s

Deleted "Position Categories" (Negative Test)

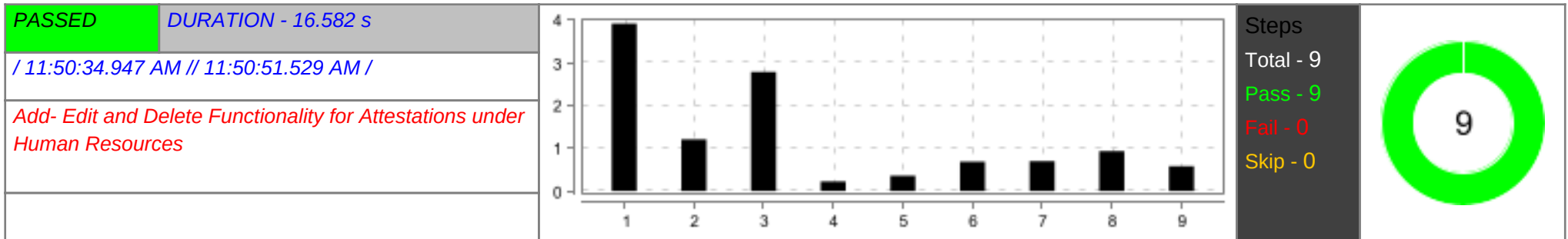


#	Step / Hook Details	Status	Duration
1	Given Navigate to Campus	PASSED	3.498 s
2	When Enter username and password and click button	PASSED	1.582 s
3	Then User should login successfully	PASSED	3.311 s
4	When User clicks on humanResources	PASSED	0.427 s
5	And Selects setup	PASSED	0.337 s
6	And Clicks on position categories	PASSED	0.723 s
7	And Enter the category position will be delete	PASSED	0.775 s
8	And Clicks on search button at position categories	PASSED	0.195 s
9	Then There is no data to display message is displayed	PASSED	0.603 s

Add- Edit and Delete Functionality for Attestations under Human Resources

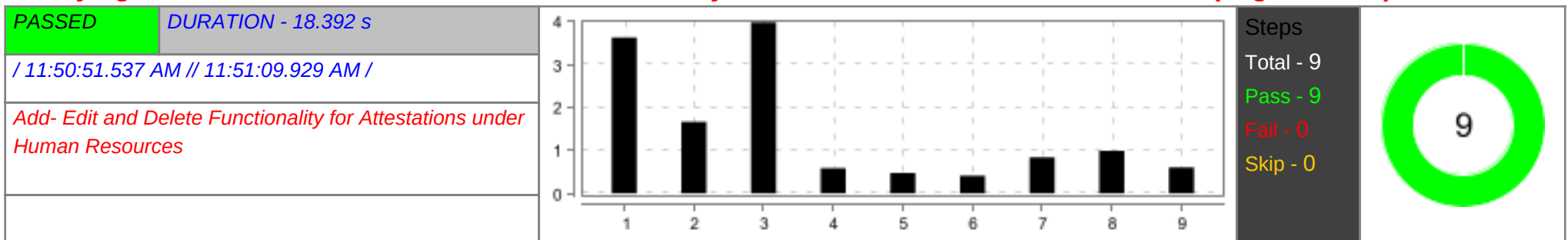


Adding an attestation under Human Resources menu(positive test)



#	Step / Hook Details	Status	Duration
1	Given Navigate to Campus	PASSED	3.916 s
2	When Enter username and password and click button	PASSED	1.206 s
3	Then User should login successfully	PASSED	2.784 s
4	Given User clicks on humanResources	PASSED	0.226 s
5	And Selects setup	PASSED	0.356 s
6	And Click an attestations menu	PASSED	0.685 s
7	And click Add button on dialog content page	PASSED	0.698 s
8	Then write a name of the attestation in the dialog box and and then click save button	PASSED	0.930 s
9	Then verify the display of the message, Attestation successfully created	PASSED	0.580 s

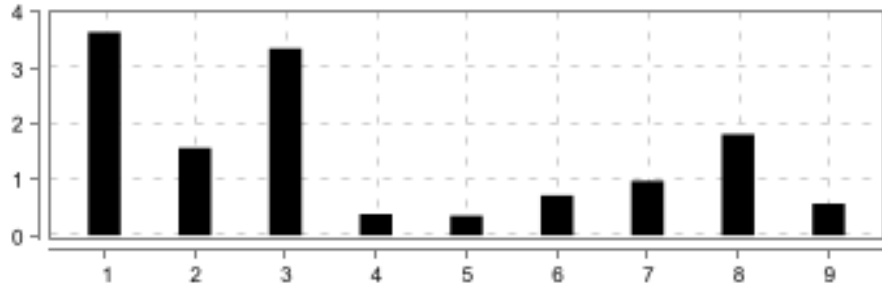
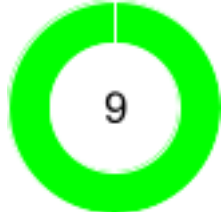
trying to add the same attestation which was already added under Human Resources Menu(negative test)



#	Step / Hook Details	Status	Duration
1	Given Navigate to Campus	PASSED	3.629 s
2	When Enter username and password and click button	PASSED	1.668 s
3	Then User should login successfully	PASSED	3.982 s
4	Given User clicks on humanResources	PASSED	0.587 s

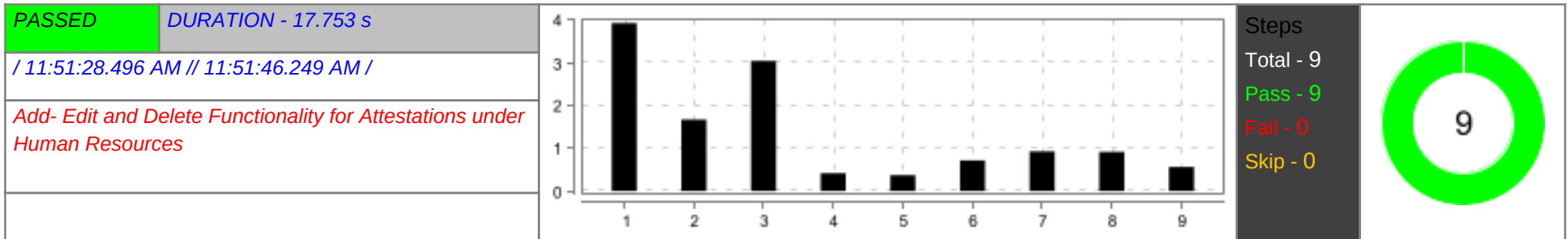
#	Step / Hook Details	Status	Duration
5	And Selects setup	PASSED	0.474 s
6	And Click an attestations menu	PASSED	0.408 s
7	And click Add button on dialog content page	PASSED	0.836 s
8	Then write a name of the attestation in the dialog box and and then click save button	PASSED	0.994 s
9	Then verify the display of the message, The attestation with name already exists	PASSED	0.606 s

edit the name of the attestation already added in test case number CAM_03_TC_01

PASSED	DURATION - 18.567 s		Steps Total - 9 Pass - 9 Fail - 0 Skip - 0	
/ 11:51:09.929 AM // 11:51:28.496 AM /				
Add- Edit and Delete Functionality for Attestations under Human Resources				

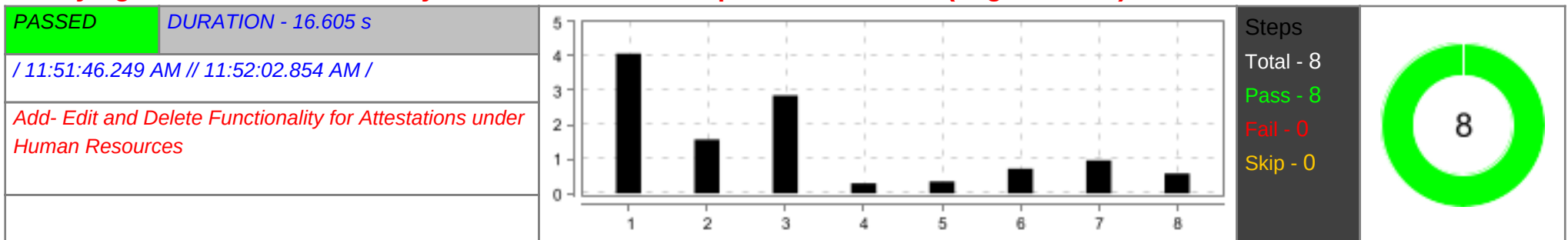
#	Step / Hook Details	Status	Duration
1	Given Navigate to Campus	PASSED	3.643 s
2	When Enter username and password and click button	PASSED	1.565 s
3	Then User should login successfully	PASSED	3.346 s
4	Given User clicks on humanResources	PASSED	0.380 s
5	And Selects setup	PASSED	0.353 s
6	And Click an attestations menu	PASSED	0.715 s
7	And Click search inbox and type the name of the attestation already added in the first scenario of this feature and click search button	PASSED	0.975 s
8	And Click edit button and update the name of the attestation appearing in the dialog box and click save button	PASSED	1.813 s
9	Then verify the display of message Attestation successfully updated	PASSED	0.568 s

delete the name of the attestation edited in the third scenario of this feature(positive test)



#	Step / Hook Details	Status	Duration
1	Given Navigate to Campus	PASSED	3.932 s
2	When Enter username and password and click button	PASSED	1.672 s
3	Then User should login successfully	PASSED	3.042 s
4	Given User clicks on humanResources	PASSED	0.416 s
5	And Selects setup	PASSED	0.370 s
6	And Click an attestations menu	PASSED	0.717 s
7	And Click search inbox and type the name of the attestation already edited in the third scenario of this feature and click search button	PASSED	0.929 s
8	And Click delete image button and click delete button	PASSED	0.913 s
9	Then verify the display message Attestation successfully deleted	PASSED	0.566 s


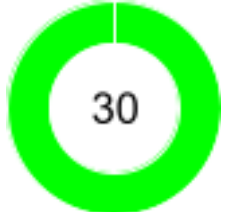
trying the name of the already deleted attestation in previous scenario(negative test)



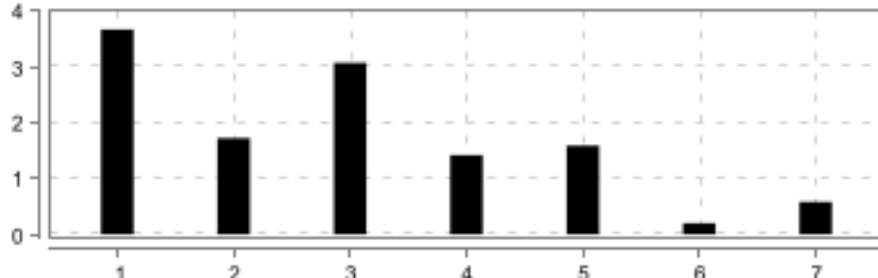

#	Step / Hook Details	Status	Duration
1	Given Navigate to Campus	PASSED	4.067 s
2	When Enter username and password and click button	PASSED	1.569 s
3	Then User should login successfully	PASSED	2.854 s

#	Step / Hook Details	Status	Duration
4	Given User clicks on humanResources	PASSED	0.296 s
5	And Selects setup	PASSED	0.346 s
6	And Click an attestations menu	PASSED	0.721 s
7	And Click search inbox and type the name of the attestation already edited in the third scenario of this feature and click search button	PASSED	0.957 s
8	Then There is no data to display message is displayed	PASSED	0.582 s

Document Types Functionality

PASSED	DURATION - 1 m 12.654 s	Scenarios Total - 4 Pass - 4 Fail - 0 Skip - 0		Steps Total - 30 Pass - 30 Fail - 0 Skip - 0	
/ 11:52:02.869 AM // 11:53:15.523 AM /					

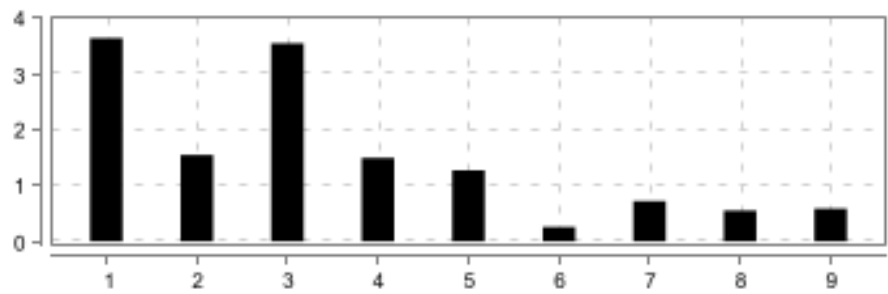

Add Document Types

PASSED	DURATION - 17.510 s		Steps Total - 7 Pass - 7 Fail - 0 Skip - 0	
/ 11:52:02.869 AM // 11:52:20.379 AM /				
Document Types Functionality				

#	Step / Hook Details	Status	Duration
1	Given Navigate to Campus Page	PASSED	3.672 s
2	When Enter username and password and click Login Button	PASSED	1.725 s
3	Then Admin should Login succesfully	PASSED	3.076 s
4	And Click on the Document Types	PASSED	1.421 s
	<div> <div>setup</div> <div>parameters</div> <div>documentTypes</div> </div>		
5	When Admin Add New Document Type name as "cambridge" stage as 3	PASSED	1.587 s

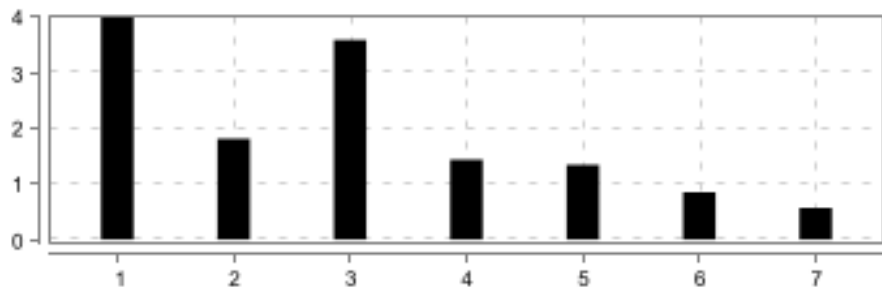

#	Step / Hook Details	Status	Duration
6	And Click save button	PASSED	0.202 s
7	Then Document successfully created message should be displayed	PASSED	0.580 s

Edit Document Type

PASSED		DURATION - 18.895 s			<div>Steps</div> <div>Total - 9</div> <div>Pass - 9</div> <div>Fail - 0</div> <div>Skip - 0</div>	
/ 11:52:20.379 AM // 11:52:39.274 AM /						
Document Types Functionality						

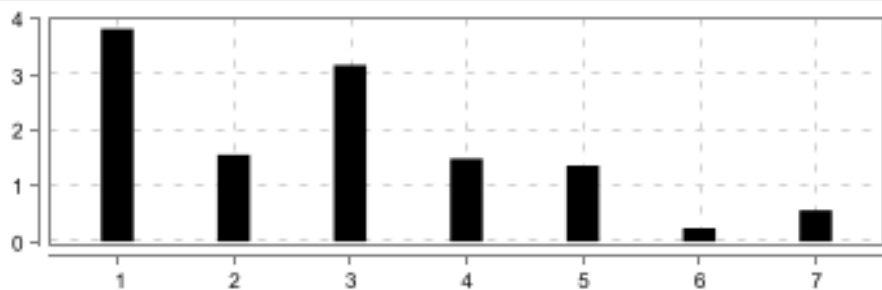

#	Step / Hook Details	Status	Duration
1	Given Navigate to Campus Page	PASSED	3.643 s
2	When Enter username and password and click Login Button	PASSED	1.549 s
3	Then Admin should Login succesfully	PASSED	3.548 s
4	And Click on the Document Types	PASSED	1.493 s
	<div> <div>setup</div> <div>parameters</div> <div>documentTypes</div> </div>		
5	When Admin Edit Document name as "cambrige" stage as 4	PASSED	1.275 s
6	And Click Search Button	PASSED	0.261 s
7	And Click Edit Button	PASSED	0.719 s
8	And Change document name as "cambrige10"	PASSED	0.552 s
9	Then Document successfully updated message should be displayed	PASSED	0.584 s

Delete Document Type (Positive Test)

<div>PASSED</div>	<div>DURATION - 18.822 s</div>	<div></div>	<div>Steps</div> <div>Total - 7</div> <div>Pass - 7</div> <div>Fail - 0</div> <div>Skip - 0</div>	<div></div>
<div>/ 11:52:39.274 AM // 11:52:58.096 AM /</div>				
<div>Document Types Functionality</div>				

#	Step / Hook Details	Status	Duration
1	Given Navigate to Campus Page	PASSED	3.993 s
2	When Enter username and password and click Login Button	PASSED	1.810 s
3	Then Admin should Login succesfully	PASSED	3.587 s
4	And Click on the Document Types	PASSED	1.437 s
	<div>setup</div> <div>parameters</div> <div>documentTypes</div>		
5	When Admin Delete Document name as "cambrige10" stage as 4	PASSED	1.344 s
6	And Click Delete button	PASSED	0.853 s
7	Then Document successfully deleted message should be displayed	PASSED	0.572 s


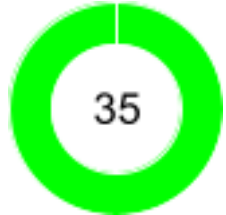
Delete Document Type (Negative Test)

PASSED	DURATION - 17.427 s		Steps Total - 7 Pass - 7 Fail - 0 Skip - 0				
/ 11:52:58.096 AM // 11:53:15.523 AM /							
Document Types Functionality							

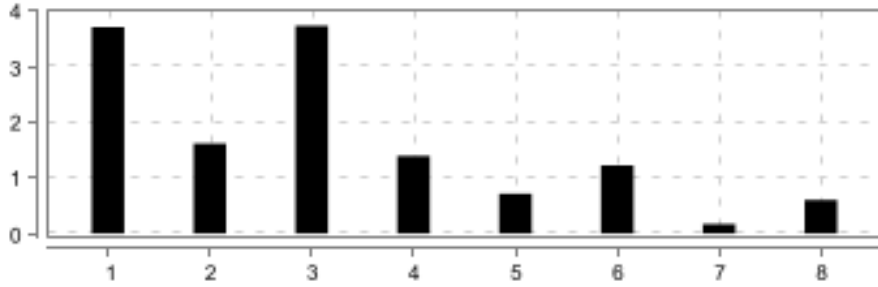

#	Step / Hook Details	Status	Duration
1	Given Navigate to Campus Page	PASSED	3.823 s
2	When Enter username and password and click Login Button	PASSED	1.558 s
3	Then Admin should Login succesfully	PASSED	3.172 s

#	Step / Hook Details	Status	Duration
4	And Click on the Document Types	PASSED	1.490 s
	<div> <div>setup</div> <div>parameters</div> <div>documentTypes</div> </div>		
5	When Admin again Delete Document name as "cambridge10" stage as 4	PASSED	1.368 s
6	And Click Search button on Page	PASSED	0.243 s
7	Then There is no data to display message should be displayed	PASSED	0.566 s

Add-Edit-Delete Fields under Parameters under Setup Functionality

PASSED	DURATION - 1 m 29.164 s	Scenarios Total - 5 Pass - 5 Fail - 0 Skip - 0		Steps Total - 35 Pass - 35 Fail - 0 Skip - 0	
/ 11:53:15.523 AM // 11:54:44.687 AM /					

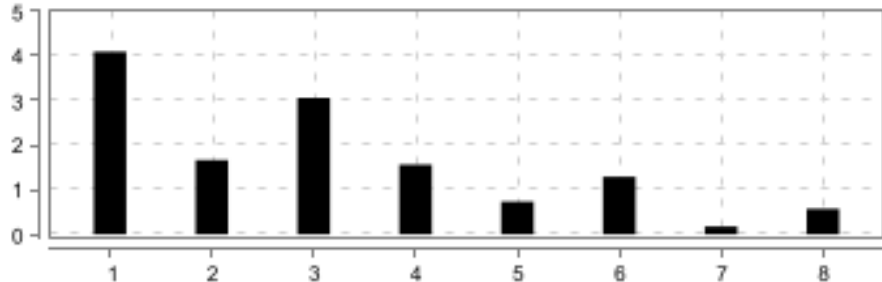

Add Fields (Positive)

PASSED	DURATION - 18.373 s		Steps Total - 8 Pass - 8 Fail - 0 Skip - 0	
/ 11:53:15.523 AM // 11:53:33.896 AM /				
Add-Edit-Delete Fields under Parameters under Setup Functionality				

#	Step / Hook Details	Status	Duration
1	Given Navigate to Campus	PASSED	3.710 s
2	When Enter username and password and click button	PASSED	1.616 s
3	Then User should login successfully	PASSED	3.733 s
4	And Click on the element in LeftNav	PASSED	1.394 s
	<div> <div>setup</div> <div>parameters</div> </div>		

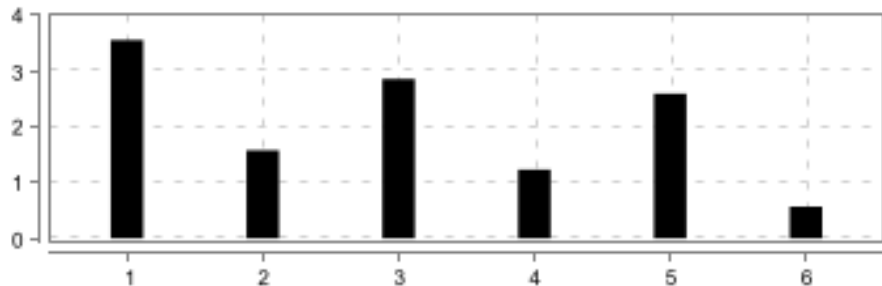

#	Step / Hook Details	Status	Duration
	fields		
5	And Click on the element in Dialog addButton	PASSED	0.718 s
6	And Add name, code and field type	PASSED	1.224 s
7	And Click on the element in Dialog saveButton	PASSED	0.173 s
8	Then Success message should be displayed on the screen	PASSED	0.602 s

Add Fields (Negative)

PASSED		DURATION - 18.420 s			Steps Total - 8 Pass - 8 Fail - 0 Skip - 0	
/ 11:53:33.896 AM // 11:53:52.316 AM /						
Add-Edit-Delete Fields under Parameters under Setup Functionality						

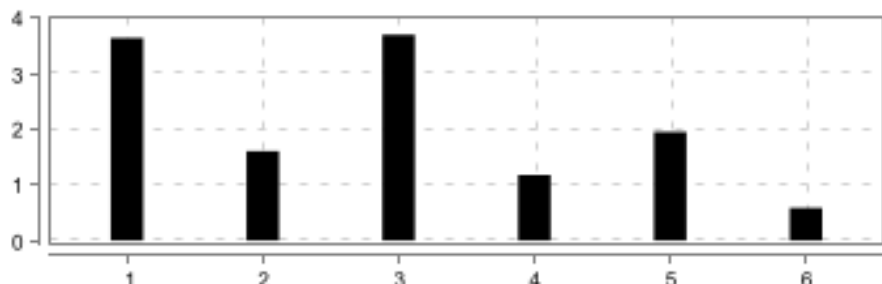

#	Step / Hook Details	Status	Duration
1	Given Navigate to Campus	PASSED	4.090 s
2	When Enter username and password and click button	PASSED	1.666 s
3	Then User should login successfully	PASSED	3.058 s
4	And Click on the element in LeftNav setup parameters fields	PASSED	1.565 s
5	And Click on the element in Dialog addButton	PASSED	0.732 s
6	And Add name, code and field type	PASSED	1.294 s
7	And Click on the element in Dialog saveButton	PASSED	0.175 s
8	Then Already exist message should be displayed on the screen	PASSED	0.575 s

Edit Fields (Positive)

<div>PASSED</div>	<div>DURATION - 17.587 s</div>	<div></div>	<div>Steps</div> <div>Total - 6</div> <div>Pass - 6</div> <div>Fail - 0</div> <div>Skip - 0</div>	<div></div>
<div>/ 11:53:52.316 AM // 11:54:09.903 AM /</div>				
<div>Add-Edit-Delete Fields under Parameters under Setup Functionality</div>				

#	Step / Hook Details	Status	Duration
1	Given Navigate to Campus	PASSED	3.554 s
2	When Enter username and password and click button	PASSED	1.579 s
3	Then User should login successfully	PASSED	2.859 s
4	And Click on the element in LeftNav	PASSED	1.231 s
	<div> <div>setup</div> <div>parameters</div> <div>fields</div> </div>		
5	When Enter the name of the fields you added in test case one in the name field to edit	PASSED	2.590 s
6	Then Success message should be displayed on the screen	PASSED	0.569 s

Delete Fields (Positive)

<div>PASSED</div>	<div>DURATION - 17.934 s</div>	<div></div>	<div><div>Steps</div><div>Total - 6</div><div>Pass - 6</div><div>Fail - 0</div><div>Skip - 0</div></div> <div></div>
<div>/ 11:54:09.903 AM // 11:54:27.837 AM /</div>			
<div>Add-Edit-Delete Fields under Parameters under Setup Functionality</div>			

#	Step / Hook Details	Status	Duration
1	Given Navigate to Campus	PASSED	3.643 s
2	When Enter username and password and click button	PASSED	1.610 s
3	Then User should login successfully	PASSED	3.700 s

#	Step / Hook Details	Status	Duration
4	And Click on the element in LeftNav	PASSED	1.178 s
	<div> <div>setup</div> <div>parameters</div> <div>fields</div> </div>		
5	When Enter the name of the fields you edited in test case three in the name field and press the search button and push delete button		
6	Then Success message should be displayed on the screen		


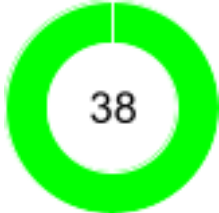
Delete Fields (Negative)

PASSED		DURATION - 16.843 s		<div><div>Steps</div><div>Total - 7</div><div>Pass - 7</div><div>Fail - 0</div><div>Skip - 0</div></div> <div><div>7</div></div>
/ 11:54:27.844 AM // 11:54:44.687 AM /				
Add-Edit-Delete Fields under Parameters under Setup Functionality				

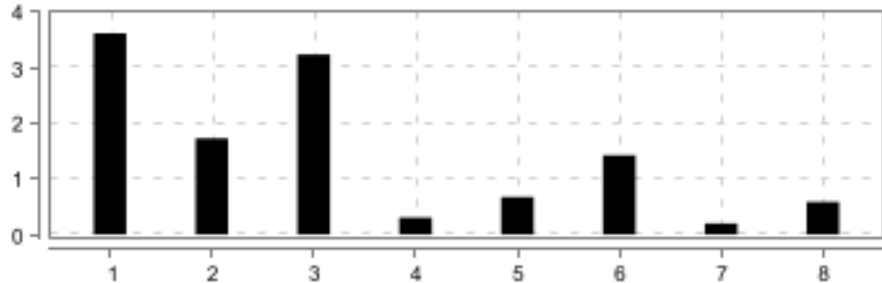

1	2	3	4	5	6	7
3.6	1.6	3.4	1.4	0.8	0.2	0.6

#	Step / Hook Details	Status	Duration
1	Given Navigate to Campus	PASSED	3.641 s
2	When Enter username and password and click button	PASSED	1.644 s
3	Then User should login successfully	PASSED	3.380 s
4	And Click on the element in LeftNav	PASSED	1.394 s
	<div> <div>setup</div> <div>parameters</div> <div>fields</div> </div>		
5	When Enter the name of the fields you edited in test case three in the name field		
6	And Click on the element in Dialog		
	<div> <div>searchButton</div> </div>	PASSED	0.168 s
7	Then There is no data to display message is displayed on the screen		

Human Resources Functionality

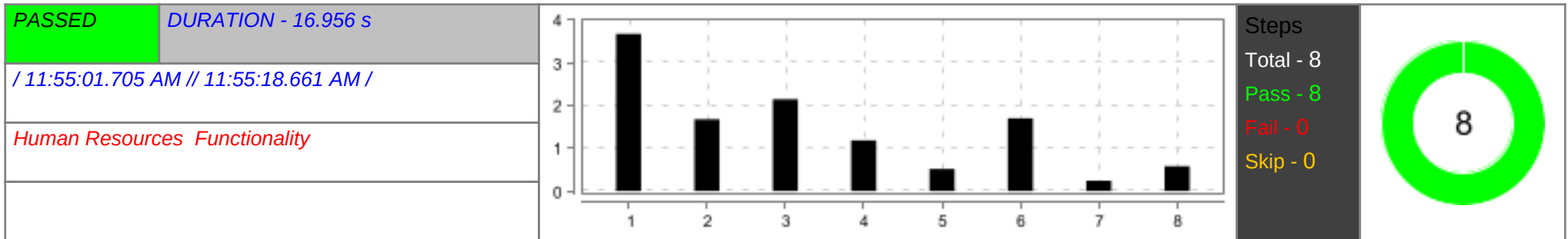
PASSED	DURATION - 1 m 44.898 s	Scenarios Total - 5 Pass - 5 Fail - 0 Skip - 0		Steps Total - 38 Pass - 38 Fail - 0 Skip - 0	
/ 11:54:44.687 AM // 11:56:29.585 AM /					

Adding a new position (Positive)

<div>PASSED</div>	<div>DURATION - 17.018 s</div>	<div></div>	<div>Steps</div> <div>Total - 8</div> <div>Pass - 8</div> <div>Fail - 0</div> <div>Skip - 0</div>	<div></div>
<div>/ 11:54:44.687 AM // 11:55:01.705 AM /</div>				
<div>Human Resources Functionality</div>				

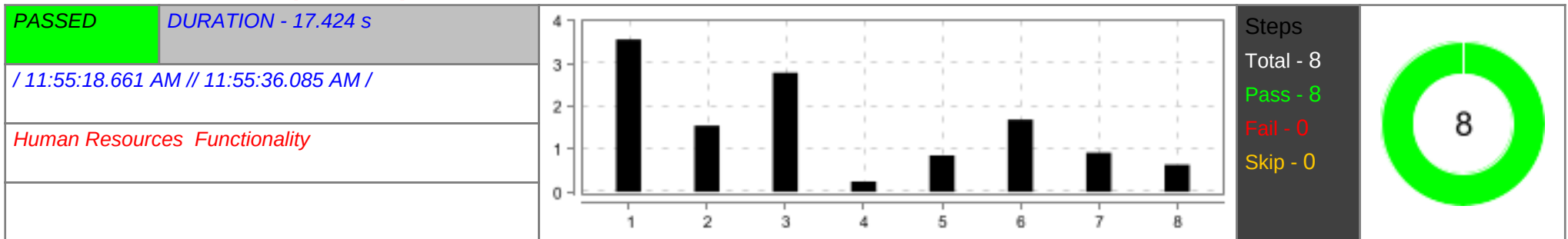
#	Step / Hook Details	Status	Duration
1	Given Navigate to Campus	PASSED	3.617 s
2	When Enter username and password and click button	PASSED	1.732 s
3	Then User should login successfully	PASSED	3.239 s
4	When User navigates to Human the Resources page	PASSED	0.308 s
5	And Click on the Setup option and Positions option	PASSED	0.673 s
6	And Click on the Add button and fill in the required fields	PASSED	1.427 s
7	And Click Save button	PASSED	0.201 s
8	Then System should display success message	PASSED	0.585 s

Not being able to add a new position (Negative)



#	Step / Hook Details	Status	Duration
1	Given Navigate to Campus	PASSED	3.680 s
2	When Enter username and password and click button	PASSED	1.676 s
3	Then User should login successfully	PASSED	2.146 s
4	When User navigates to Human the Resources page	PASSED	1.182 s
5	And Click on the Setup option and Positions option	PASSED	0.517 s
6	And Click on the Add button and fill in the required fields	PASSED	1.699 s
7	And Click Save button	PASSED	0.240 s
8	Then Already exist message should be displayed on the page	PASSED	0.580 s

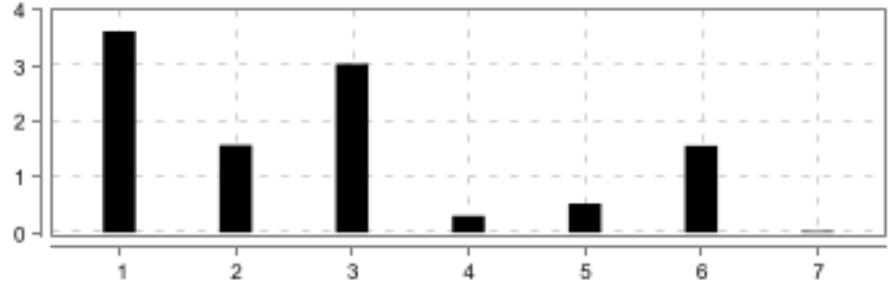

Editing Positions (Positive)



#	Step / Hook Details	Status	Duration
1	Given Navigate to Campus	PASSED	3.564 s
2	When Enter username and password and click button	PASSED	1.547 s
3	Then User should login successfully	PASSED	2.786 s
4	When User navigates to Human the Resources page	PASSED	0.238 s
5	And Click on the Setup option and Positions option	PASSED	0.848 s

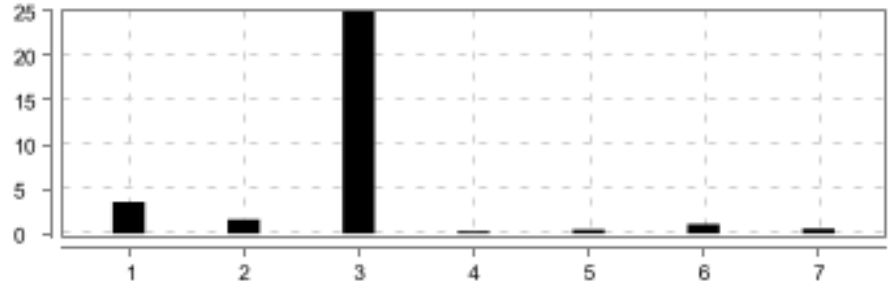

#	Step / Hook Details	Status	Duration
6	And Enter the necessary information and click on the search button	PASSED	1.689 s
7	And Click the edit button to enter the necessary edit	PASSED	0.914 s
8	Then System should display update message	PASSED	0.631 s

Deleting Positions (Positive)

PASSED	DURATION - 15.822 s		Steps Total - 7 Pass - 7 Fail - 0 Skip - 0	
/ 11:55:36.085 AM // 11:55:51.907 AM /				
Human Resources Functionality				


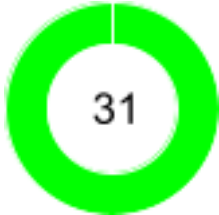
#	Step / Hook Details	Status	Duration
1	Given Navigate to Campus	PASSED	3.617 s
2	When Enter username and password and click button	PASSED	1.573 s
3	Then User should login successfully	PASSED	3.032 s
4	When User navigates to Human the Resources page	PASSED	0.297 s
5	And Click on the Setup option and Positions option	PASSED	0.520 s
6	And Click on delete button	PASSED	1.562 s
7	Then System should display success message	PASSED	0.023 s

Not being able to delete Positions (Negative)

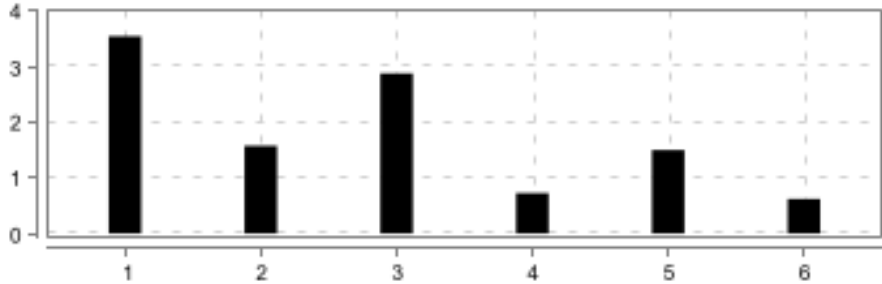

PASSED	DURATION - 37.678 s		Steps Total - 7 Pass - 7 Fail - 0 Skip - 0	
/ 11:55:51.907 AM // 11:56:29.585 AM /				
Human Resources Functionality				

#	Step / Hook Details	Status	Duration
1	Given Navigate to Campus	PASSED	3.562 s
2	When Enter username and password and click button	PASSED	1.579 s
3	Then User should login successfully	PASSED	24.973 s
4	When User navigates to Human the Resources page	PASSED	0.247 s
5	And Click on the Setup option and Positions option	PASSED	0.435 s
6	And Enter name and short name and click on search button	PASSED	1.064 s
7	Then System should display no data message	PASSED	0.560 s

Cam7

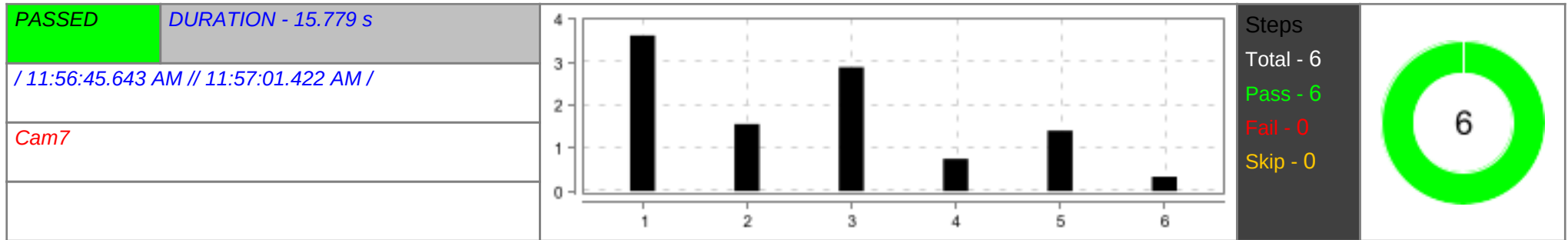
PASSED	DURATION - 1 m 21.154 s	Scenarios Total - 5 Pass - 5 Fail - 0 Skip - 0		Steps Total - 31 Pass - 31 Fail - 0 Skip - 0	
/ 11:56:29.585 AM // 11:57:50.739 AM /					

Adding Subject Categories (Positive Test)

PASSED	DURATION - 16.058 s		Steps Total - 6 Pass - 6 Fail - 0 Skip - 0	
/ 11:56:29.585 AM // 11:56:45.643 AM /				
Cam7				

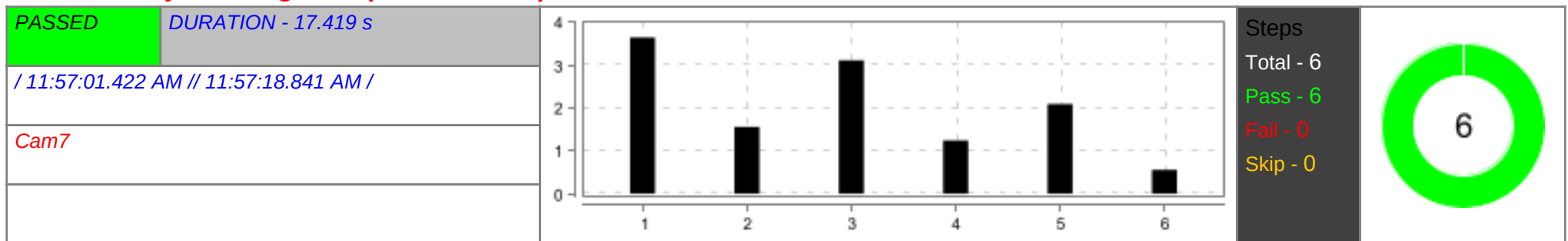
#	Step / Hook Details	Status	Duration
1	Given Navigate to Campus	PASSED	3.548 s
2	When Enter username and password and click button	PASSED	1.579 s
3	Then User should login successfully	PASSED	2.882 s
4	And Navigate to Subject Categories page	PASSED	0.725 s
5	When Admin add an Subject Categories	PASSED	1.503 s
6	Then Success message should be displayed	PASSED	0.620 s

Adding Subject Categories (Negative Test)



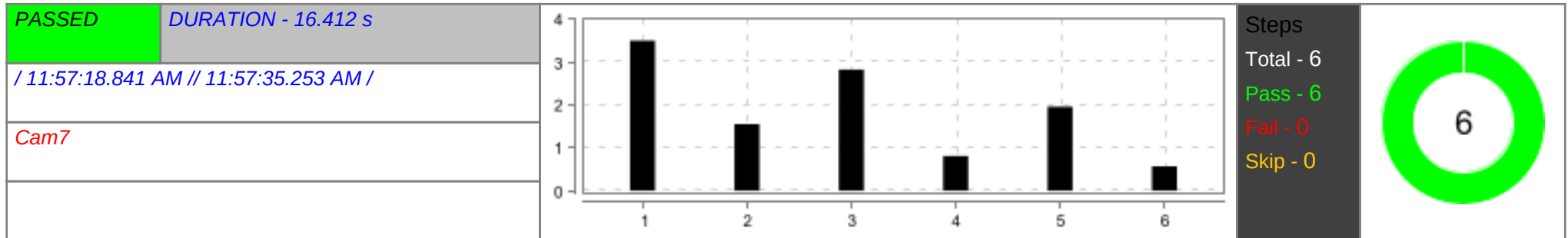
#	Step / Hook Details	Status	Duration
1	Given Navigate to Campus	PASSED	3.626 s
2	When Enter username and password and click button	PASSED	1.560 s
3	Then User should login successfully	PASSED	2.886 s
4	And Navigate to Subject Categories page	PASSED	0.748 s
5	When Admin add an Subject Categories	PASSED	1.409 s
6	Then Already exist message should be displayed	PASSED	0.332 s

Edit Subject Categories (Positive Test)



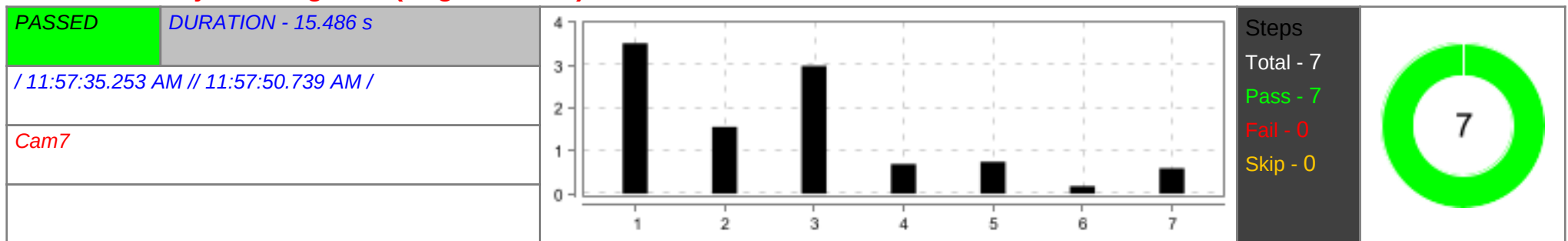
#	Step / Hook Details	Status	Duration
1	Given Navigate to Campus	PASSED	3.646 s
2	When Enter username and password and click button	PASSED	1.561 s
3	Then User should login successfully	PASSED	3.116 s
4	And Navigate to Subject Categories page	PASSED	1.243 s
5	When Admin edit an Subject Categories	PASSED	2.096 s
6	Then Subject Categories successfully updated message is displayed	PASSED	0.560 s

Delete Subject Categories (Positive Test)



#	Step / Hook Details	Status	Duration
1	Given Navigate to Campus	PASSED	3.499 s
2	When Enter username and password and click button	PASSED	1.555 s
3	Then User should login successfully	PASSED	2.824 s
4	And Navigate to Subject Categories page	PASSED	0.810 s
5	When Admin delete an Subject Categories	PASSED	1.959 s
6	Then Subject Categories successfully deleted message is displayed	PASSED	0.570 s


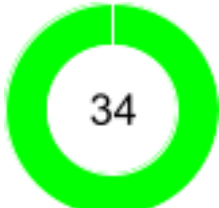
Delete Subject Categories (Negative Test)



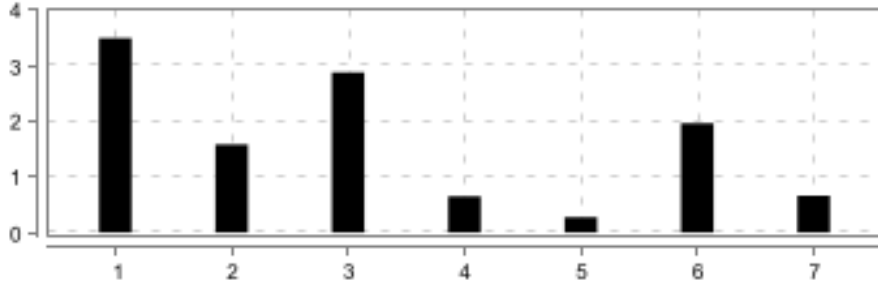

#	Step / Hook Details	Status	Duration
1	Given Navigate to Campus	PASSED	3.512 s
2	When Enter username and password and click button	PASSED	1.558 s
3	Then User should login successfully	PASSED	2.987 s
4	And Navigate to Subject Categories page	PASSED	0.692 s
5	And Enter the Subject Categories will be delete	PASSED	0.746 s
6	And Clicks on search button	PASSED	0.174 s

#	Step / Hook Details	Status	Duration
7	Then There is no data to show message is displayed	PASSED	0.595 s

School Locations Functionality

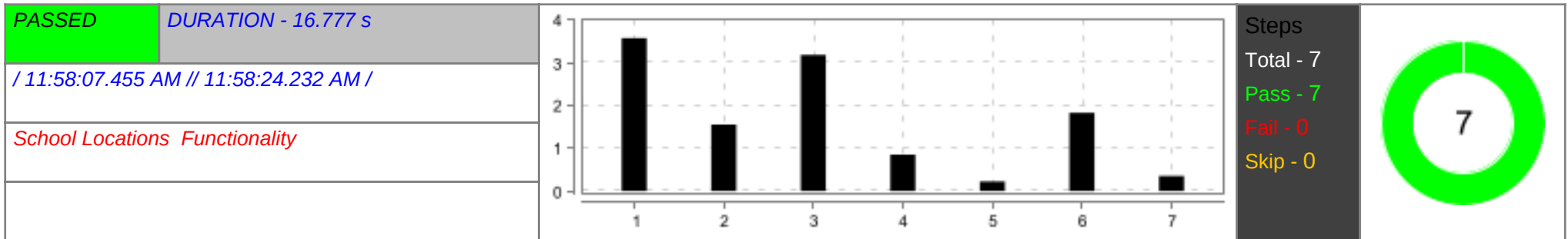
PASSED	DURATION - 1 m 20.925 s	Scenarios Total - 5 Pass - 5 Fail - 0 Skip - 0		Steps Total - 34 Pass - 34 Fail - 0 Skip - 0	
/ 11:57:50.739 AM // 11:59:11.664 AM /					

Create School Location(positive)

PASSED	DURATION - 16.716 s		Steps Total - 7 Pass - 7 Fail - 0 Skip - 0	
/ 11:57:50.739 AM // 11:58:07.455 AM /				
School Locations Functionality				

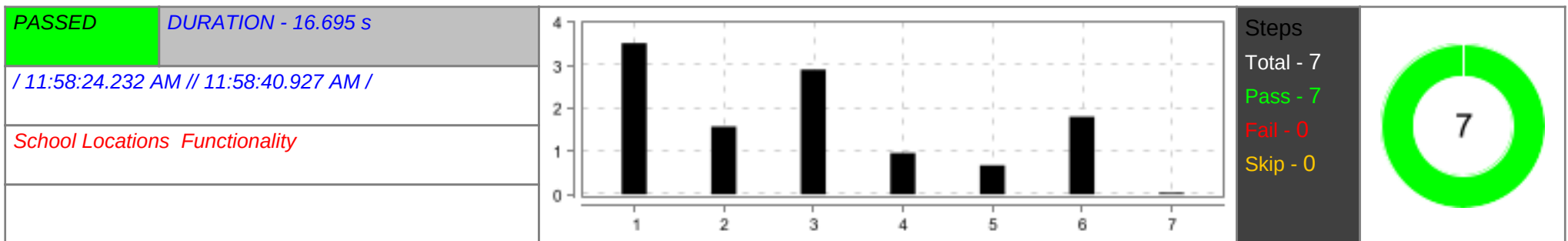
#	Step / Hook Details	Status	Duration
1	Given Navigate to Campus	PASSED	3.496 s
2	When Enter username and password and click button	PASSED	1.586 s
3	Then User should login successfully	PASSED	2.881 s
4	And Navigate to setup page	PASSED	0.649 s
5	When click to school location	PASSED	0.273 s
6	And click to Add button and save button	PASSED	1.966 s
7	Then Success message should be displayed	PASSED	0.664 s

Create School Location(negative)



#	Step / Hook Details	Status	Duration
1	Given Navigate to Campus	PASSED	3.577 s
2	When Enter username and password and click button	PASSED	1.553 s
3	Then User should login successfully	PASSED	3.183 s
4	And Navigate to setup page	PASSED	0.850 s
5	When click to school location	PASSED	0.221 s
6	And click to Add button and save button	PASSED	1.828 s
7	Then Already exist message should be displayed	PASSED	0.353 s

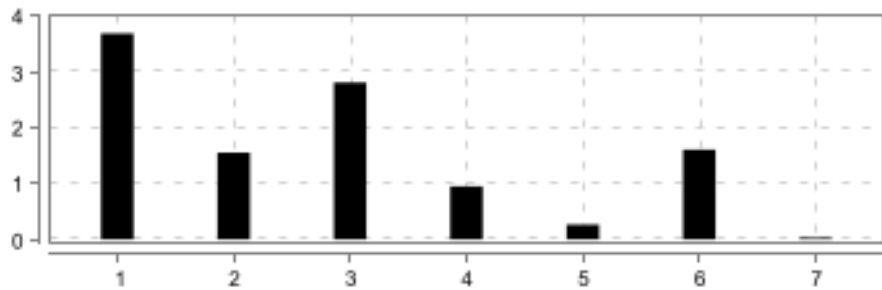

Edit School Location



#	Step / Hook Details	Status	Duration
1	Given Navigate to Campus	PASSED	3.519 s
2	When Enter username and password and click button	PASSED	1.580 s
3	Then User should login successfully	PASSED	2.905 s
4	And Navigate to setup page	PASSED	0.961 s
5	When click to school location	PASSED	0.677 s
6	And click to Edit button and save button	PASSED	1.807 s

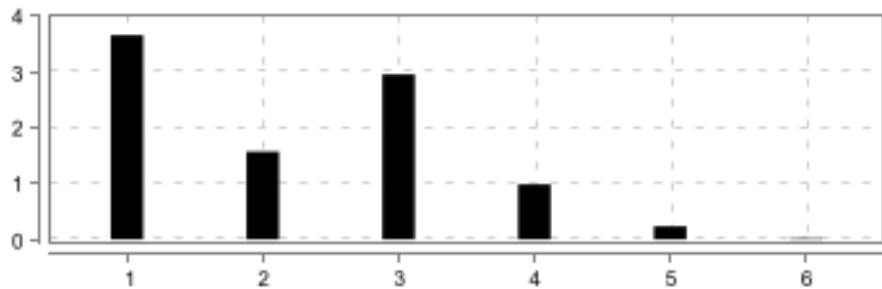

#	Step / Hook Details	Status	Duration
7	Then Success message should be displayed	PASSED	0.033 s

Delete School Location(positive)

PASSED		DURATION - 16.113 s			Steps Total - 7 Pass - 7 Fail - 0 Skip - 0	
/ 11:58:40.927 AM // 11:58:57.040 AM /						
School Locations Functionality						

#	Step / Hook Details	Status	Duration
1	Given Navigate to Campus	PASSED	3.690 s
2	When Enter username and password and click button	PASSED	1.554 s
3	Then User should login successfully	PASSED	2.808 s
4	And Navigate to setup page	PASSED	0.951 s
5	When click to school location	PASSED	0.267 s
6	And click to Delete button	PASSED	1.608 s
7	Then Success message should be displayed	PASSED	0.028 s



Delete School Location(negative)

PASSED		DURATION - 14.624 s			Steps Total - 6 Pass - 6 Fail - 0 Skip - 0	
/ 11:58:57.040 AM // 11:59:11.664 AM /						
School Locations Functionality						

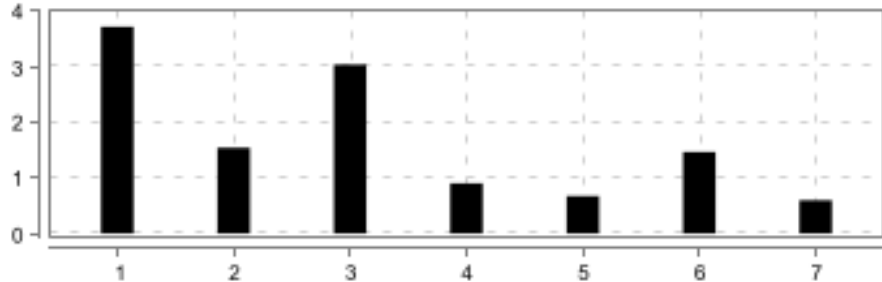

#	Step / Hook Details	Status	Duration
1	Given Navigate to Campus	PASSED	3.660 s
2	When Enter username and password and click button	PASSED	1.570 s

#	Step / Hook Details	Status	Duration
3	Then User should login successfully	PASSED	2.953 s
4	And Navigate to setup page	PASSED	0.984 s
5	When click to school location	PASSED	0.233 s
6	Then Element should not be displayed	PASSED	0.019 s

School Departments Functionality

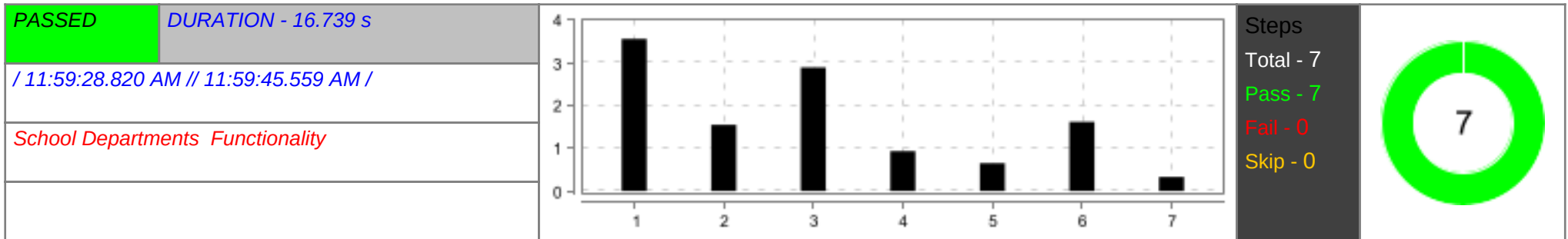
PASSED	DURATION - 1 m 22.169 s	Scenarios		Steps	
/ 11:59:11.664 AM // 12:00:33.833 PM /		Total - 5		Total - 34	
		Pass - 5		Pass - 34	
		Fail - 0		Fail - 0	
		Skip - 0		Skip - 0	

Create Departments (pozitive)

PASSED		DURATION - 17.156 s			Steps Total - 7 Pass - 7 Fail - 0 Skip - 0	
/ 11:59:11.664 AM // 11:59:28.820 AM /						
School Departments Functionality						

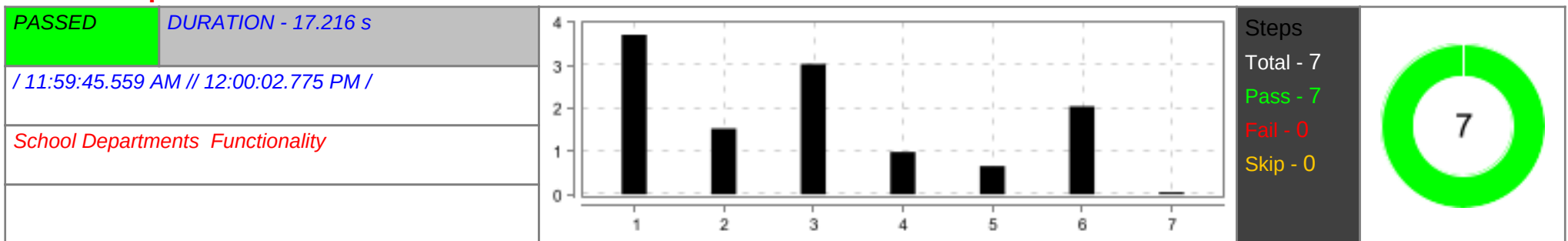
#	Step / Hook Details	Status	Duration
1	Given Navigate to Campus	PASSED	3.718 s
2	When Enter username and password and click button	PASSED	1.545 s
3	Then User should login successfully	PASSED	3.039 s
4	And Navigate to setup page	PASSED	0.905 s
5	When click to departments	PASSED	0.676 s
6	And click Add button and save button	PASSED	1.464 s
7	Then Success message should be displayed	PASSED	0.599 s

Create Departments (negative)



#	Step / Hook Details	Status	Duration
1	Given Navigate to Campus	PASSED	3.561 s
2	When Enter username and password and click button	PASSED	1.546 s
3	Then User should login successfully	PASSED	2.892 s
4	And Navigate to setup page	PASSED	0.931 s
5	When click to departments	PASSED	0.651 s
6	And click Add button and save button	PASSED	1.616 s
7	Then Already exist message should be displayed	PASSED	0.328 s

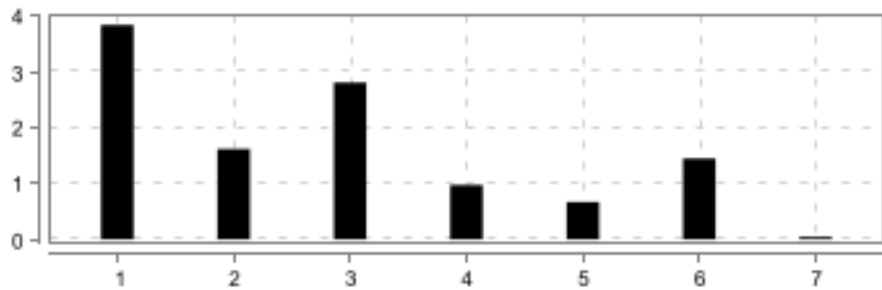

Edit Departments



#	Step / Hook Details	Status	Duration
1	Given Navigate to Campus	PASSED	3.714 s
2	When Enter username and password and click button	PASSED	1.531 s
3	Then User should login successfully	PASSED	3.035 s
4	And Navigate to setup page	PASSED	0.986 s
5	When click to departments	PASSED	0.657 s
6	And click Edit button and save button	PASSED	2.049 s

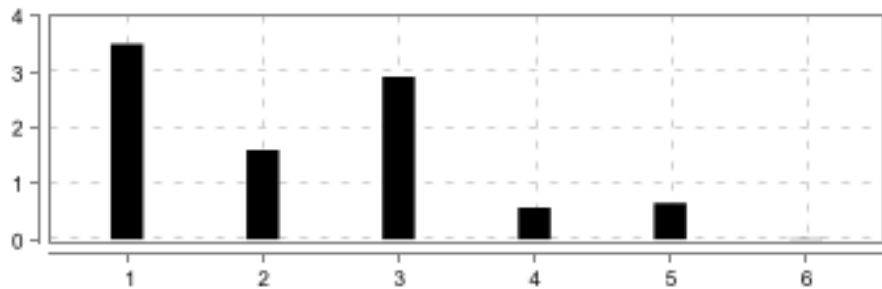

#	Step / Hook Details	Status	Duration
7	Then Success message should be displayed	PASSED	0.047 s

Delete to Departments (positive)

PASSED	DURATION - 16.611 s		<div>Steps</div> <div>Total - 7</div> <div>Pass - 7</div> <div>Fail - 0</div> <div>Skip - 0</div>	
/ 12:00:02.775 PM // 12:00:19.386 PM /				
School Departments Functionality				

#	Step / Hook Details	Status	Duration
1	Given Navigate to Campus	PASSED	3.844 s
2	When Enter username and password and click button	PASSED	1.621 s
3	Then User should login successfully	PASSED	2.808 s
4	And Navigate to setup page	PASSED	0.975 s
5	When click to departments	PASSED	0.670 s
6	And click Delete button	PASSED	1.447 s
7	Then Success message should be displayed	PASSED	0.039 s


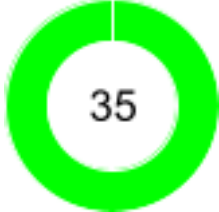
Delete to Departments (negative)

PASSED		DURATION - 14.447 s			Steps Total - 6 Pass - 6 Fail - 0 Skip - 0	
/ 12:00:19.386 PM // 12:00:33.833 PM /						
School Departments Functionality						

#	Step / Hook Details	Status	Duration
1	Given Navigate to Campus	PASSED	3.500 s
2	When Enter username and password and click button	PASSED	1.604 s

#	Step / Hook Details	Status	Duration
3	Then User should login successfully	PASSED	2.915 s
4	And Navigate to setup page	PASSED	0.572 s
5	When click to departments	PASSED	0.652 s
6	Then Element should not displayed	PASSED	0.012 s

Bank Account Setup

PASSED	DURATION - 1 m 48.808 s	Scenarios		Steps	
/ 12:00:33.833 PM // 12:02:22.641 PM /		Total - 5		Total - 35	
		Pass - 5		Pass - 35	
		Fail - 0		Fail - 0	
		Skip - 0		Skip - 0	

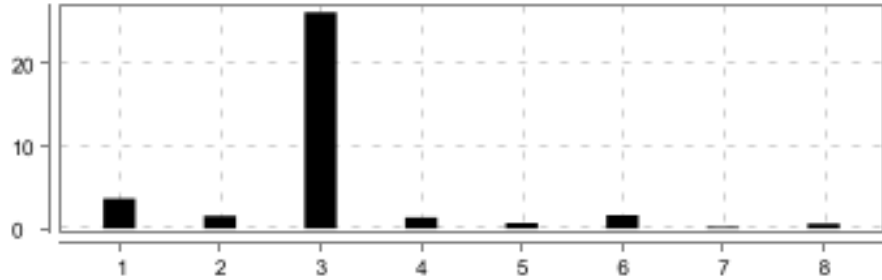

Add Bank Account (Positive)

PASSED		DURATION - 17.951 s		<div>Steps</div> <div>Total - 8</div> <div>Pass - 8</div> <div>Fail - 0</div> <div>Skip - 0</div> <div><div>8</div></div>
/ 12:00:33.833 PM // 12:00:51.784 PM /				
Bank Account Setup				

1	2	3	4	5	6	7	8
3.5	1.5	3.0	1.3	0.7	1.7	0.2	0.6

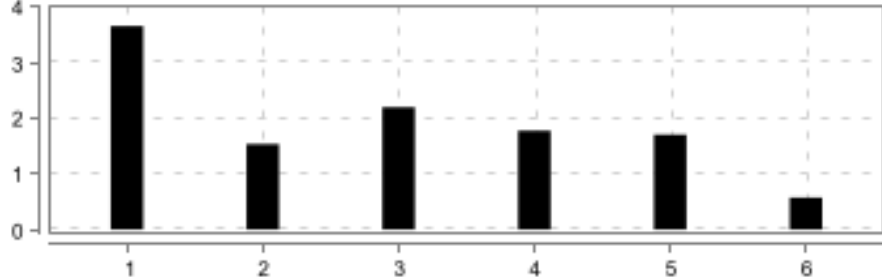

#	Step / Hook Details	Status	Duration
1	Given Navigate to Campus	PASSED	3.575 s
2	When Enter username and password and click button	PASSED	1.560 s
3	Then User should login successfully	PASSED	3.065 s
4	When Click Setup button Parameters Button and Bank Accounts Button	PASSED	1.311 s
5	And Click Bank Accounts Add Button	PASSED	0.733 s
6	And Fill the Bank Accounts Blanks	PASSED	1.668 s
7	And Click Bank Accounts save button	PASSED	0.243 s
8	Then Verify that Element is Visible	PASSED	0.594 s

Add Bank Account (Negative)

<div>PASSED</div> <div>DURATION - 41.092 s</div>		<div></div>	<div>Steps</div> <div>Total - 8</div> <div>Pass - 8</div> <div>Fail - 0</div> <div>Skip - 0</div>	<div></div>
/ 12:00:51.784 PM // 12:01:32.876 PM /				
Bank Account Setup				

#	Step / Hook Details	Status	Duration
1	Given Navigate to Campus	PASSED	3.634 s
2	When Enter username and password and click button	PASSED	1.559 s
3	Then User should login successfully	PASSED	26.242 s
4	When Click Setup button Parameters Button and Bank Accounts Button	PASSED	1.350 s
5	And Click Bank Accounts Add Button	PASSED	0.683 s
6	And Fill the Add Blanks with same Data	PASSED	1.621 s
7	And Click Bank Accounts save button	PASSED	0.214 s
8	Then Verify Bank Accounts error	PASSED	0.595 s

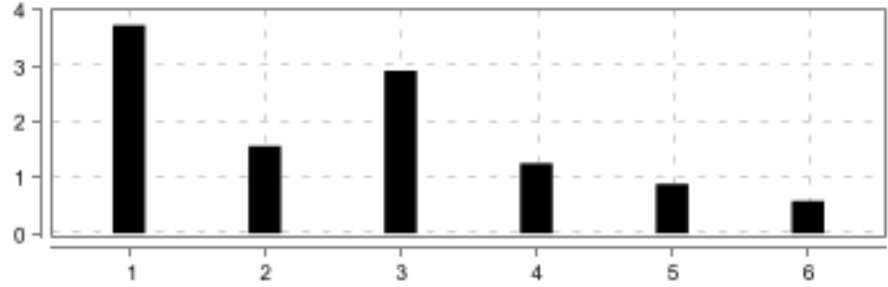

Delete Bank Account (Positive)

<div>PASSED</div>	<div>DURATION - 16.707 s</div>	<div></div>	<div>Steps</div> <div>Total - 6</div> <div>Pass - 6</div> <div>Fail - 0</div> <div>Skip - 0</div>	<div></div>
<div>/ 12:01:32.876 PM // 12:01:49.583 PM /</div>				
<div>Bank Account Setup</div>				

#	Step / Hook Details	Status	Duration
1	Given Navigate to Campus	PASSED	3.659 s
2	When Enter username and password and click button	PASSED	1.538 s
3	Then User should login successfully	PASSED	2.200 s
4	When Click Setup button Parameters Button and Bank Accounts Button	PASSED	1.775 s
5	And Click Bank Accounts DeleteButton	PASSED	1.708 s

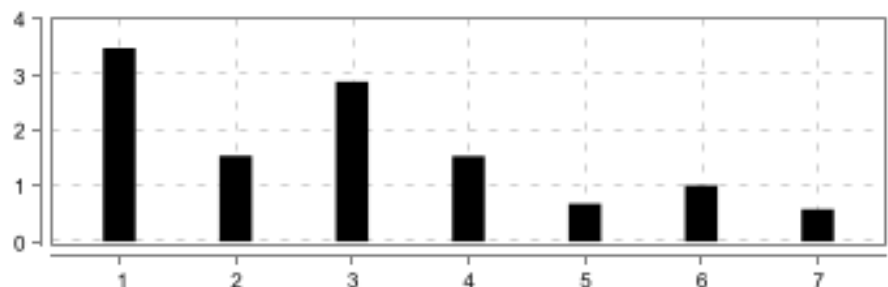

#	Step / Hook Details	Status	Duration
6	Then Verify Bank Accounts delete text	PASSED	0.574 s

Delete Bank Account (Negative)

PASSED	DURATION - 16.141 s		Steps Total - 6 Pass - 6 Fail - 0 Skip - 0	
/ 12:01:49.583 PM // 12:02:05.724 PM /				
Bank Account Setup				

#	Step / Hook Details	Status	Duration
1	Given Navigate to Campus	PASSED	3.732 s
2	When Enter username and password and click button	PASSED	1.568 s
3	Then User should login successfully	PASSED	2.913 s
4	When Click Setup button Parameters Button and Bank Accounts Button	PASSED	1.258 s
5	And Re-enter a deleted Bank Accounts data and try to delete it	PASSED	0.883 s
6	Then Verify that the delete key is not visible	PASSED	0.578 s


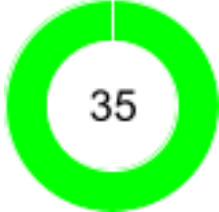
Edit Bank Account

PASSED	DURATION - 16.901 s		Steps Total - 7 Pass - 7 Fail - 0 Skip - 0	
/ 12:02:05.740 PM // 12:02:22.641 PM /				
Bank Account Setup				

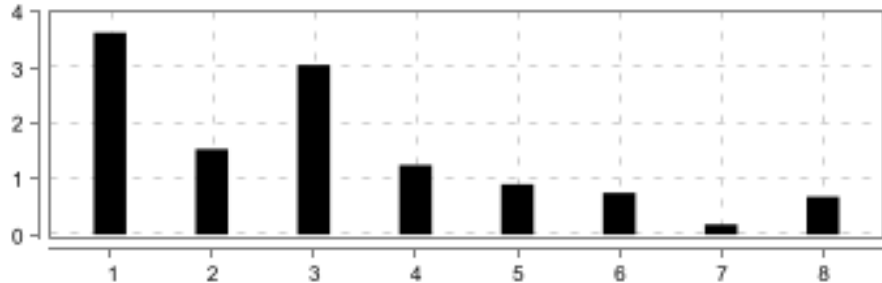

#	Step / Hook Details	Status	Duration
1	Given Navigate to Campus	PASSED	3.477 s
2	When Enter username and password and click button	PASSED	1.545 s
3	Then User should login successfully	PASSED	2.872 s

#	Step / Hook Details	Status	Duration
4	When Click Setup button Parameters Button and Bank Accounts Button	PASSED	1.538 s
5	And Click Bank Accounts Edit Button	PASSED	0.682 s
6	And Fill the Edit Blanks and save	PASSED	1.007 s
7	Then Verify that Edit Element is Visible	PASSED	0.581 s

Grade Levels Setup

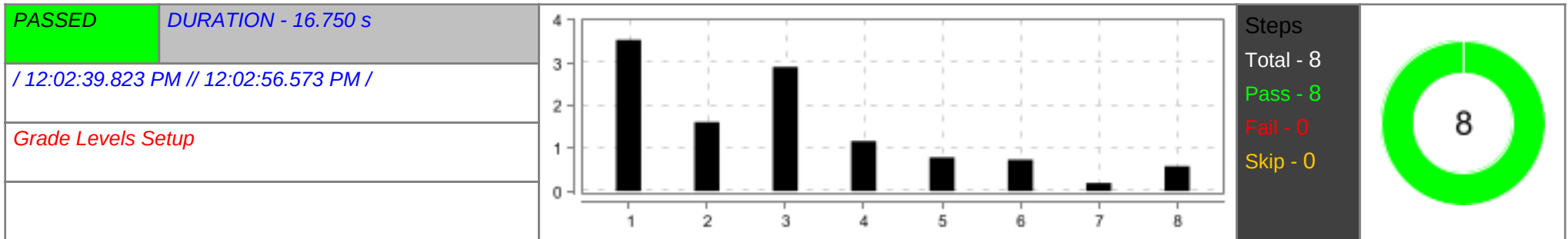
PASSED	DURATION - 1 m 21.958 s	Scenarios		Steps	
/ 12:02:22.641 PM // 12:03:44.599 PM /		Total - 5		Total - 35	
		Pass - 5		Pass - 35	
		Fail - 0		Fail - 0	
		Skip - 0		Skip - 0	

Add Grade Levels (Positive)

PASSED	DURATION - 17.182 s		Steps	
/ 12:02:22.641 PM // 12:02:39.823 PM /			Total - 8	
Grade Levels Setup			Pass - 8	
			Fail - 0	
			Skip - 0	

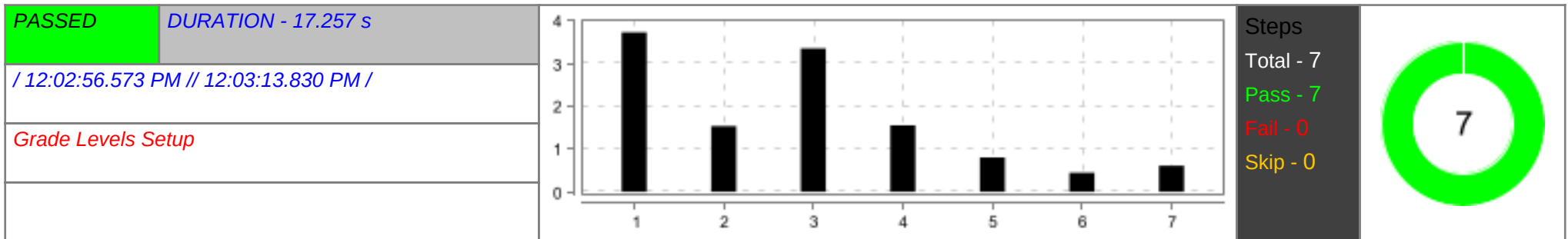
#	Step / Hook Details	Status	Duration
1	Given Navigate to Campus	PASSED	3.628 s
2	When Enter username and password and click button	PASSED	1.537 s
3	Then User should login successfully	PASSED	3.047 s
4	When Click Setup button Parameters Button and Grade Levels Button	PASSED	1.250 s
5	And Click Grade Levels Add Button	PASSED	0.904 s
6	And Fill Grade Levels the Blanks	PASSED	0.749 s
7	And Click Grade Levels save button	PASSED	0.183 s
8	Then Verify that Grade Levels Element is Visible	PASSED	0.680 s

Add Grade Levels (Negative)



#	Step / Hook Details	Status	Duration
1	Given Navigate to Campus	PASSED	3.539 s
2	When Enter username and password and click button	PASSED	1.614 s
3	Then User should login successfully	PASSED	2.903 s
4	When Click Setup button Parameters Button and Grade Levels Button	PASSED	1.166 s
5	And Click Grade Levels Add Button	PASSED	0.787 s
6	And Fill Grade Levels the Blanks with same data	PASSED	0.731 s
7	And Click Grade Levels save button	PASSED	0.189 s
8	Then Verify that Grade Levels error text	PASSED	0.581 s

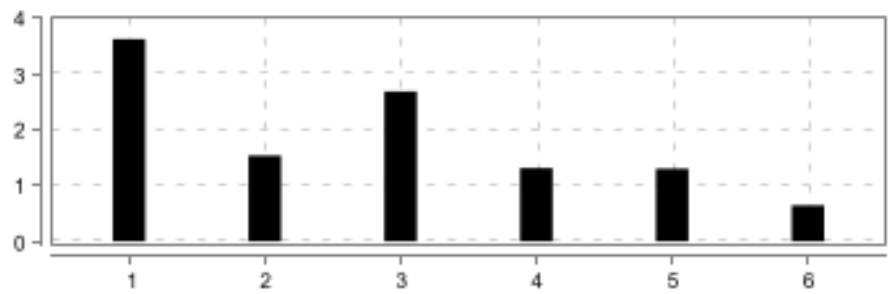

Edit Grade Levels



#	Step / Hook Details	Status	Duration
1	Given Navigate to Campus	PASSED	3.728 s
2	When Enter username and password and click button	PASSED	1.534 s
3	Then User should login successfully	PASSED	3.352 s
4	When Click Setup button Parameters Button and Grade Levels Button	PASSED	1.552 s
5	And Click Edit Button Grade Levels	PASSED	0.806 s

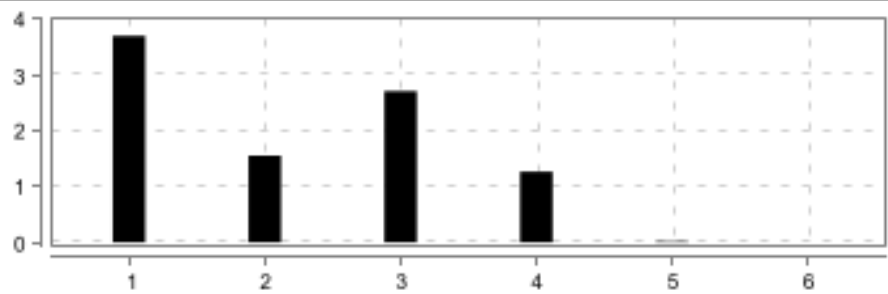
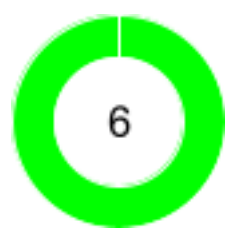
#	Step / Hook Details	Status	Duration
6	And Fill the Blanks and save	PASSED	0.445 s
7	And Verify that Editable Element is Visible	PASSED	0.610 s

Delete Grade Levels(Positive)

PASSED		DURATION - 16.329 s			Steps Total - 6 Pass - 6 Fail - 0 Skip - 0	
/ 12:03:13.830 PM // 12:03:30.159 PM /						
Grade Levels Setup						

#	Step / Hook Details	Status	Duration
1	Given Navigate to Campus	PASSED	3.624 s
2	When Enter username and password and click button	PASSED	1.537 s
3	Then User should login successfully	PASSED	2.688 s
4	When Click Setup button Parameters Button and Grade Levels Button	PASSED	1.316 s
5	And Click Grade Levels first Delete Button	PASSED	1.300 s
6	And Verify Grade Levels Delete	PASSED	0.647 s

Delete Grade Levels (Negative)

PASSED		DURATION - 14.440 s			Steps Total - 6 Pass - 6 Fail - 0 Skip - 0	
/ 12:03:30.159 PM // 12:03:44.599 PM /						
Grade Levels Setup						

#	Step / Hook Details	Status	Duration
1	Given Navigate to Campus	PASSED	3.703 s
2	When Enter username and password and click button	PASSED	1.554 s

#	Step / Hook Details	Status	Duration
3	Then User should login successfully	PASSED	2.707 s
4	When Click Setup button Parameters Button and Grade Levels Button	PASSED	1.267 s
5	And Re-enter a deleted data and try to delete First Delete Element	PASSED	0.015 s
6	Then Verify that the first delete key is not visible	PASSED	0.000 s

Discount Functionality

PASSED	DURATION - 3 m 7.935 s	Scenarios			
/ 12:03:44.599 PM // 12:06:52.534 PM /		Total - 10		Total - 75	
		Pass - 10		Pass - 75	
		Fail - 0		Fail - 0	
		Skip - 0		Skip - 0	

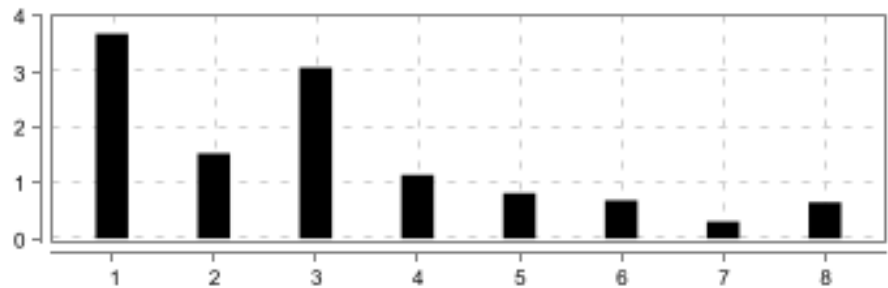

Discounts Add Feature (Positive Test)

PASSED	DURATION - 17.781 s				
/ 12:03:44.599 PM // 12:04:02.380 PM /					
Discount Functionality					

#	Step / Hook Details	Status	Duration
1	Given Navigate to Campus	PASSED	3.965 s
2	When Enter username and password and click button	PASSED	1.547 s
3	Then User should login successfully	PASSED	3.056 s
4	And Click on the element in LeftNav	PASSED	1.500 s
	<div> <div>setup</div> <div>parameters</div> <div>discounts</div> </div>		
5	Then Click on the element in Dialog	PASSED	0.778 s
	<div> <div>addButton</div> </div>		

#	Step / Hook Details	Status	Duration
6	When User sending the keys in Dialog Content	PASSED	0.699 s
	description		
	discountsIntegrationCode		
	priorityCode		
7	And Click on the element in Dialog	PASSED	0.325 s
	toggleBar		
	saveButton		
8	Then Click on the element in Dialog	PASSED	0.687 s
	successMessage		

Discounts Add Feature (Negative Test)

PASSED		DURATION - 17.098 s			Steps Total - 8 Pass - 8 Fail - 0 Skip - 0	
/ 12:04:02.380 PM // 12:04:19.478 PM /						
Discount Functionality						

#	Step / Hook Details	Status	Duration
1	Given Navigate to Campus	PASSED	3.684 s
2	When Enter username and password and click button	PASSED	1.528 s
3	Then User should login successfully	PASSED	3.076 s
4	And Click on the element in LeftNav	PASSED	1.143 s
	setup		
	parameters		
	discounts		
5	Then Click on the element in Dialog	PASSED	0.816 s
	addButton		
6	When User sending the keys in Dialog Content	PASSED	0.684 s
	description		
	discountsIntegrationCode		

#	Step / Hook Details	Status	Duration
	priorityCode 14		
7	And Click on the element in Dialog	PASSED	0.308 s
	toggleBar		
	saveButton		
8	Then Click on the element in Dialog	PASSED	0.654 s
	alreadyExist		

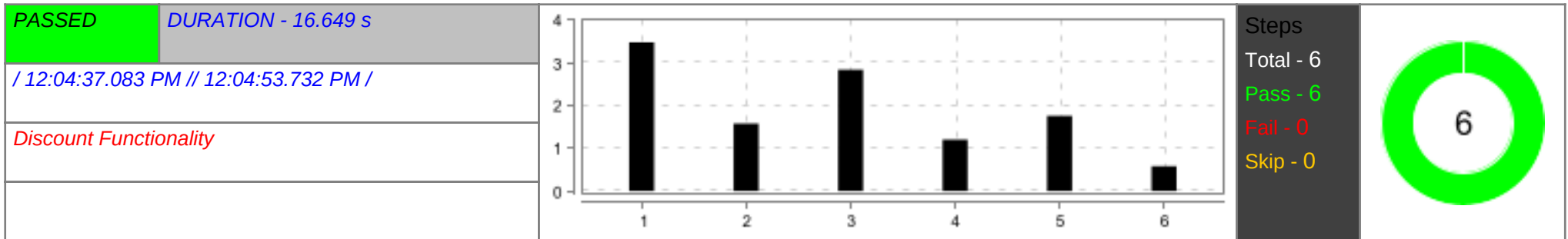
Discounts Edit Feature

PASSED		DURATION - 17.605 s		<div><div>Steps</div><div>Total - 7</div><div>Pass - 7</div><div>Fail - 0</div><div>Skip - 0</div></div> <div><div></div><div>7</div></div>
/ 12:04:19.478 PM // 12:04:37.083 PM /				
Discount Functionality				

1	2	3	4	5	6	7
3	1	2	1	0	2	0

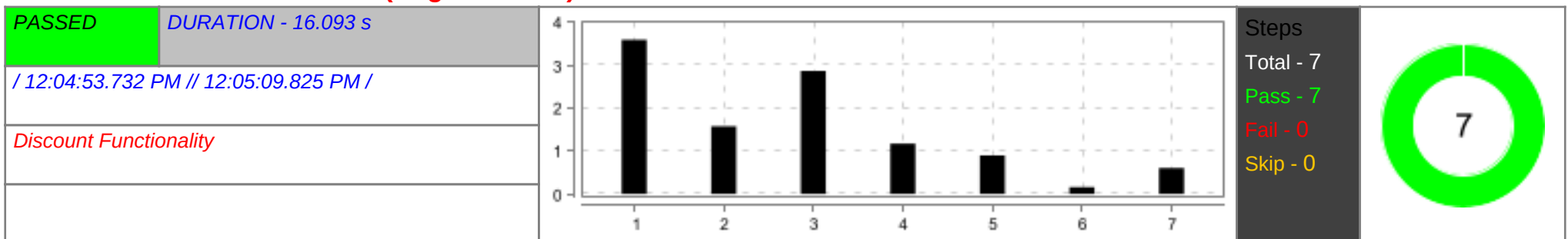
#	Step / Hook Details	Status	Duration
1	Given Navigate to Campus	PASSED	3.437 s
2	When Enter username and password and click button	PASSED	1.571 s
3	Then User should login successfully	PASSED	2.763 s
4	And Click on the element in LeftNav	PASSED	1.150 s
	setup		
	parameters		
	discounts		
5	When User sending the keys in Dialog Content	PASSED	0.903 s
	descriptionSearch Cam12		
	discountsIntegrationCodeSearch 13		
6	And User editing Discount Data	PASSED	1.995 s
7	Then Success message should be displayed	PASSED	0.585 s

Discounts Delete Feature (Positive Test)



#	Step / Hook Details	Status	Duration
1	Given Navigate to Campus	PASSED	3.475 s
2	When Enter username and password and click button	PASSED	1.575 s
3	Then User should login successfully	PASSED	2.839 s
4	And Click on the element in LeftNav	PASSED	1.200 s
	<div> <div>setup</div> <div>parameters</div> <div>discounts</div> </div>		
5	Then User delete input from Dialog Content	PASSED	1.760 s
	<div>Cam99</div>		
6	Then Success message should be displayed	PASSED	0.578 s

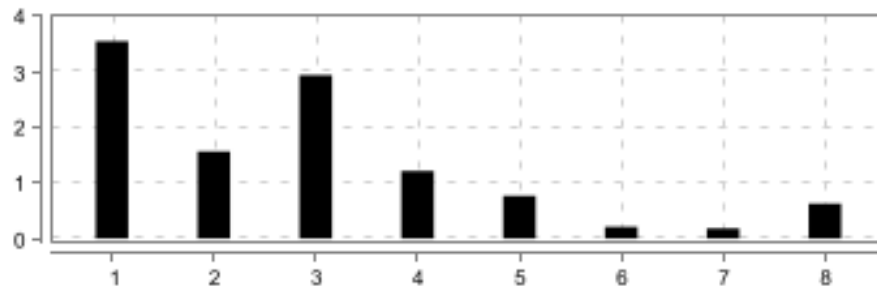

Discounts Delete Feature (Negative Test)



#	Step / Hook Details	Status	Duration
1	Given Navigate to Campus	PASSED	3.594 s
2	When Enter username and password and click button	PASSED	1.580 s
3	Then User should login successfully	PASSED	2.870 s

#	Step / Hook Details	Status	Duration
4	And Click on the element in LeftNav <div> <div>setup</div> <div>parameters</div> <div>discounts</div> </div>	PASSED	1.176 s
5	When User sending the keys in Dialog Content <div> <div>descriptionSearch</div>Cam99 <div>discountsIntegrationCodeSearch</div>44 </div>	PASSED	0.895 s
6	And Click on the element in Dialog <div> <div>searchButton</div> </div>	PASSED	0.159 s
7	Then There is no data to display message is displayed	PASSED	0.607 s

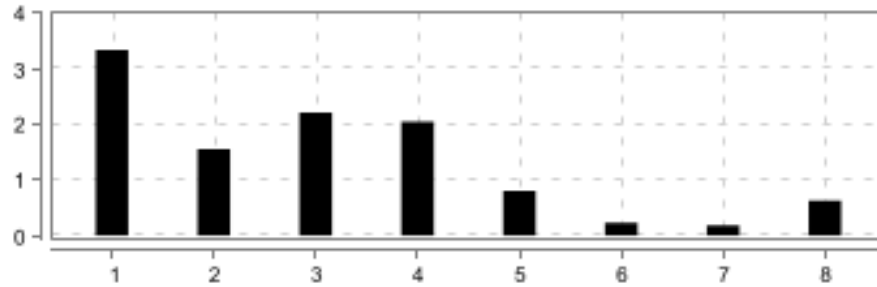

Nationalities Add Feature (Positive Test)

PASSED	DURATION - 16.248 s		<div>Steps</div> <div>Total - 8</div> <div>Pass - 8</div> <div>Fail - 0</div> <div>Skip - 0</div>	
/ 12:05:09.825 PM // 12:05:26.073 PM /				
Discount Functionality				

#	Step / Hook Details	Status	Duration
1	Given Navigate to Campus	PASSED	3.546 s
2	When Enter username and password and click button	PASSED	1.566 s
3	Then User should login successfully	PASSED	2.936 s
4	And Click on the element in LeftNav <div> <div>setup</div> <div>parameters</div> <div>nationalities</div> </div>	PASSED	1.214 s
5	Then Click on the element in Dialog <div> <div>addButton</div> </div>	PASSED	0.771 s
6	When User sending the keys in Dialog Content	PASSED	0.209 s

#	Step / Hook Details	Status	Duration
	nameInput Ivorian		
7	And Click on the element in Dialog	PASSED	0.181 s
	saveButton		
8	Then Click on the element in Dialog	PASSED	0.630 s
	successMessage		

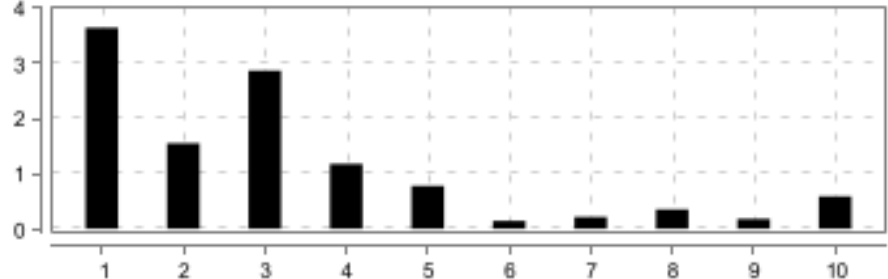
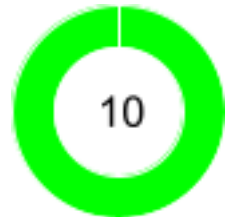
Nationalities Add Feature (Negative Test)

PASSED	DURATION - 16.205 s		Steps Total - 8 Pass - 8 Fail - 0 Skip - 0	
/ 12:05:26.073 PM // 12:05:42.278 PM /				
Discount Functionality				

#	Step / Hook Details	Status	Duration
1	Given Navigate to Campus	PASSED	3.340 s
2	When Enter username and password and click button	PASSED	1.555 s
3	Then User should login successfully	PASSED	2.210 s
4	And Click on the element in LeftNav	PASSED	2.049 s
	setup		
	parameters		
	nationalities		
5	Then Click on the element in Dialog	PASSED	0.801 s
	addButton		
6	When User sending the keys in Dialog Content	PASSED	0.228 s
	nameInput Ivorian		
7	And Click on the element in Dialog	PASSED	0.184 s
	saveButton		
8	Then Click on the element in Dialog	PASSED	0.628 s

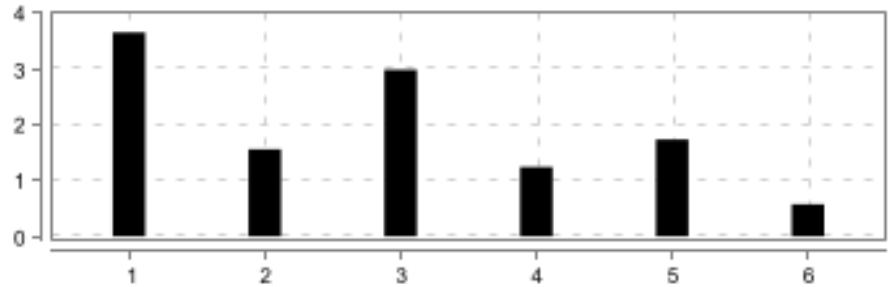

#	Step / Hook Details	Status	Duration
	alreadyExist		

Nationalities Edit Feature

<div>PASSED</div>	<div>DURATION - 16.707 s</div>	<div></div>	<div>Steps</div> <div>Total - 10</div> <div>Pass - 10</div> <div>Fail - 0</div> <div>Skip - 0</div>	<div></div>
<div>/ 12:05:42.278 PM // 12:05:58.985 PM /</div>				
<div>Discount Functionality</div>				

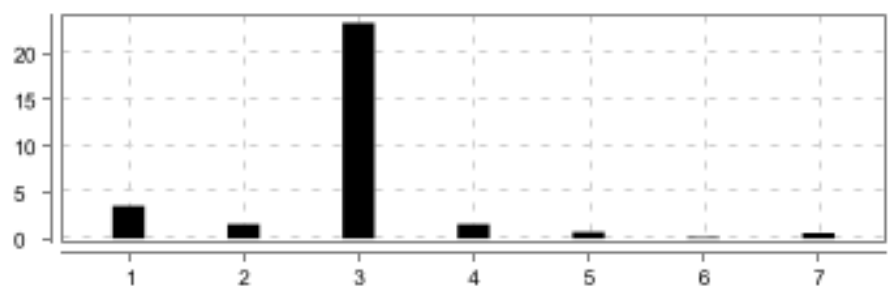

#	Step / Hook Details	Status	Duration
1	Given Navigate to Campus	PASSED	3.646 s
2	When Enter username and password and click button	PASSED	1.551 s
3	Then User should login successfully	PASSED	2.866 s
4	And Click on the element in LeftNav	PASSED	1.178 s
	<div>setup</div> <div>parameters</div> <div>nationalities</div>		
5	Then User sending the keys in Dialog Content	PASSED	0.778 s
	searchInput Ivorian		
6	And Click on the element in Dialog	PASSED	0.142 s
	searchButton		
7	Then Click on the element in Dialog	PASSED	0.213 s
	editButton		
8	Then User sending the keys in Dialog Content	PASSED	0.348 s
	nameInput Danish		
9	Then Click on the element in Dialog	PASSED	0.176 s
	saveButton		
10	Then Success message should be displayed	PASSED	0.586 s

Nationalities Delete Feature (Positive Test)

<div>PASSED</div>	<div>DURATION - 16.979 s</div>		<div>Steps</div> <div>Total - 6</div> <div>Pass - 6</div> <div>Fail - 0</div> <div>Skip - 0</div>	
/ 12:05:58.985 PM // 12:06:15.964 PM /				
Discount Functionality				

#	Step / Hook Details	Status	Duration
1	Given Navigate to Campus	PASSED	3.651 s
2	When Enter username and password and click button	PASSED	1.562 s
3	Then User should login successfully	PASSED	2.985 s
4	And Click on the element in LeftNav	PASSED	1.243 s
	setup		
	parameters		
	nationalities		
5	Then User delete item from Dialog Content	PASSED	1.738 s
	Danish		
6	Then Success message should be displayed	PASSED	0.577 s



Nationalities Delete Feature (Negative Test)

<div>PASSED</div>	<div>DURATION - 36.570 s</div>	<div></div>	<div>Steps</div> <div>Total - 7</div> <div>Pass - 7</div> <div>Fail - 0</div> <div>Skip - 0</div>	<div></div>
<div>/ 12:06:15.964 PM // 12:06:52.534 PM /</div>				
<div>Discount Functionality</div>				


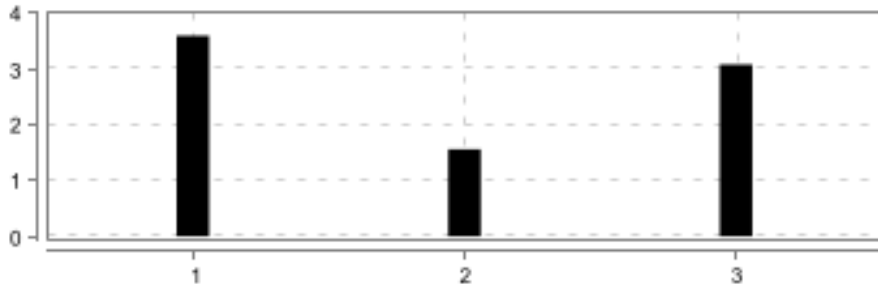
#	Step / Hook Details	Status	Duration
1	Given Navigate to Campus	PASSED	3.529 s
2	When Enter username and password and click button	PASSED	1.565 s

#	Step / Hook Details	Status	Duration
3	Then User should login successfully	PASSED	23.260 s
4	And Click on the element in LeftNav	PASSED	1.556 s
	<div>setup</div> <div>parameters</div> <div>nationalities</div>		
5	Then User sending the keys in Dialog Content	PASSED	0.721 s
	searchInput Danish		
6	And Click on the element in Dialog	PASSED	0.158 s
	searchButton		
7	Then There is no data to display message is displayed	PASSED	0.583 s

Login Functionality

PASSED	DURATION - 13.450 s	Scenarios		Steps	
/ 12:06:52.534 PM // 12:07:05.984 PM /		Total - 1		Total - 3	
		Pass - 1	1	Pass - 3	3
		Fail - 0		Fail - 0	
		Skip - 0		Skip - 0	

Login Functionality

PASSED	DURATION - 13.450 s		Steps	
/ 12:06:52.534 PM // 12:07:05.984 PM /			Total - 3	
Login Functionality			Pass - 3	3
			Fail - 0	
			Skip - 0	

#	Step / Hook Details	Status	Duration
1	Given Navigate to Campus	PASSED	3.596 s
2	When Enter username and password and click button	PASSED	1.562 s
3	Then User should login successfully	PASSED	3.080 s