

Attrition Dash Board (Based On HR Data)

Select all

Human Resources

Research & Development

Sales

Count of Employee

1470

Attrition

237

Attrition Rate

16.1%

Average Age

37

Average Salary

6.5K

Average Serving Y's

7

Gender Wise Contribution

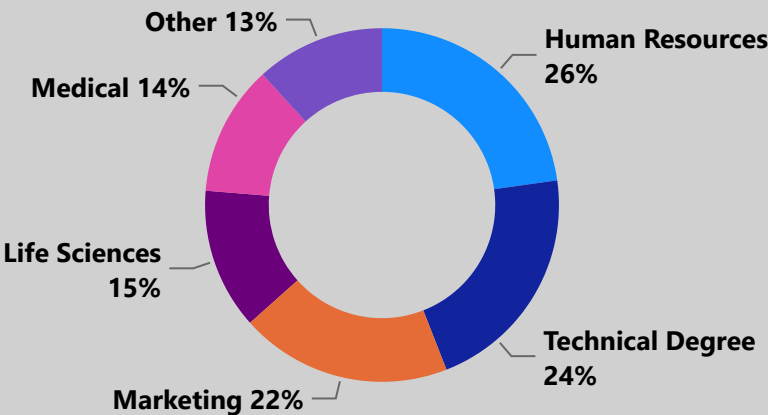
Male

17%

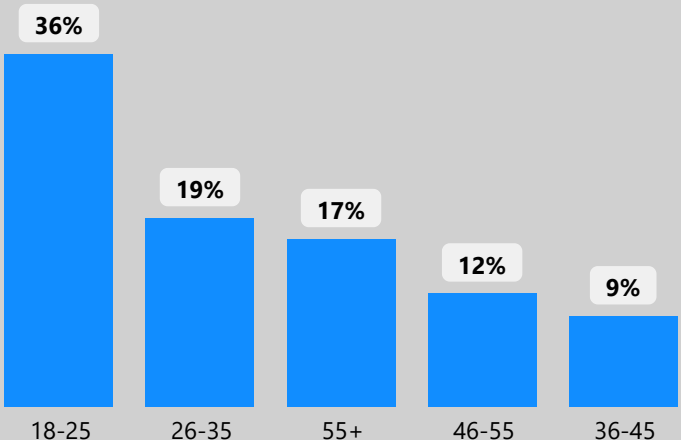
Female

15%

Attrition by Education



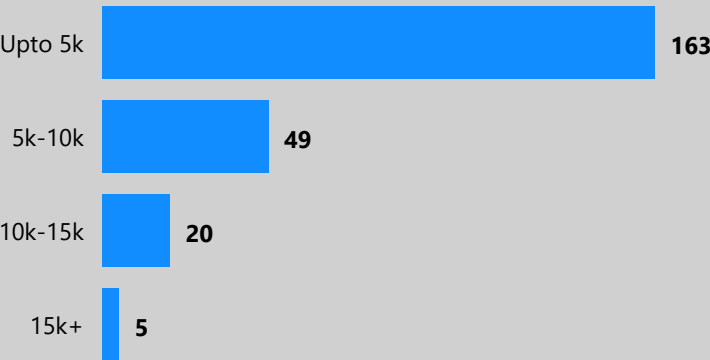
Attrition by Age Group



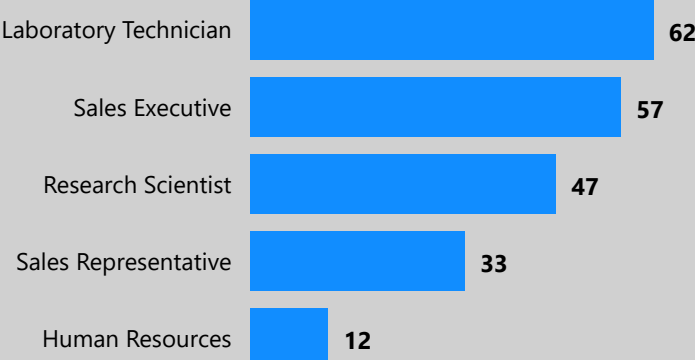
Dept Rating by Sign off Employee's

JobRole	1	2	3	4	Total
Healthcare Representative	2	2	1	4	9
Human Resources	5	2	3	2	12
Laboratory Technician	20	8	21	13	62
Manager	1	2	1	1	5
Manufacturing Director	2	2	4	2	10
Research Director	0	1	1	0	2
Research Scientist	13	10	15	9	47
Sales Executive	16	9	18	14	57
Sales Representative	7	10	9	7	33
Total	66	46	73	52	237

Attrition by Salary



Attrition by Job Role



Attrition by Serving Years

