


Bars

Bites


Other

All




Total Sales Revenue

\$34M




Total Shipment

6K




Total Cost

\$14M




Total Boxes

2M



Profit

\$21M



60.29%

0.00%100.00%

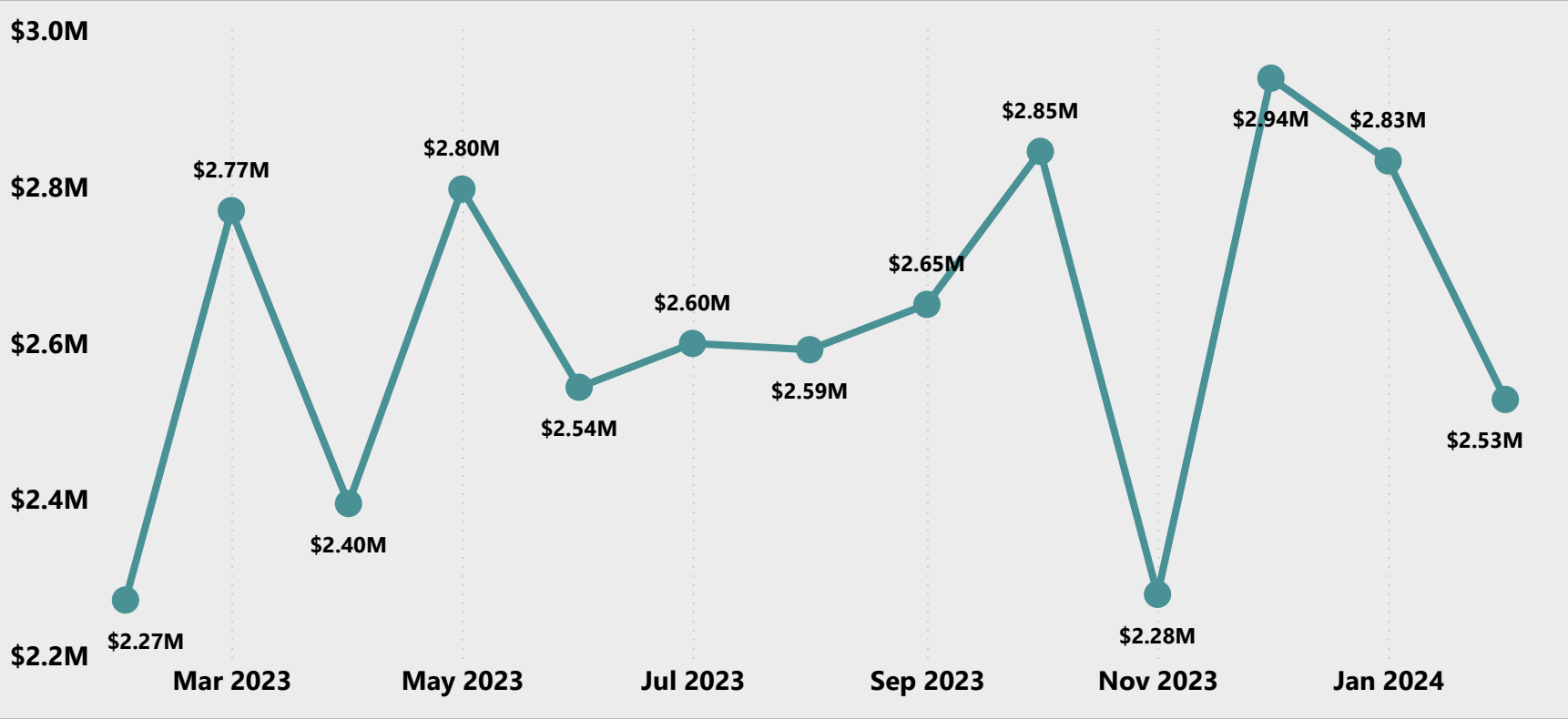
Revenue

Boxes

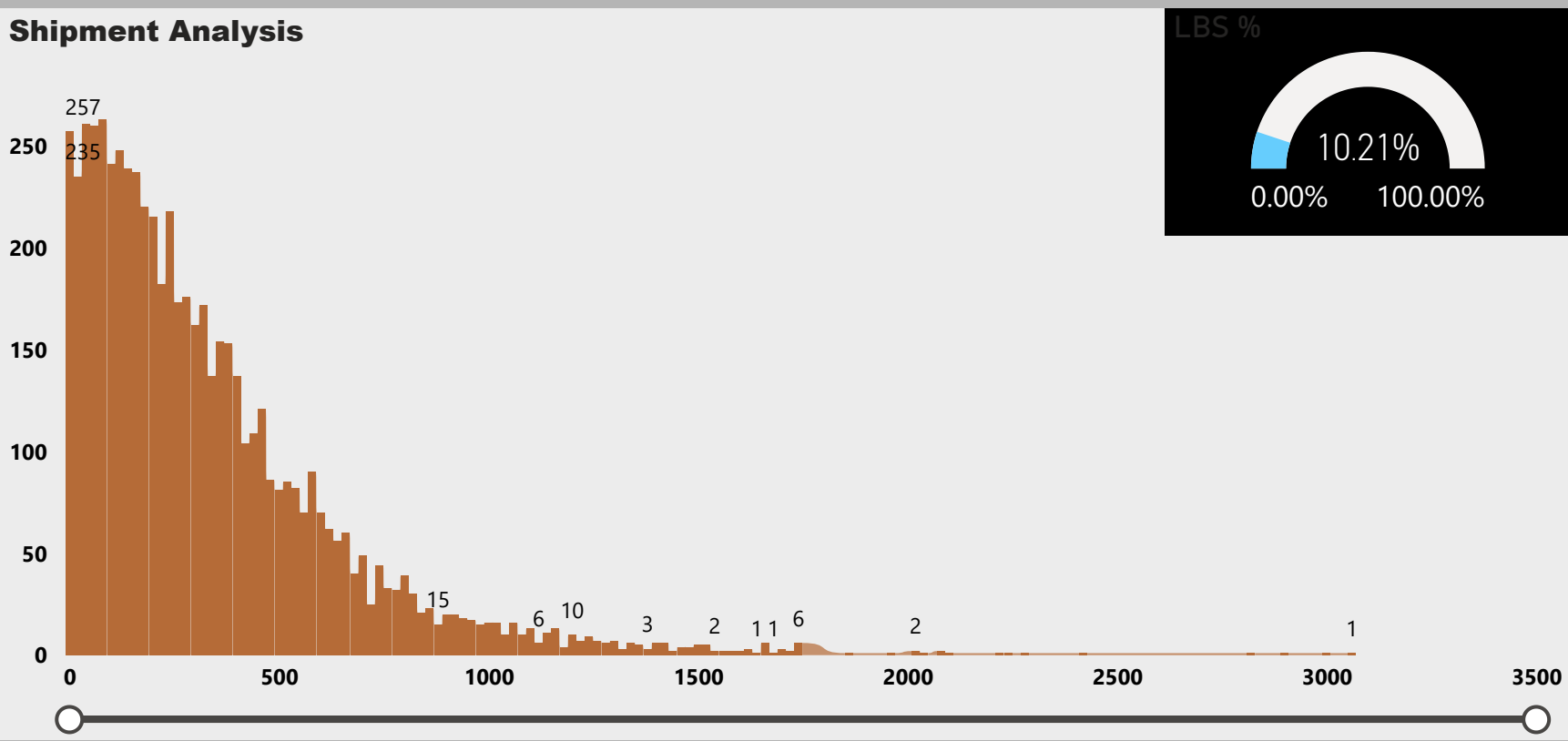
Shipment

Cost

Profit








































Shipment Analysis



LBS %

10.21%

0.00%100.00%

Sales person	Sales Revenue	Profit	Profit %	LBS %	Indicator
 Kelci Walkden	\$1,518K	\$988K	65.12%	10.53%	
 Rafaelita Blaksland	\$1,503K	\$959K	63.81%	8.24%	
 Husein Augar	\$1,473K	\$927K	62.92%	13.28%	
 Dotty Strutley	\$1,424K	\$893K	62.68%	12.08%	
 Oby Sorrel	\$1,400K	\$803K	57.39%	9.20%	
 Camilla Castle	\$1,398K	\$854K	61.06%	11.89%	
 Jehu Rudeforth	\$1,388K	\$853K	61.46%	7.26%	
 Curtice Advani	\$1,387K	\$836K	60.26%	8.98%	
 Gunar Cockshoot	\$1,382K	\$860K	62.23%	10.74%	
 Kaine Padly	\$1,380K	\$845K	61.21%	10.93%	
 Van Tuxwell	\$1,377K	\$890K	64.65%	8.87%	
 Jan Morforth	\$1,372K	\$789K	57.46%	10.76%	
 Gigi Bohling	\$1,365K	\$858K	62.88%	9.88%	
 Beverie Moffet	\$1,346K	\$723K	53.70%	10.08%	
 Wilone O'Kielt	\$1,341K	\$800K	59.67%	13.64%	
 Dennison Crosswaite	\$1,337K	\$783K	58.52%	10.36%	
 Barr Faughny	\$1,334K	\$792K	59.37%	10.04%	
 Roddy Speechley	\$1,330K	\$807K	60.67%	8.64%	
 Marney O'Breen	\$1,325K	\$884K	66.71%	13.48%	