



CAR SALES DASHBOARD | OVERVIEW

Body Style

All

Dealer\_Name

All

Transmission

All

Engine

All



Total YTD Sales \$70.8M 23.59%

**\$371.2M** MTD Total Sales : \$54.28M

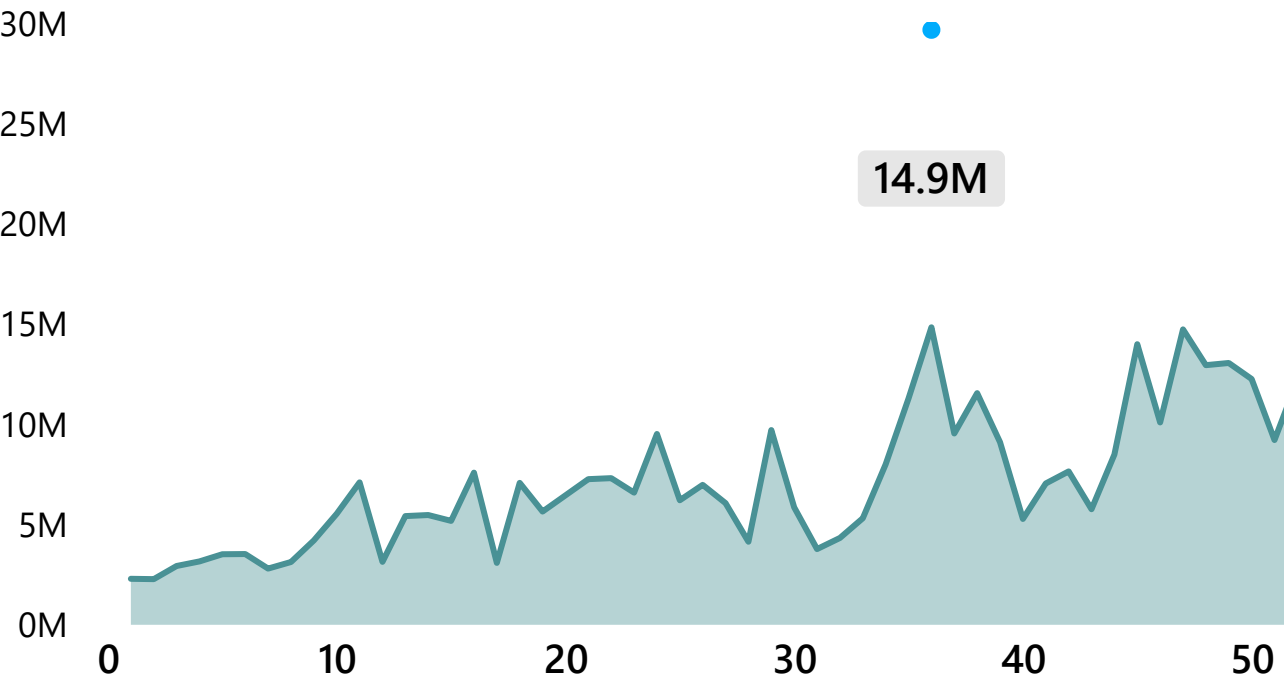
YTD Avg Price (\$0.22K) -0.79%

**\$27.99K** MTD Avg Price : \$28.26K

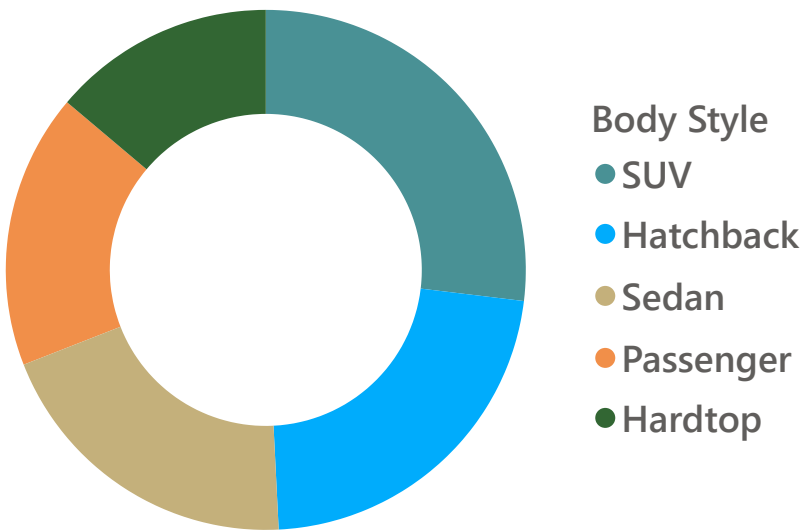
YTD Car Sold 2.62K 24.57%

**13.3K** MTD Car Sold : \$1.92K

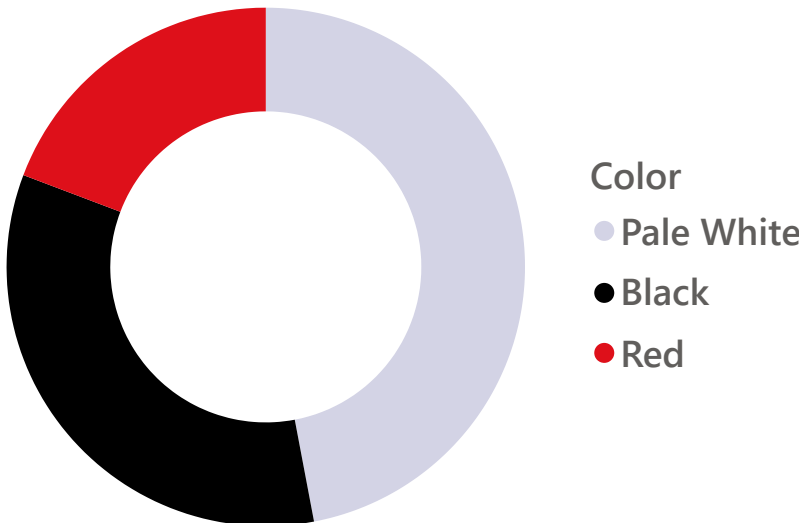
YTD Sales Weekly Trand



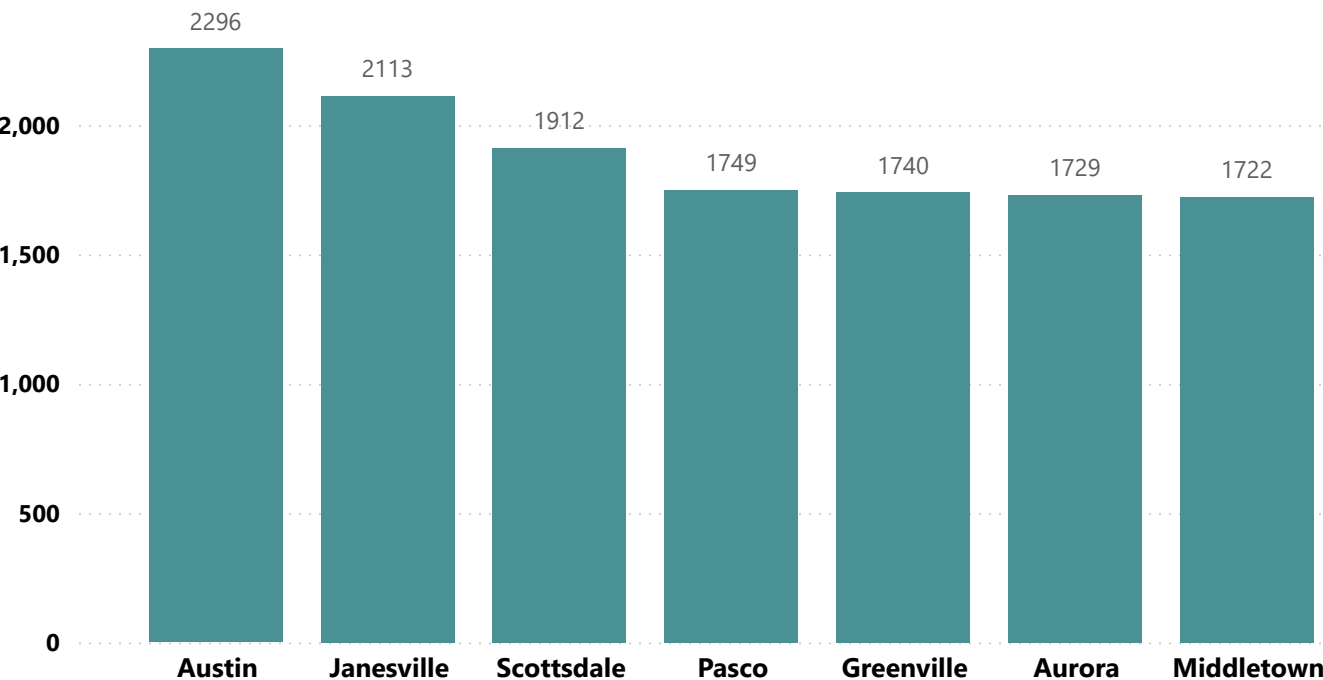
Total YTD Sales by Body Style



Total YTD Sales by Color



YTD Car Sold by Dealer\_Region



Company Wise Sales Trend

Company	Total YTD Sales	YTD Car Sold	YTD Avg Price	%GT Total YTD Sales
Cadillac	\$15.33M	363	\$42.24K	4.13%
Saab	\$4.15M	111	\$37.41K	1.12%
Lexus	\$15.15M	445	\$34.05K	4.08%
Buick	\$7.82M	243	\$32.18K	2.11%
Lincoln	\$8.63M	269	\$32.08K	2.33%
Oldsmobile	\$19.63M	622	\$31.56K	5.29%
Infiniti	\$3.73M	122	\$30.54K	1.00%
Saturn	\$9.91M	326	\$30.40K	2.67%
Pontiac	\$13.24M	448	\$29.54K	3.57%
Toyota	\$17.50M	593	\$29.52K	4.72%